



Upcoming Events at CDL Save the date!



Quebec

Take advantage of our **PROMOTIONS!**

Come see our **NEW PRODUCTS!** Do not miss this event!

Festive atmosphere guaranteed!

IN CANADA Bellechasse,

OPEN HOUSE

Friday May 17 and Saturday May 18, 2024


EVEN

IN VERMONT St. Albans

OPEN HOUSE

Friday April 26 and Saturday April 27, 2024





Dear customers,

The entire CDL team is proud to present its 2024 products catalog, where you will find our latest innovations in terms of equipment and technologies, without forgetting our distinctive products that have made CDL renowned.

Particularly for this edition, the transfer towards renewable energies, energy savings, automation and remote management, as well as the diversification of maple production leave their mark throughout the pages and products; since they are the major trends in our industry for the coming years. We must take advantage of the chance we have to produce new natural sweetening agents (syrup, high brix concentrate and maple nectar), which have the potential to be fully aligned with sustainable development.

CDL has a full range of equipment and new technologies ready to support you in this shift that is profitable for all maple syrup businesses, small or large. Collectively, we benefit from our industry produce less pollution while we continue to improve the efficiency, productivity of our maple groves and the quality of the maple syrup produced.

The coming years will force us to be sensitive to the recycling of plastic materials used in our industry. We also have the challenge to reduce installation costs. Certainly, CDL is already taking action to meet these objectives as quickly as possible.

In closing, we would like to reiterate our customer promise. CDL wishes to remain a leader in the maple syrup industry and offer to our customers a range of innovative products and comprehensive services, with a focus on quality and compliance with delivery times, and at the right price. At CDL, our commitment is to offer you the best customer experience in the region all year round, and especially when you need it most: during sugaring season.

The CDL team wishes you a productive 2024 sugaring season that will exceed your expectations. The industry needs it.

Enjoy the reading!

CDL's Co-owners from left to right.

Marc-André Chabot, Vice president or R&D

Vallier Chabot, General manager of CDL

Martin Chabot,

General manager of CDL USA and head of international business development – CDL Sap Division

TABLE OF CONTENTS

4	FOREST
23	TOOLS, SS AND PVC HARDWARE
42	CDL INTELLIGENCE
51	PUMPING STATION AND TANKS
68	SUGARBUSH
112	PROCESSING, PACKAGING AND MARKETING
127	STORE CONTACTS AND SALES TEAM

Signature spouts

MINIMUM RESTRICTION

The 45° angle facilitates sap flow and prevents residues or unwanted bacterias from accumulating.

PERFECT SEAL

Resin conforms to the shape of the tap hole and adheres to the bark.

SPOUT LENGTH SUITS ALL BARK THICKNESSES.

Thin wall maximizes sap flow while minimizing tree damage.

THE PERFECT CHOICE FOR YOUR SUGARBUSH

Signature spouts



	Clear	Blue	Smoke
1/4"	66045044	66045344	66045144
5/16 "	66045064	66045063	66045069

Signature spouts with barbs



We recommend the use of the 1/4" drill bit for tapping with 1/4" Signature spouts and the 5/16" drill bit for tapping with 5/16" Signature spouts.



SMART^{2.0} Spouts

17/64" SPOUTS





- > 15° ANGLE
- > 1ST MAXFLOW BARB FOR ABSOLUTE LEAKPROOF
- > THE 15° ANGLE
 ENSURES
 CLEARANCE
 BETWEEN THE DROP
 AND THE TREE,
 WHILE FACILITATING
 HAMMERING
- > THICKER WALL TO REDUCE DISTORSION

We recommend the use of the 17/64" drill bit for tapping.

ANTIBACTERIAL SPOUT

5/16" spout Zap-Bac Antibacterial 66090094

Contains silver nanoparticles, approved by FDA. On request only. Also available in 3/16" on request only.





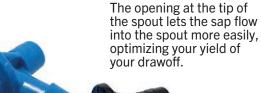


MAXFLOW SPOUTS 2024

MAXFlow+



LONG LASTING 5/16" SPOUTS





The 15° angle gives a good clearance between the drop and the tree









MAXFLOW SPOUTS WITH BARBS



17/64"



66090515



66090514

ACER



66090513





ACCORDING TO A STUDY FROM THE ACER CENTER

When comparing sap yield, the white Maxflow spout gave a SAP VOLUME 7% HIGHER than the black Maxflow spout.

CONCLUSION OF THE STUDY

In the studied sugarbush, white spouts gave a higher volume of sap compared to the black spouts.

This increase, recorded in the last part of the season, would be related to the color of the spout and its thermal absorption properties.





BETTER GRIP ON TUBING!



The line of **5/16" Maxflow fittings** was specifically designed and developed for maple producers wanting to operate over 25 in-hg (high vacuum). These fittings enable a perfect seal with a vacuum level beyond 25 in-hg and offers the following advantages:

- > No parting lines on the first barb.
- > Precision moulding.
- > Eliminates micro-leaks caused by molding lines.
- > Better grip on the tubing.

T MAXFLOW



Compatible with all 5/16" spouts and caps 66030517 and 66030519



For use with 66030515 and 660630514



5/16" multi-function T

660300096

5/16" health T 660300099



Compatible with all Maxflow, Maxflow + spouts and universal reducers 66030518



5/16" T with sanitizing cap 66302099





Compatible with all Signature, Smart 2.0



5/16" Maxflow with multi stage pin 66304099

T 5/16" universal cap 66306099

MAXFLOW END OF LINE TEES



5/16" end of line health T 66306357



5/16" end of line T with pin 66305099



5/16" multifunction end T

66306358



IDEAL TO SANITIZE WITH ISOPROPYL ALCOHOL

5/16" end of line T with sanitizing cap 66304357



5/16" multi stage Maxflow end line T 66305357



T 5/16" end of line universal cap 66307357

| MAXFLOW FITTINGS 2024

MAXFlow

MAXFLOW END OF LINE ADAPTORS



End of line adaptor Universal cap



66268099

66266099

66267099

66014099

MAXFlow



5/16" end of line adaptor

MAXFlow

66265099



End of line adaptor with cap

MAXFlow



Maxflow multifonctional end of line adaptor

MAXFlow

THE SOLUTION TO PREVENT MICRO-LEAKS

5/16" MAXFLOW CONNECTORS



5/16" flat hook connector

MAXFlow

66303099

5/16" CONNECTORS



Quick connector

6601209902



Connector with loops

6601109902

END OF LINE ADAPTORS



5/16" black Y

5/16" sliding adaptor ETMAT316C



5/16" sliding hook ETMAT316CH



66279099 5/16" end of line hook

DIVERS



5/16" Rubber plug

6603509905



Health spout pin

66012099



End-line ring

ERA1400



Double forks 1/2"

66031099

Double forks 3/4" Double forks 1"

66033099

66032099

66074099



SAP LADDER FITTINGS

66180



INS X INS X INS

3/4"

66075099

1" x 1" x 3/4" 66066099

1-1/4" x 1-1/4" x 1" 66034098



5/16" 3-way star

66183

cdlinc.ca | cdlusa.com



Please contact your CDL store or CDL online store for more information and prices.

REDUCERS AND ADAPTORS

VOLUME PRICING. OTHER COLORS AVAILABLE. ON ORDER ONLY, MINIMUM QUANTITIES REQUIRED CALL US!



7/16" to 1/4" thin wall clear reducer

66090714M





3/4" 66096096 1" 66097096

1-1/4" 66098096

Maxseal 66091C single gasket

Hole diameter: 31/64". Screw kit #66099099 not included.



7/16" to 5/16" thin wall clear reducer

66090054M

We recommend the use of a $5/16^{\circ}$ drill bit for tapping.



5/16" black spout adaptor

We recommend the use of a 19/64" drill bit for tapping.

66090099A





3/4" 66096099 1" 66097099

Hole diameter: 5/16". Screw kit not included.



5/16" natural spout adaptor

We recommend the use of a 19/64" drill bit for tapping.

We recommend the use of a 5/16" drill bit for tapping.

66090099N

MULTI-FITTINGS / PLUG

IDEAL TO REPAIR HOLES IN MAINLINES OR PLUG HOLES WHEN YOU CHANGE THE LOCATION OF A MULTI-FITTING.



5/16" clear adaptor with thin wall

thin watt 66090

66090099M



3/4" 66094034

1" 66094091

Screw kit not included.



Screw kit 66099099



5/16" to 1/4" thin wall clear reducer

66090014M

-

5/16" Zap Bac antibacterial adaptor



66090094A

MULTI-FITTINGS / SWIVEL HEAD



1-1/2"

66064099

Hole diameter: 5/16"





10 | FITTINGS FOR TUBING 2024



SANITIZING CAPS - PERFECT FOR SPOUT SANITATION



Clear cap tip insertion

66030515



1/4" Clear cap tip insertion

66030514



Light green 5/16" end cap insert

This cap fits on 5/16" health Ts and allows you to hang 5/16" Signature or 5/16" or 17/64" Maxflow spouts to sanitize with isopropyl alcohol.

66030517



Clear sanitizing universal cap

CDL200





Clear blue 1/4" end cap insert

This cap fits on 5/16" health Ts and allows you to plug 1/4" Signature, Smart 2.0 or 17/64" Maxflow spouts.

66030519



Fits all health "T", "T" caps or end of line adapters offered by CDL and even those from the competition!

The Universal Reducer MaxFlow Cap allows the insertion of our 5/16" or 1/4" Signature spout. It can also fit any of the spouts from the CDL product line, whether it is 5/16", 1/4" or 17/64".

This product was designed with a malleable material to have very good retention and be tight under high vacuum.

It gives the opportunity to customers using permanent spouts to make the transition to the Signature spout without changing the entire drop.

SCAN TO SEE THE VIDEO bit.ly/cdlvideos



66030518

THIS CAP FITS ON 5/16" HEALTH Ts





1/4" REDUCER FOR 5/16" T CAP

TRANSFORMS YOUR HEALTH T AND MAKES IT COMPATIBLE WITH ALL TYPES OF SPOUTS.

Inserts onto a T cap (short) or an end of line adapter cap.

Designed with a malleable material to have very good retention and be waterproof at high vacuum. Allows customers who have short T caps to insert a 1/4" Signature, 17/64" Smart 2.0 or 17/64" Maxflow spout without changing the entire drop.

66030512

663051

BUCKET SPOUTS



5/16" bucket spout | Blue 660552



7/16" white bucket spout 66055000A1



7/16" bucket spout 66055S Stainless steel



7/16" Spout without hook 660557 Aluminum



5/16" Spout without hook 660555 Aluminum

BUCKETS



2-gallon grey plastic bucket 663054



663052 2-gallon green plastic bucket

3-gallon green plastic bucket

2-gallon blue plastic bucket 663050

3-gallon blue plastic bucket 663053

COVERS AND ACCESSORIES



Galvanized cover for 2-gallon 66660 bucket



Green plastic cover for 663058 2-gallon bucket



Blue plastic cover for 2-gallon 663059 bucket



Green plastic cover 663057 for 3-gallon bucket



Blue plastic cover for 3-gallon 663055 bucket



Wire for galvanized cover LIDWIR (25/Pkg)



Galvanized bag holder 69BUCKET0102

663032 Blue sap bag

TAPPING STARTER KIT - 15 TAPS



Includes:

1 short tapping bit 5/16" 15 bucket spouts 5/16" 15 plastic buckets (2 gallon) 15 galvanized bucket covers 1 CDL aluminum tapping hammer 1 aluminum spout remover (15")

6600800



2024

3/16" SEMI-RIGID


CDL GRAVITY TUBING

Ideal for sugarbushes without electricity and maple producers who do not want to use a mechanical system for vacuum.

SCAN TO SEE THE VIDEO

bit.ly/cdlvideos









lateral knife

3/16" FITTINGS



3/16" clear spout

Signature

66045316

We recommend the use of a 5/16" drill bit for tapping



3/16" white spout with barbs

66090316

MAXFlow

We recommend the use of a 19/64" drill bit for tapping



3/16" end of line hook

66279357



3/16" PLIERS

Mini 3/16" installation pliers with adjustable automatic pressure and cutter

3/16" compact insertion tool with 4WR vise-grip and

6623156

6623157



3/16" flat hook connector

66303357



Mini 3/16" installation pliers with adjustment screw

66515



5/16"-3/16" flat hook connector

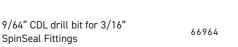
66303356

3/16" SPINSEAL FITTINGS



3/16" BLUE SpinSeal Fitting 66091041

3/16" BLACK SpinSeal Fitting 66091049





3/16"- 3/16"- 5/16" health T drop line

66030355



3/16" health T

66030357

MAXSEAL MULTI-FITTINGS / **FIXED HEAD**



Maxseal single gasket

66091C

3/16" health T end of line

66030358



Screw Kit

66099099

Screw kit not included



5-16"- 5/16"- 3/16" health T drop line

66030356

SpinSeal*

CDL EXCLUSIVE

THE ONLY CONNECTOR THAT PROVIDES A PERFECT SEAL FOR THE ENTIRE LIFE OF THE MAINLINE



CDL





(1)

COMPLETED IN LESS THAN 2 MINUTES

Using the SpinSeal welder, fittings installation on your mainlines has never been faster.

2

AN ECO-FRIENDLY PRODUCT

The SpinSeal fitting makes mainline recycling easy.

3

100% SEALED

CDL's SpinSeal fusion process provides a 100% welded mainline system.

See pages 18-19 for SPINSEAL™ mainline

THE SPINSEAL TECHNOLOGY 2024

CDL EXCLUSIVE

Save from \$1.80 to \$3.45 (CAD) per lateral line compared to all other systems in the industry.

THE SPINSEAL TECHNOLOGY

THE CDL WAY TO SAVE TIME AND MONEY.

Based on an average of 250 fusions per day, your SpinSeal™ System will pay for itself in just two weeks.



MADE FOR:

- > Repair hole(s), caused by animals on CDL HD, Spinseal, Fusion or Rapitube tubing;
- > Plug old 5/16" multi-fitting holes and allow conversion to Spinseal system on CDL HD, Spinseal, Fusion or Rapitube Pipe;
- Plug Spinseal holes that are not used anymore.



A 5/16 BLUE Spinseal Filling	66091061
B 5/16" BLACK SpinSeal Fitting	66091069
	66091065
5/16" GREY SpinSeal Plug	66091059

A SURE VALUE!

SpinSeal welder Includes: 1 battery, 1 charger and carrying case.

730100



SpinSeal tool 1" mainline insert. Can be used with a compact fitting tool. Facilitates the installation of the 5/16" tubing on your spinseal fitting.

730115



5/16" SpinSeal drilling template with drill bit

730101



7/32" CDL drill bit for 5/16" SpinSeal Fittings

66732

Warning: SpinSeal technology was developed for use on pipe manufactured and distributed by CDL.

The use of these technology on pipes manufactured and distributed by other companies can be very risky and won't be covered by the warranty.



16 | 5/16" TUBING 2024

BEST PRICE/QUALITY RATIO IN THE INDUSTRY!

FLEX

> FLEX

- > Flexible at all temperatures
- > Resists falling trees
- > The best translucency
- > Excellent elastic memory
- > Maximum leakproofness

VISION

> FLEX / SEMI-RIGID

- > Ideal for straight and long laterals
- > Good translucency
- > Good elastic memory
- > Keep its properties over the years





	RIGIDITY	CODE	WARRANTY
5/16" CDL Flex	Flex	451610001	10 year
5/16" CDL Flex	Flex	451615001*	15 year
5/16" CDL Vision	Flex / Semi-rigid	451610021	10 year
5/16" CDL 50	Semi-rigid	451610031*	10 year
5/16" CDL MAX	Semi-rigid / Rigid	451605011	

	RIGIDITY	CODE	WARRANTY
5/16" CDL Flex	Flex	451610007*	10 year
5/16" CDL Flex	Flex	451615007	15 year
5/16" CDL Vision	Flex / Semi-rigid	451610027*	10 year
5/16" CDL Vision	Flex / Semi-rigid	451615027*	15 year
		_ #	



^{*} Special order only.

^{*} Special order only.

2024 5/16" TUBING | **17**

PRECUT DROPS

国际工作的工作,

- > SEMI-RIGID / RIGID
- > Less curvature and better hold in low density sugarbushes
- > Ideal for installations where the distance between maple trees is very large
- > The least expensive of the 5/16 CDL tubing line
- > Interesting quality vs price ratio


- > SEMI-RIGID
- A good compromise of flexibility and rigidity between the VISION and the MAX

- > 10 year warranty
- > Completely clear for an optimal visibility.
- > Unique plastic recipe with UV stabilizers
- > Packaged in bundles of 100 units.

36" 6600100036

40" 6600100040

Other colours and lengths available upon request.





	RIGIDITY	CODE	WARRANTY
5/16" CDL Flex	Flex	451610005	10 year
5/16" CDL Flex	Flex	451615005	15 year
5/16" CDL Vision	Flex / Semi-rigid	451610025	10 year
5/16" CDL MAX	Flex / Semi-rigid	451605015	

	RIGIDITY	CODE	WARRANTY
5/16" CDL Flex	Flex	451610006*	10 year
5/16" CDL Flex	Flex	451615006	15 year
* Special order only.			TOCK IN THE USA



SpinSeal HD (HIGH DENSITY) > 100 PSI > 100 PSI > Thicker and more flexible > Superior quality high density resin > Remains flexible even in cold weather > More rigid than the low density | Light tubing

Products manufactured by ******CDL



Choose CDL's quality!











BLACK

* Special order only.

BLUE

GREEN

		SpınSeal	HD	SpınSeal	HD	SpınSeal	HD	SpınSeal	HD
	500'	403410069S	403410069	-	-	403410061S	403410061	-	403410065*
3/"	1 000'	-	403410269*	-	-	-	403410261	-	403410265*
	2 500' spool	403410169S*	403410169*	-	-	403410161S*	403410161*	-	403410165*
	500'	410010069S	410010069	-	-	410010061S	410010061	410010065S	410010065
1"	1 000'	410010269S	410010269	-	-	410010261S	410010261	410010265S	410010265
	2 000' spool	410010769S	410010769	410010732S*	-	410010761S	410010761	410010765S	410010765
	500'	411410069S	411410069	-	-	411410061S	411410061	-	411410065
1½"	1 000'		411410269*	-	-	-	411410261*	-	411410265*
	1 000' spool	411410169S	-	-	-	411410161S	-	-	-
1 1/"	500'	411210069S	411210069	-	-	411210061S	411210061	-	411210065
1½"	900' spool	411210169S	-	-	-	411210161S	-	-	-

* Special order only.

Our commitment

When producing CDL tubing and mainline, we do supervised quality checks to guarantee you the best product on the market.





TUBING FOR SIDE TYING

500' Black 401210049



CDL PRE-LASHED MAINLINE

Factory pre-lashed with superior stainless steel wire. Save time with a 1-step installation! **Aluminum alloy** main wire

Stainless steel support wire

> **SCAN TO SEE** THE VIDEO





Products manufactured by **CDL**




Choose CDL's quality!











BLACK

GREY * Special order only.

BLUE

GREEN

		SpınSeal	HD	SpinSeal	HD	SpinSeal	HD	SpinSeal	HD
3/,"	2 500' spool (PRE-LASHED)	403410169SL*	403410169L*	-	-	403410161SL*	403410161L*	-	403410165L*
1"	2 000' spool (PRE-LASHED)	410010769SL	410010769L	410010732SL*	-	410010761SL	410010761L	410010765SL	410010765L
1%"	1 000' spool (PRE-LASHED)	411410169SL		-	-	411410161SL	-	-	-
1½"	900' spool (PRE-LASHED)	411210169SL		-	-	411210161SL	-	-	-

* Special order only.

ADVANTAGES OF THE PRE-LASHED AND SPINSEAL COMBO

- The Professional's choice
- Potential savings of \$0.75 (CAD) per tap, in labor and material
- Best value for the money of any mainline systems in the industry
- Resistant and very reliable system over time
- The most durable system that requires the least maintenance over time
- Try it and adopt it!





MAINLINES 2024 20

VERSAPROFILES



AERIAL/IN-GROUND HDPE TUBING

FUSION mainline is suitable for all installation methods.

- PVC Insertion fittings / Clamps
- Stainless steel Insertion fittings / Clamps
- Electrofusion fittings
- End to end fusion

145 PSI

THE REFERENCE FOR YEARS IN THE MAPLE INDUSTRY IN TERMS OF UNDERGROUND PIPE BURIAL

	LENGTH	BLACK	BLUE	GREEN
1"	500'	670020990500	670022720500	-
1"	1 500' spool	670020991500	670022721500	-
1-1/4"	500'	670030990500	670032720500	-
1-1/2"	500'	661222920500	661222720500	-
1-1/2"	2 500' spool	661222922500	661222722500	-
2"	500'	66230292	66230272	66230375*
2"	2 500' spool	662302922500	662302722500	662303752500*
3"	50' rod	66334292	66334272	-
3"	500'	663340990500	663342720500	-
4"	50' rod	663440990050*	663432720050*	-

MAINLINES.

THE SPINSEAL **TECHNOLOGY CAN BE USED** WITH FUSION **AND RAPITUBE**

BURIED







END TO END FUSION ADVANTAGES

* Special order only.

- > The least expensive
- > Very resistant and durable
- > Ideal for buried pipe systems
- > Does not require any fittings

WIRELESS MAINLINE TUBING



TRANSLUSCENT BLUE

3/4" 6600727250RT 500' 6600827250RT 3 000' spool 6600827227RT

RAPI-FIX TENSION STRAPping

Black 200' 66300099



SCAN TO SEE THE VIDEO

bit.ly/cdlvideos











ELECTRO SADDLES



1-1/4" x 1"	66130125X100
1-1/2" x 1"	66130115X100
1-1/2" x 1-1/2"	66130115X150
2" x 1"	6613012X100
2" x 1-1/4"	6613012X12500
2" x 1-1/2"	6613012X150
3" x 1"	6613013X100
3" x 1-1/4"	6613013X12500
3" x 1-1/2"	6613013X1500
3" x 2"	6613013X200

ELECTRO COUPLINGS



1	001303100
1-1/4"	66130312500
1-1/2"	6613031500
2"	661303200
3"	661303300
4"	661303400

441202100

ELECTRO T



1" x 1" x 1"	6613041X1X100
1½" x 1½" x 1½"	661301150
2" x 2" x 2"	661301200

A LEAK FREE SOLUTION.

FUSION SYSTEM FOR AERIAL OR BURIED TUBING

- > Ultra quick installation of connectors.
- > Installation of connectors without cutting the tubing.

ELECTRO REDUCERS



2" x 1-1/2" 6613022X1500 3" x 2" 6613023X200

PURCHASE OR LEASE

Ask your CDL sales representative about purchasing or leasing a welder.





CDL EXPERTISE: WE CAN MANAGE YOUR MAPLE SYRUP PROJECTS FROM A TO-Z.

DID YOU KNOW THAT CDL'S TEAM IS HERE TO MEET ALL OF YOUR NEEDS?

HERE IS THE LIST OF SERVICES WE OFFER. ASK YOUR STORE OR YOUR CDL REPRESENTATIVE!

> Project evaluation

Have your project fully assessed by our experts, who have access to a large inventory in real time. Whether you are beginners or experienced, you will be accompanied by our experts according to your needs.

> Maple syrup and technical advice

Take advantage of the advice of our experts to calculate the pipe sizing and discharge calculation.

> GPS mapping

Optimize the strategic positioning and planning of your equipment using GPS technology.

> Installation of mainlines and tubing

Take advantage of the industry's best practices and ask our experts to install your mainlines and tubing in your forest.

> Equipment rental

Rent an Electrofusion welder or a SpinSeal welder for your one-time installation needs. Verify with your CDL branch to find out if other equipment is available for rental in your region.

> Assembly of drop lines

Make your life easier with our drop line assembly service! Available in every CDL store.



> Implementation of the CDL Intelligence

Get advice from our experts on our Maple Sugaring Management System. Our team will assess your needs and guide you step by step on its installation in your sugarbush.

> Turnkey installation of equipment

When making your purchase, ask our experts to deliver and do a complete installation of your CDL equipment directly to your sugarhouse.

> Repair at the sugarhouse

Start maintaining your equipment before the start of the sugar season! Our team will come to your sugarhouse to repair your electrical, welding, plumbing, start-up and burner adjustment problems, for any brands.

> Modification of equipment

Request custom adjustments if you have specific needs.

> 24/7 assistance during the sugaring season

During the sugaring season, our team is available 24 hours a day, 7 days a week to respond to your emergencies.



CHOOSE THE CDL PRE-LASHED **MAINLINE**

Factory pre-lashed with superior stainless steel wire.

Save time with a 1-step installation!

WIRE AND ACCESSORIES

GALVANIZED #9 50 lb 66040 50 lb 66049 50 lb 66051



WIRE TIES

	REGULAR (18 GA)	HEAVY DUTY (16 GA)
5" 1 000/pkg for ½" tubing	660851	66085116
6" 1 000/pkg for 1" tubing	660861	66086116
7" 1 000/pkg for 1½" tubing	660871	66087116
8" 1 000/pkg for 1½" tubing	660881	66088116
10" 1 000/pkg for 2" tubing	660811	660810116
12" 2 500/pkg	66400112	6640011216
14" 2 500/pkg for 3" tubing	66096	6609616
18" 1 000/pkg for 3" tubing	-	66423

OPEN

REGULAR

1"

1"

3"

1-1/2"

#12,5	50 lb	ETBR012.5HT
.134 high carbone	50 lb	66054
.134 high carbone	100 lb	660541
Hydro aluminum #10	± 1 500 lb/stool	660301
Hydro aluminum #12	± 1 200 lb/stool	660302

LASHING WIRE

HAUTE TENSION

Stainless steel 1 200'	660660



Medium gripple 10-14 GA 665503 Large gripple 7,5-10 GA 665505 Jumbo gripple 10-12,5 GA 665511



Repair wire #9 (orange) 662000 Repair wire #10 (black) 662001



663092

663099

663096

663089

Repair wire 3/16" 662003 Repair wire for 1/4" cable 662004



Steel cable 3/16" 60045 Steel cable 1/4" 60043

60042

ETMRAT01

664160

WL12LINK



3/8" hook tensioning screw 667073

1/2" x 5-1/4" x 1" zinc

RAT02



Rachet handle for wire	ETMR
Screw eye bolt	



	The same of the sa	
	* STATE OF THE PARTY OF THE PAR	
erio.	22	

3/4"

3/4"

1-1/4"

2"

TENSION GRIP

663093

663098

663097

663095

Galvanised steel ratchet

12,5 GA wire link

24 | TOOLS 2024



PRUNO TOOLS FOR TUBING



Repair pliers with automatic tension and tubing stretcher

6623160



Mini 3/16" installation pliers with adjustable automatic pressure and cutter

6623156



Mini 3/16" installation pliers with adjustment screw

66515



5/16" installation pliers with adjustment screw

6623158

66501



Repair pliers with adjustment screw with knife and tubing stretcher

cher



Deluxe double automatic tubing tool with cutter and 662153 tubing stretcher

PRUNO WIRE GRIPPER



Spring loaded wire gripper

667068

PRUNO TOOLS FOR SPOUTS AND TUBING



Designed to easily install the 5/16 on SpinSeals or any other straight fittings

6623161



Blade for 5/16" tubing remover pliers

66500



5/16" compact insertion tool with lateral knife and tubing stretcher

66559



5/16" compact insertion tool with lateral knife

66558



Blade for compact insertion tool

665579



5/16" compact insertion tool with 4WR vise-grip and lateral knife

66557



5/16" tubing butt remover without blade

664954



3/16" compact insertion tool with 4WR vise-grip and lateral knife

6623157



5/16" compact insertion tool 30° to 115° with cutter Ideal to install Signature spouts and every other CDL spouts

664958

5/16" compact insertion tool 30° to 115°

Ideal to install signature spouts and every other CDL spouts

664959

PRUNO SUPPORT HOOKS



Kit with 2 aluminum hooks for mainline level

66902

*Level not included



2024 TOOLS | **25**

PRUNO PUNCH



5/16" mainline punch 66185



31/64" mainline punch 661851



5/16" drill bit and handle 66185P



31/64" drill bit and handle 661851P

31/64" only drill bit

664979*

* Product available in limited quantity.

PRUNO FLOW STOPPER TOOL

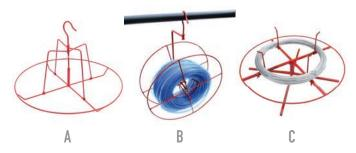


Flow stopper tool with adjustment screw

66499

PRUNO TUBING WINDER

- · Swivel hook
- · Lightweight, adjustable and foldable (for shipping and storage)



A	Horizontal for 3/16" and 5/16" tubing	660411
В	Vertical for 3/16" and 5/16" tubing	660410
C	Wire winder	66041

PRUNO MAINLINE DOUBLE FORK PLIERS



1" and 3/4"	662191
1-1/2" and 1"	66219
1-1/4" and 1"	662194
1-1/2" and 1-1/4"	662195
2" and 1-1/2"	662192
3"	662193
3/4" to 2" Kit	662196



THE FIRST CHOICE OF WOODSMEN!





FEATURES

- > ENVIRONMENTLY FRIENDLY
- > Marking will last 1-2 years depending on supports and application conditions
- > Temperature range: -15 °C à 50 °C
- > Excellent adherence
- > High covering power







Orange Fluo Marker	661174
Yellow Standard Marker	661172
Red Standard Marker	661177
Blue Standard Marker	661179

26 | TOOLS 2024

WIRE TOOLS



CDL wire bender 650 kg

667079



Permanent wire gripper 667066 for path crossing



Crimping tool 665701



High tension wire cutter Cuts high carbon wire easily

73069





668086 30" Drop line cutter

36" Drop line cutter

40" Drop line cutter 668088



"Contractor" pliers for gripple 665504 installation

665522



5/16" Drop line pliers 66496

3/16" Drop line pliers 66497

Light clamp for gripple



Pliers 5/16" aluminium foam sleeves

68049

668089



Manual wire twister



Automatic wire twister 66091

TOOLS FOR PRE-LASHED MAINLINES INSTALLATION



Pre-lashed mainline 660604 retention hook



Wire puller for 660605 pre-lashed mainline

REELS

Galvanized mainline reel 660416 on wheels

Toolbox (optional) 660417

660418 Wire reel (optional)



2024 TOOLS





- High Quality durable marking tape with great durability

- Designed to withstand the 4 seasons: sun, rain, wind and cold

- Specialized for sugaring and forestry industries
- Fluorescent color increases visibility in the forest:

Orange	661015
Pink	661016
Yellow	661018
Blue	661017



Sighting hand level

666566



The Forestry Pro II laser rangefinder/hypsometer

Accurate distance measurer with improved capability and accuracy. Faster response time. New function to store up to 250 results. Compact ergonomics and ease of use.

6606420

PLIERS FOR SPOUTS AND TUBING



3/16" Compact insertion pliers Icebreaking jaws

73067

63001

63005

660911





Compact insertion pliers 73062 Icebreaking jaws

3/16" tension hooks

669103



Aluminium binder 30" 68044



Makes forest repairs much easier by keeping the 5/16" (or 3/16") line handy when cutting.



5/16" tension hooks

669104



3/4" to 1-1/2" tubing cutters

Repair pliers for 3/16" tubing

ETPTR0316C



5/16" nut driver

2" tubing cutters

FISKAR pliers

63FISK

28 | TOOLS 2024

CDL DRILL BITS - HIGH PERFORMANCE

High precision sharpening

- > Developed to maximize cutting accuracy in frozen and semi-frozen
- No cutting burr
- Developed for maximum performance in sugar maple and red maple trees

17/64" drill bit	66252
19/64" drill bit	66259
1/4" drill bit	662414
5/16" drill bit	662516
19/64" long drill bit Ideal for Precision Tapper	662542
1/4" long drill bit Ideal for Precision Tapper	662415
5/16" long drill bit Ideal for Precision Tapper	662540

HIGH RESISTANT CDL TITAN (TITANIUM)



1.5 to 2 times more durable than a standard tapping bit

Increased corrosion resistance

19/64" bit 662590* 5/16" bit 662517*

* Available in limited quantity.

ONLY AVAILABLE IN CANADA

662537

BOLDUC DRILL BITS



15/64" Bolduc drill bit 662535C 1/4" Bolduc drill bit 662537C 17/64" Bolduc drill bit 662539C 9/32" Bolduc drill bit 662536C 19/64" Bolduc drill bit 662544C 5/16" Bolduc drill bit 662543C 15/64" Bolduc long drill bit 662535





MECHES BOLDUC	17/64" Bolduc long drill bit	662539
	9/32" Bolduc long drill bit	662536
2000	19/64" Bolduc long drill bit	662544
	5/16" Bolduc long drill bit	662543
NEW NEW	7/16" Bolduc long drill bit	662534

1/4" Bolduc long drill bit

CDL'S DRILL BITS ARE SOLD IN A PROTECTIVE CASE TO ENSURE A PERFECT EDGE!

DRILL BIT



7/16" drill bit

66257

WORK APRONS





B

66932

CDL work apron

Work apron

Α

66934

TAPPING ACCESSORIES



CDL tapping hammer 73064 Aluminum handle



2 face tapping hammer 68041 Aluminum handle



Tapping hammer with blade 68042 Aluminum handle



12" wooden tapping hammer 729254045

1 L bottle + vaporizer 663440 1 L bottle 66344

Spray trigger head 663441



ENVIRONMENTAL HANDLING FEE (EHF) ON MAPLE SYRUP PLASTICS IN QUEBEC

November 2023

In Quebec, a company who markets agricultural plastic products, including maple syrup plastics, is responsible for the entire life cycle of its product, from manufacture to end-of-life recovery. This is known as Extended Producer Responsibility (REP).

In the current context, "producers" refers to maple syrup plastic manufacturers, who have joined forces to create the Association des manufacturiers de l'industrie de l'érable (AMIE) in 2023.

It was the ministère de l'Environnement, de la Lutte aux Changements Climatiques, de la Faune et des Parcs (MELCCFP) which introduced the Regulation respecting the recovery and valuation of products by enterprises (RRVPE) and mandated Recyc-Québec to ensure the proper management of this program.

This is a **regulatory obligation** for maple syrup plastic manufacturers, to set up a complete system for recovering these plastics.

Such a system entails significant costs related to the collection, sorting, transportation and processing of recyclable materials.

RECOVERY PROGRAM

The manufacturer of these plastics must have a program in place for the recovery, recycling program for these products, or be a member of an organization recognized by Recyc-Québec which implements the program on its behalf.

AgriRECUP (Clean Farms in English Canada) has been designated by Recyc-Québec as the Recognized Management Organization (RMO) and is implementing the agricultural plastics recovery system in Quebec.

ENVIRONMENTAL HANDLING FEE (EHF)

EHF is neither a tax nor a refundable deposit. It can be compared to the EHF applied to vehicle tires.

The EHF for each product covered by the regulations are based on the actual cost of recovering the materials contained in the product. All EHF are paid to the RMO to manage the system (collection, transport, recycling, recovery, R&D and program administration).

* For the years 2023 and 2024, the EHF has been set at \$0.35/kg of plastic purchased. The EHF is defined according to the quantities of plastic collected per reference year and the actual costs of the program. The year 2022 is the first reference year for the maple syrup plastics recovery system.

FINAL NOTES



The amount of the EHF is subject to Quebec sales taxes.



The final price of your purchase includes an EHF calculated on the basis of \$0.35/kg of plastic purchased.



This fee is neither a tax nor a deposit, and is 100% dedicated to end-of-life management of this type of product and regulatory requirements.

	EHF per feet	250 feet roll	500 feet roll
3/16" Tubing	0.0032	\$0.82	\$1.63
5/16" Tubing	0.0051	\$1.27	\$2.55
1/2" Mainline	0.0103	\$2.58	\$5.16
3/4" Mainline	0.0191	\$4.77	\$9.55
1" Mainline	0.0273	\$6.84	\$13.67
1-1/4" Mainline	0.0481	\$12.03	\$24.06
1-1/2" Mainline	0.0553	\$13.84	\$27.68
2" Mainline	0.0891	\$22.27	\$44.55
3" Mainline	0.1616	\$40.39	\$80.79
4" Mainline	0.246	\$61.50	\$123.00

Generally, the RMO, in conjunction with manufacturers, will reassess the amount of this EHF once a year.

L'Association des manufacturiers de l'industrie de l'érable (AMIE)



^{*} Prices are in Canadian dollars

30 | PRECISION TAPPER™ 2024





PRECISION TAPPER

PROFITABILTY STARTS FROM TREES!

PREVENT

- Damaged drill bits
- Inconsistency
- Oval holes
- Holes tapped too deep

GET RID OF

- ✓ Vacuum loss
- Production loss
- High labor cost
- Unhealthy trees









Precision Tapper[™] kit

Includes: 1 drill, 2 batteries, 1 carrying bag and 1 precision template.

*Tapping bit adaptor not included.

663970



Precision Tapper[™] adaptor

Installation included on your drill. 663971
*Drill bit not included.

Drill bits adaptors

(1/2"-20 UNF) (9/16"-18 UNF) 1/4" 6639714 6639714-1 19/64" 6639964 6639964-1 5/16" 6639716 6639716-1



TAPPING DRILL AND ACCESSORIES

- > Head at 90°
- Brushless
- > 2 000 RPM
- > Long lasting 5A lithium battery



BACKPACK CLEANING KIT

COMPACT, LIGHTER, COMFORTABLE AND SPECIFICALLY DESIGNED FOR MAPLE SUGARING.

Specifically developed by CDL for work under vacuum.



Backpack cleaning kit with	661616
harness and dozer	001010

THE BEST TAPPING DRILL SPECIFICALLY DESIGNED FOR

THE MAPLE SYRUP INDUSTRY.

Backpack cleaning kit with 661612 harness, without dozer



Dozer gun only, 10 to 20 ml 661698



Harness only 661691



Replacement tube kit 661692 for CDL dozer



Three-piece kit 661693 for dispenser spout



Spring for CDL dozer 661694

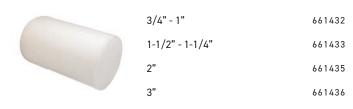


Scew cap for CDL dozer 661689

BRUSHES FOR BUCKETS AND SPOUTS



BE CLEANING SPONGES

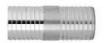


SPOUT REMOVERS



A	Steel spout remover	66077
	Aluminum spout remover Small 15"	68015
D	Aluminum spout remover Medium 22,5"	68020
D	Aluminum spout remover Long 30"	68030
	Aluminum spout remover X-Long 40"	68040
٢	Aluminum spout remover 48"	68031
L	Aluminum spout remover 60"	68032

CONNECTORS



INS	S x INS
3/4"	662034
1"	662035
1¼"	662037
1½"	662038
2"	662039
3"	662033

REDUCERS



INS x l	INS
1" x ¾"	665580
1¼" x ¾"	665586
1¼" x 1"	665581
1½" x ¾"	665587
1½" x 1"	665582
1½" x 1¼"	665599
2" x 1"	665596
2" x 1¼"	710150
2" x 1½"	665583
3" x 2"	6655302

ADAPTORS



MIPT	x INS
½" x ⁵ /16"	664555S
½" x ⁵ /8"	710563
3/4"	665589
1"	665592
1¼"	665591
1½"	665590
2"	665593
3"	660003

A QUALITY THAT MAKES ALL THE DIFFERENCE!



TEES



INS x INS x II	٧S
1/2"	660503
3/4"	7134341
1"	6607527
1¼"	6603108
1½"	6603105
2"	6603108
1" x 1" x ¾"	660505
1¼" x 1¼" x ¾"	660317
1¼" x 1¼" x 1"	6605061
1½" x 1½" x ¾"	660507
1½" x 1½" x 1"	660508
1½" x 1½" x 1¼"	730312
2" x 2" x ¾"	660508
2" x 2" x 1"	730311
2" x 2" x 1¼"	730314
2" x 2" x 1½"	660511
3" x 3" x 1"	660520



III X CIII	K MILL I
1"	66075251
1%" x 1%" x 1"	730308



INS x	MIPT x INS
3/4"	71343415
1"	660515
1¼"	66031066
1½"	66031056

HOOK PLUGS



	INS
3/4"	666834
1"	666801
1 ¼"	666114
1 ½" 1½"	666112
2" 3"	666802
3"	666803
4"	666804

Y

3" x 3" x 2"



6607531
6607507
6607501
6607510
6607508
6607509
6607522
6607524
660751
660752
6607511
6607518
6607512
66075191
6607515
6607520
6607516
6607505
6607514
6607513
6607519
6607503
66075130
66075128



66075129

66075124

VACUUM ADAPTOR





Sharp edges for solid grip, precise machining, no restriction, choose CDL quality!



COUPLINGS



1/4"	6010FC025
3/8"	6010FC0375
1/2"	6010FC05
3/4"	6010FC075
1"	6010FC1
1½"	6010FC125
1½"	6010FC15
2"	6010FC2

TEES



FIPT	
1/4"	712525
3/8"	6010T0375
1/2"	711212
3/4"	713434
1"	711010
1½"	6010T125
1½"	6010T15
2"	6010T2

THREADED PLUGS



1/4"	SCA025
½"	SCA050
3/4"	6010BF34
1"	6010BF1
1¼"	SCA125
1½"	SCA150
2"	SCA200



MIPT	
1/4"	6010B25
3/8"	6010B38
1/2"	6010B12
<u>%"</u> 1"	6010B34
1"	6010B1
1½"	6010B114
1½"	6010B112
2"	6010B2

ELBOWS



90° FIPT x FIPT	
¼ "	6010914
3/8"	601090038
½"	601095
3/4"	6010975
1"	6010901
1½"	601090125
1½"	60109015
2"	6010902



90° MIPT x FIPT		
1/4"	6010913	
3/8"	6010900375	
1/2"	60109S05	
3/4"	601090075	
1"	601090	
1¼"	601097	
1½"	601096	
2"	601092	



459	FIPT
½ "	S4E050
² 4"	S4E075
1"	S4E100
1¼"	S4E125
1 1/"	40100/15

NIPPLES



%" close 61015 %" x 3" 601104003
X" x 6" SNI25α
3/8" close 601503750
3/8" x 2" 60383
3/8" x 2½" SNI3725
3/8" x 3" 60150383
3/8" x 4" 601503754
3/8" x 5" SNI375
3/8" x 6" SNI376
½" close 601505000
½" x 1½" SNI05
½" x 2" 601105002
½" x 2½" 6015150025
½" x 3" 60115003
½" x 4" 601105004
½" x 5" 6011150
½" x 6" 60115000
%" close 601107500
¾" x 2" 601107502
¾" x 3" 6011075300
%" x 4" 711009
%" x 5" 71101!
¾" x 6" 711003
%" x 8" SNI758
1" close 601510000
1" x 2" 601002
1" x 3" 60111003
1" x 4" 711004
1" x 5" 601110500
1" x 6" 60111000
1" x 8" 60118
1½" close 601112500
1½" x 2½" 60111252
1½" " x 3" 601112503
1½" " x 4" 71100 <i>a</i>
1½" " x 5" SNI125
1½" " x 6" 71101:
1½" close 601115000
1½" x 2½" 6011150025
1½" x 3" 60111503
1½" x 4" 711009
1½" x 5" SNI155
1½" x 6" 601115000
1½" x 8" SNI158
2" close 601520000
2" x 3" SNI203
2" x 6" 60112000
OTHER LENGTHS AVAILABLE: 12"-24"-48"-72"-96". CONTACT US.

REDUCERS



FIPT x FIPT	
½" x 3/8"	SC2537
½" x ¼"	SC5025
½" x 3/8"	SC5037
¾" x ¼"	SC7525
%" x 3/8"	SC7537
¾" x ½"	SC7550
1" x ½"	SC1025
1" x 3/8"	SC1037
1" x ½"	SC1050
1" x ¾"	SC1075
1¼" x ½"	SC1250
1¼" x ¾"	SC1275
1¼" x 1"	SC1210
1½" x ½"	SC1550
1½" x ¾"	SC1575
1½" x 1"	SC1510
1½" x 1½"	SC1512
2" x 1"	SC2010
2" x 1½"	SC2015



MIPT x FIPT		
½" x 3/8"	711014	
½" x ½"	715025	
½" x 3/8"	705038	
¾" x ¼"	713414	
¾" x 3/8"	713438	
¾" x ½"	713412	
1" x ½"	714014	
1" x 3/8"	SB1037	
1" x ½"	711012	
1" x 3/4"	711034	
1¼" x 3/8"	SB1237	
1¼" x ½"	665551	
1¼" x ¾"	714075	
1¼" x 1"	714100	
1½" x ½"	712050	
1½" x ¾"	712034	
1½" x 1"	711210	
1½" x 1½"	712114	
2" x ½"	SB2050	
2" x ¾"	711013	
2" x 1"	711020	
2" x 1¼"	711225	
2" x 1½"	712015	
3" x 2"	710302	

BUTTERFLY VALVES



1½"	60T150
2"	60P88CC2
2½"	60T212
3"	60T300



BUTTERFLY VALVE EPDM GASKET (BLACK BALL)

1½"	60GASKETVALPAP112EPDM
2"	60GASKETVALPAP2EPDM
2½"	60GASKET212EPDM
3"	60GASKETVALPAP3EPDM
۵"	60GASKETVALPAP4EPDM

CLIPS X FIPT FERRULES



1½" x ¾"	6788991D3
1½" x 1"	6788991D4
2" x 1¼"	67THRE2X114ST
2" x 1½"	6598140
2" x 2"	6598142
2½" x 2"	6598141

QUICK COUPLINGS



COMPLETE SET

3/4"	662034SS
1"	66201SS
1¼"	662014SS
1½"	662012SS
2"	66202SS

INSE	RTION PART ONLY
3/4"	736650
1"	736651
1¼"	736652
1½"	736655
2"	736656

CLIPS X MIPT FERRULES



1½" x ½"	66624
1½" x ¾"	736654
1½" x 1"	6788991D1
1½" x 1¼"	770060
1½" x 1½"	770024
2" x 1½"	60R14SW214
2" x 2"	60R14SW22
2" x 1½"	60R14SW215
2½" x 2"	770049

CLIPS FERRULES



ULLICK

1½"	60R13C112
2"	60R13C2
2½"	60R13C212
3"	60R13C3




HF	AVY	DU	TΥ

1½"	60R13HC112
2"	60R13HC2
2½"	60R13HC212
3"	60R13HC3
4"	60R13HC

SILICONE GASKETS FOR FERRULES



1½"	60GASKET112SILI
2"	60GASKET2SILI
2½"	60GASKET212SILI
3"	60GASKET3
Δ"	60GASKET4



STAINLESS STEEL PLUMBING IS OUR BUSINESS!

THE NUMBER 1 CHOICE FOR YOUR STAINLESS STEEL PLUMBING INSTALLATIONS.

OUR TEAM HAS THE EXPERTISE TO INSTALL AND REPAIR DIRECTLY TO YOUR INSTALLATION.

ASK YOUR REPRESENTATIVE!



STAINLESS STEEL QUICK COUPLINGS



PART A	
1/2"	66209005-A
3/4"	662090075-A
1"	662090100-A
1¼"	662090125-A
1½"	662090150-A
2"	662090200-A
3"	662090300-A



	PART B
1/2"	66209005-B
3/,"	662090075-B
1"	662090100-B
1¼"	662090125-B
1½"	662090150-B
2"	662090200-B
3"	662090300-B



PART C	
1/2"	66209005-C
3/4"	662090075-C
1"	662090100-C
1½"	662090125-C
1½"	662090150-C
2"	662090200-C
3"	662090300-C



PART D	
1/2"	66209005-D
3/4"	662090075-D
1"	662090100-D
1¼"	662090125-D
1½"	662090150-D
2"	662090200-D
3"	662090300-D

BEST PRICE/QUALITY RATIO!



PART E	
1/2"	66209005-E
3/4"	662090075-E
1"	662090100-E
1½"	662090125-E
1½"	662090150-E
2"	662090200-E
3"	662090300-E



	PART F
1/2"	66209005-F
3/4"	662090075-F
1"	662090100-F
1½"	662090125-F
1½"	662090150-F
2"	662090200-F
3"	662090300-F



	PART DP
3/4"	662090075-DP
1"	662090100-DP
1½"	662090150-DP
2"	662090200-DP
3"	662090300-DP



	PART DC
3/4"	662090075-DC
1"	662090100-DC
1½"	662090150-DC
2"	662090200-DC
3"	662090300-DC

QUICK COUPLINGS / POLYETHYLENE







	NIPPLES	MIPT x MIPT
2"		63248
3"		63247



BALL VA	ALVES
2" FIPT	63242
2" MIPT	63243
2" 3-way FIPT	710156
3" FIPT	63253





GASKETS		
3/,"	6607901	
1"	6607902	
1¼" et 1½"	6607903	
2"	6607904	
3"	6607905	



















E- CONNECTORS

INS x INS		
1/2"	66012	
3/,"	66013	
1"	66014	
1¼"	66015	
1½"	66016	
2"	63220	

A- COUPLINGS WITHOUT RESTRICTION

MIPT x INS		
3/,"	630100	
1"	630101	
1¼"	630102	
1½"	630103	

B-ADAPTORS

INS x FIPT	
1/2"	64091
3/,"	64092
1"	64093
1¼"	64094
1½"	64096
2"	63230

MIPT x INS		
1/2"	66195	
3/4"	64054	
1"	64056	
1½"	66198	
1½"	66199	
2"	66200	

C- REDUCING ADAPTORS

MIPT x INS

PIII I X INS		
½" x ¾"	64053	
½" x 1"	6605301	
3/4" X 1/2"	64058	
¾" x 1"	63200	
1" x ¾"	66089	
1" x 1¼"	63205	
1" x 1½	63204	
1¼" x ¾"	64060	
1½" x 1"	64062	
1¼" x 1½"	63206	
1½" x 1"	64064	
1½" x 1¼"	64066	
1½" x 2"	63208	
2" x 1½"	63210	

D-TEES

INS v	INIC	v INI

IIIO X IIIO X IIIO	
½"	66022
3/,"	66023
1"	66029
1½"	6602801
1½"	66030
2"	66033
½" x ½ x ¾"	63150
¾" × ¾" × ½"	635002
%" x %" x 1"	63152
1" x 1" x ½"	6602401
1" x 1" x ¾"	66024
1" x 1" x 1¼"	66020
1¼" x 1" x ½"	6602001
1½" x 1" x ¾"	6602002
1¼" x 1" x 1"	6602003
1½" x 1½" x ½"	6602004
1¼" x 1¼" x ¾"	66025
1½" x 1½" x 1"	66028
1½" x 1¼" x 1"	66028011
1½" x 1¼" x 1¼"	66028021
1½" x 1½" x ½"	6602803
1½" x 1½" x ¾"	66026
1½" x 1½" x 1"	66027
1½" x 1½" x 1½"	66021
2" x 1½" x 1½"	6602101
2" x 2" x ½"	6602102
2" x 2" x ¾"	6602103
2" x 2" x 1"	66357
2" x 2" x 1¼"	6602105
2" x 2" x 1½"	6602106

INS x INS x MIPT

678483
678484
678485
6602804
660331

INS x INS x FIPT

¾" x ¾" x ½"	6602901
1" x 1" x ½"	6602701
1¼" x 1¼" x ½"	66025010
1%" x 1%" x %"	6602601

F- REDUCERS

INS x INS	
³¼" x ½"	66069
1" x ½"	66066
1" x ¾"	66065
1¼" x ¾"	66092
1¼" x 1"	66073
1½" x ¾"	66093
1½" x 1"	63175
1½" x 1½"	66078
2" x 1"	63222
2" x 1½"	63225
2 x 1½"	66067

G-90° ELBOWS

INS x INS 1/2" 66045 3/" 66046 1" 64068 1½" 64070 1" x ¾" 64073 1½" 64072 66666 3" 66677

INS x FIPT		
3/4" X X 1/2"	63156	
1" x ½"	64071	

H- CAPS

INS		
1/2"	66076	
3/4"	66043	
1"	66059	
1½"	66060	
1½"	66061	
2"	66062	



COMPLETE SELECTION AVAILABLE IN STORE!

CROSSES (SLIP)



1"	6608152
1½"	6608153
2"	6608154
2½"	6608156
3"	6608155

Y (SLIP)



1"	6613149
1½"	6613150
2"	6613152
3"	661330

TEES



FIPT x FIPT x FIPT	
1/2"	63177
¾"	63182
1"	63180
1½"	63178
1½"	63179
2"	63181



SLIP x SLIP x SLIP	
1"	63184
1½"	66058150
2"	665545
3"	664565
4"	664599



SLIP x SLIP x FIPT	
1"	631801
1½	66058151
2"	665637



PVC SUPPORT	
1" x 1" x 1"	6645303
1½" x 1½" x 1½"	6645304
2" x 2" x 2"	6645305
3" x 3" x 2"	6645306

DVO CLIDDODT

ELBOWS



1½"	66147
1½"	66088152
2"	665530
3"	665499
4"	63214

90° ELBOWS (SP x SLIP)



90° ELBOWS (MIPT x SLIP)	
1"	631982
1½"	66088154
2"	665527



90° ELBOWS (FIPT x SLIP)	
1"	631981
1½"	66068161
1½"	66088151
2"	665532
2"x 1½"	66068159
3"	665528
4"	63216



90° ELBOWS (SLIP x SLIP)	
1"	63207
1¼"	661471
1½"	66088150
2"	665526
2½"	665543
3"	665534
4"	63203



90° ELBOWS (FIPT x FIPT)	
1/2"	63190
1"	63192
1½"	63193
1½"	63194



1½"	66088160
22.5° ELB	OWS (SLIP x SLIP)
1½"	66088156
2"	665540

665529

90° ELBOWS (SP x FIPT)



90° ELBOWS (MIPT x FIPT)	
1/2"	63196
3/4"	63197
1"	63198
1½"	63163
1½"	63166
2"	64086
3"	665512



	45° ELBOWS (SLIP x SLIP)	
1"		63130
1¼"		63131
1½"		66088153
2"		665531
3"		665536
4"		63215
	45° ELBOWS (SP x SLIP)	



45° ELBOWS (SP x SLIP)	
	66549945

ADAPTORS



SP x FIPT	
1"	63015
1½"	66068154
2"	665585
3"	6606806



SLIP x INS	
1"	63011
1½"	665557
2"	6655461



FIPT x SLIP			
1"	63012	2½"	6606804
1¼"	64095	3"	6606803
1½"	66068153	4"	664094
2"	665546		



MIPT x SLIP	
1" x 1"	63010
1½" x 1½"	63014
1½" x 1½"	66068150
2" x 2"	665525
2½" x 2½"	665547
3" x 3"	6606801
4" x 4"	665506



MIPT x SP 1¼" 66068160 2" 66068158

REDUCERS



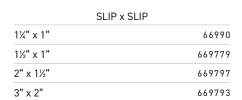
MIPT x FIPT	
½" x ½"	66975
¾" x ¼"	660777
%" x ½"	63185
1" x ½"	63051
1" x ½"	66973
1" x ¾"	63050
1¼" x ½"	63171
1¼" x 1"	63170
1½" x ¾"	66976
1½" x 1"	66977
1½" x 1½"	66974
2" x ¾"	669782
2" x 1"	669791
2" x 1½"	66978
2" x 1½"	66979
2½" x 2"	6697951



31 XIII I	
660781251	
66078151	
66078150	
66078152	
66078275	
66078201	
66078153	
66078250	
660101	
6625475	

SP x FIPT







MIPT x SLIP	
1¼" x 1½"	66068151
2" x 1½"	66068152
2½" x 3"	6606802



SP x SLIP 1½" x 1" 669783 1½" x 1¼" 660481 669787 2" x ¾" 2" x 1½" 662545 2½" x 1½" 669795 2½" x 2" 669794 3" x 1½" 669786 3" x 2" 679799 3" x 2½" 669796 669788 4" x 2" 4" x 3" 669778

CONNECTORS (SLIP)



1"	66452
1½"	66098150
2"	665535
3"	668831
4"	668835

CAPS



SLIP	
1"	669734
1½"	630351
2"	668820
3"	66881
4"	66882



FIPT	
1/2"	660521
3/4"	660801
1"	660802
1½"	660586
1½"	630352
2"	660583
2½"	660584
3"	660806



MIPT	
у,"	66053
1/2"	66052
3/,"	6606101
1"	6606102
1½"	6606103
1½"	63035
2"	66058
2½"	660585
3"	66884
4"	66885

ADHESIVES AND TEFLON

















A	FusionPro tape, 2,5 cm x 3 m (1" x 10')	6613001
D	PVC glue, 118 ml	667055
В	PVC glue, 473 ml	667056
C	Teflon, ½" x 40' (10 m)	64100
D	Blue Monster Teflon tape ½" x 1429"	64102
Е	Pink Teflon, $\frac{1}{2}$ " \times 260" Pink Teflon, $\frac{1}{2}$ " \times 45" (10 m) Pink Teflon is designed for plumbing. More resistant than white Teflon.	64105
F	Grey Teflon, ½" x 260" Grey Teflon is designed for stainless steel fittings.	64106

QUICK CONNECTORS



SLIP x SLIP	
1"	66699
1½"	667003
1½"	66700
2"	66701
3"	66702
4"	667044



FIPT x FIPT	
1"	66698
1%"	667004
1½"	6670012
2"	667012
3"	66693







Stainless steel

HS-10 (¾")	660822
HS-16 (1")	6608301
HS-20 (1½")	6608311
HS-24 (1½")	660841
HS-32 (2")	60HAS32



Heavy duty. For HD mainline

1"	660848HD
1½"	660838HD
1½"	660849HD

BEST QUALITY/PRICE RATIO!



1	1"	660848S
	1¼"	660838S
THE COL	1½"	660849S
	2"	660843S
Heavy duty stainless steel	3"	660842S



1½"	660846
2"	660847



PVC VALVES



BALL VALVES (FIPT)	
½"	63100
3/,"	63105
1"	63110
1½"	63115
1½"	63120
2"	63125
3"	63128



GATE VALVES (SLIP)	
1"	66175031
1½"	6617504
2"	6617506
3"	6617507
4"	6617509



1/2"	63100R
3/4"	63105R
1"	63110R
1%"	63115R
1½"	63120R
2"	63125R
3"	63128R

BALL VALVES HEAVY DUTY (FIPT)

STAINLESS STEEL VALVES



BALL VALVES (FIPT)		
1/4"	6617053	
3/8"	601438	
1/2"	601412	
3/4"	601475	
1"	6013TBV21	
1%"	601414	
1½"	601415	
2"	6013TBV22	



BALL VALVES (INS X INS)	
66177075	
66177100	



BALL VALVES (INS x FIPT)		
3/,"	66178075	
1"	66178100	



3-WAY VALVES (OSMOSIS)		
3/,"		71017
1"		71014

3-WAY VALVES (STANDARD)	
3/,"	71076W
1"	71077W

PVC SINGLE UNION VALVES

1½"

2"



FIPT x FIPT		
1"	6618100	
1½"	6618101	
2"	6618102	

SLIP x SLIP CLEAR PVC

6607112

660702



SLIP	
1"	6618103
1½"	6618104
2"	6618105

CHECK VALVES




3"	660703
FIPT x FIF	T CLEAR PVC
1/2"	660712
3/4"	660734
1"	660701
1¼"	660714
1½"	660715
2"	660716





FIPT x FIPT 1/2" 3/" 1"





660731

660733

660711

*Price per foot

*Price per foot

PVC RIGID PIPES

*Price by foot



Sold in 10' length



Cald	:	n'	l a m antila
อบเน	Ш	0	lenath

	WHITE	
1"		6645100
1½"		6645006
2"		6645020
3 "		6645011
4"		664513
	CLEAR	
1½"		6625601040
2"		6625801040



Not approved food grade

PVC FLEXIBLE PIPES

1"	6645101
1½"	6645001
2"	6645002
3"	6645003

PVC STRAPS



1"	667401
1½"	667413
1½"	667415
2"	667420
3"	667430

HOSES

CLEAR FLEXIBLE VACUUM



3/4"	66450512
1"	6645051
1½"	664504
1½"	664505
2"	6614922
3"	664503

1/8" CLEAR THIN WALL



3/4"	6600300
7/8"	660078*
1"	66004001
1-1/8"	660112*
1½"	664507

Not recommended for vacuum (maximum 30 PSI) * Use on CDL reverse osmosis

FLEXIBLE HIGH PRESSURE



3/4"	66243
1"	6600400
1½"	6600500
1½"	66006099200
2"	661491

100 PSI and more (pressure) For pressure pumps

1/4" CLEAR THICK WALL		
3/4"	660030012001	
1"	660040012001	
1¼"	660050992001	
1½"	660060992001	
2"	66169	

Can be used with vacuum (50 to 60 PSI maximum) Maximum 24 inches of mercury.

ONLY AVAILABLE

GREEN FLEXIBLE



1"	620610
1¼"	620612
1½"	620615
2"	620620
3"	62030
4"	620640

1/4"POLYETHYLENE TUBING

*Price per foot



	1/4"POLYETHYLENE	
1/4"		661415
1/4"		661415

HOSES FOR FILTER PRESSES *Price per foot





6600210
6600110

5/8" High temperature high pressure

66285

RUBBER COUPLINGS AND CLAMPS



000	LITTOO
1½"	66094
1½"	669050
2"	669051
3"	669058
4"	669060

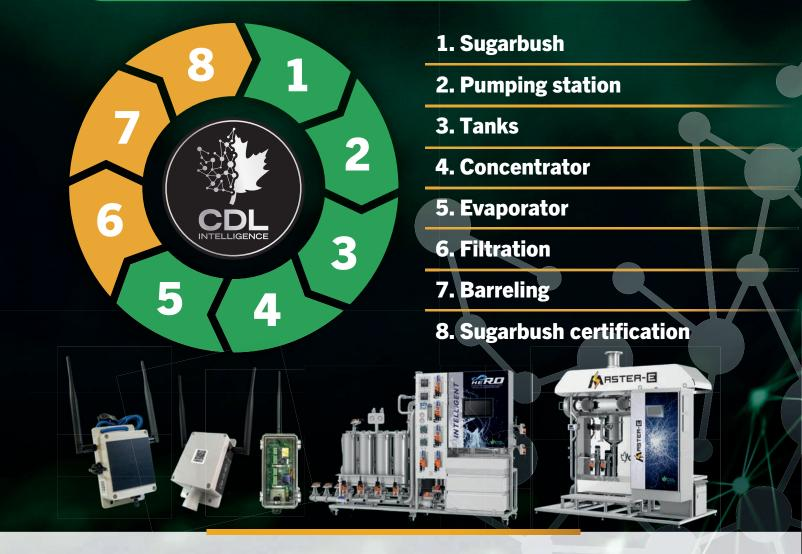
COUPLINGS



REDUCERS		
1½" x 1½"	66099	
2" x 1½"	66098	
4" x 2"	669054	
3" x 4"	669059	



4.0 Vision in Maple Syrup Production



Automate its sugarbush from the forest to the barrel... This is our ultimate goal here at CDL! This desire, called Vision 4.0, is already changing what the future of the maple industry will look like: a sugarbush that is 100% automated and remotely controlled.

Vision 4.0 wants to create a complete synergy by connecting all the steps for maple syrup production, from the sap collection in the forest to the drop of maple syrup in the barrel. For several years now, we are working to make this vision possible and available for our clients through a complete family of equipment as well as a unique and unequal remote management system.

At CDL, the remote management of your sugarbush is possible via the CDL Intelligence system. CDL Intelligence combines all the key steps of production in a single complete and user-friendly platform. This system is reliable, easy to use and install, and will allow you to make a quick return on investment. With the remote automatic update, our support team can intervene in real-time in case you need assistance. Create for maple producers by maple producers!

Your data are accessible in a couple of clicks but mostly, you can manage all your connected equipment with CDL Intelligence at your fingertips.

Step by step, vision 4.0 is becoming real at CDL by following the maple sap path: from the forest to the pumping station, passing through the tanks to the reverse osmosis, and now the boiling step with the arrival of the Master-E, our new 100% electric and automated evaporator. Labor saving as well as yield gains are present.

What is happening next at CDL? We are currently working on the last step to complete the Vision 4.0 which is the filtration and the automated and autonomous filling of the barrels. These steps are important for the certification of a Sugarbush 4.0. Keep your eyes open as it should come soon... because innovation is in our blood.

LET CDL INTELLIGENCE DO THE WORK FOR YOU!

The CDL Intelligence system gives you 24/7 real-time access to your sugarbush's key data so you can better understand your performance and ultimately boost your profitability.

Choosing CDL Intelligence means choosing a simple, reliable, and stable system that will help you:

- > Understand your sugarbush's situation in real time
- Make sure your pumping stations are working properly
- > Get the most out of your equipment
- > Take control remotely as soon as a problem arises
- > Save time and money









MAPLE SUGARING
MANAGEMENT SYSTEM

CDL Intelligence, a sugarhouse management system that allows the complete automation of systems and processes.

From surveillance to absolute control and automation of the systems of your sugaring operation, let CDL intelligence do the work for you!



Easy to install, easy to use



Quick return on investment

Boost production by at least 1/2 lb per tap while reducing labor costs



Automatic remote updates



CDL maintenance and technical service

HERE ARE THE FEATURES YOU'LL HAVE AT YOUR FINGERTIPS WHEN YOU CHOOSE A CDL INTELLIGENCE SYSTEM:

- Satellite overview of your sugarbush and tubing with a satellite map (KML/ GPS/GPX)
- > Detection of leaks and loss of vacuum in the sugarbush
- > Remote vacuum control and start/stop
- > Pumping station monitoring
- > Tank level monitoring
- > Remote valve and pump start/stop
- > Temperature-based vacuum and drive adjustment
- > Continuous flowmeter and Brix readings
- > Integrated communication with Intelligent RO
- > Support for multiple communication gateways (remote and not)
- > Remote cloud-based access from your computer, tablet or smartphone
- > Notifications on your smart phone or tablet
- > Day and night infrared camera surveillance
- > Automation of many repetitive daily tasks
- > Ability to have multiple users with different levels of control
- > Time and employee task management
- > Geolocation of employees in the woods
- > Control and protection module for pressure pumps
- > Control and protection for manual RO





Vacuum table



Interface overview



Station overview

WITH CDL INTELLIGENCE, **YOU ARE GAINING ACCESS** TO A RESPONSIVE, **USER-FRIENDLY** INTERFACE.

IT IS GUARANTEED TO MAKE LIFE EASIER, WHETHER OR NOT YOU'RE **TECH-SAVVY.**

- Data accessible anytime, from anywhere
- > Resolution adjusted for your computer, tablet, or smartphone
- > Simplified design for even more intuitive navigation







Our technology has been tried and tested for almost a decade.

Our sensors are automatically recharged by solar energy, so no battery changing required.


A	Vacuum sensor (single) Remotely measure the vacuum in one master line and see the ambient temperature in the woods. Batteries recharged by solar power.	SE100-V	С	Communication gateway V2 Ensures that information is transmitted between the wireless vacuum sensors and the control hub.	SG100-V2
	Vacuum sensor (double)		D	Qi wireless charger and AC/DC adaptor PG200 assy Induction charger for the portable gateway.	22201A
В	Remotely measure the vacuum in two master lines and see the ambient temperature in the woods. Batteries recharged by solar power.		Е	V2 antenna deportation kit (20 ft)	21072

INTERFACE

CDL Control base

Microcomputer required to run your CDL Intelligence system on your devices (computer, tablet, smartphone).





PUMPING STATION


PUMP SAFETY MODULE



Avoid losses and be notified if a problem arises.

Safety box for local booster water pump only* 521252
Safety box for local booster water pump + monitoring* 521256

A safety module is also available on request if required to operate at higher pressure. Find out more from our experts.



ESSENTIAL FOR YOUR WATER PUMPS PROTECTION

This device allows you to stop and start a water pump, which can be connected or not to the CDL Intelligence maple sugaring management system.

By adding a tank level sensor, you can start or stop your pump according to predefined level percentages.

Linked with CDL Intelligence, the system will send an alert on your cell phone if a problem occurs.

Operator is also able to consult remotely the status of any pump systems.

- > Waterproof plastic enclosure
- > 110V power supply
- > 1/4" MIPT pressure probe included (to be installed on the discharge line)

TESTIMONIAL

Over the years, we've had several problems with backflow and mechanical pumps burning out in the spring. The CDL pump safety module quickly lets us know about backup and pressure issues by sending a notification to our phones if the pressure is too high or too low. It lets us diagnose the problem right away and saves us a lot of time and money. It even let me fix a major underground break last year. It paid for itself within a year, and I've installed them in each of my 8 pumping stations.»

- Maxime Poulin,

GOLD SUGAR BUSH INC. - Seboomook Lake, Maine - 92,000 taps

Tank level sensor

See the levels of sap or concentrate remotely, in real time. You can also receive alerts when the water or concentrate reaches a certain level.

SA100-HT

Tank level sensor holder

Allows you to mount your tank level sensor at the correct distance from the tank walls for a better reading.

21120

Multifonction controller (in/out)

Includes two inputs and two outputs. Allows the modulation of valves and/or dry contact (starter)

New and ultra-compact design. Works with Wisemesh only.

SE200-M2

Tank level sensor kit with probes

Provides automatic control of pressure pumps.

66551

Communication module

Can be added to the phase converter for LENZE vacuum pumps to manage RPM based on the outdoor temperature.

21206



^{*} Works at pressures between 0 and 232 psi.

PUMPING STATION (CONTINUED)

NANO CDL cellular surveillance system

With the NANO CDL cellular surveillance system, control your vacuum pump remotely through your smart cell phone.



Compatible with every 120 Volts AC vacuum pumps. Possibility to add a 24 Volt AC relay for other types of pumps.

The NANO CDL system can manage:

- > Start/Stop pump
 - > Manual
 - > Temperature activation
- > Outside temperature readout with calibration at 32°F and 212°F for better accuracy.
- > Real time vacuum readout
- > Tank level warning and automatic turn off
- > Automatic and off-site program updates
- > ITF network
- Requires cellular coverage by one of these suppliers:
 - > Canada: Rogers, Bell, Telus
 - > USA: AT&T, T-Mobile

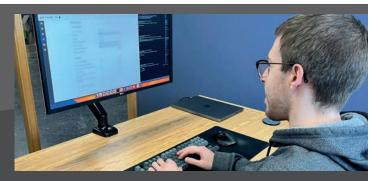
About the app.:

- > Android or Apple
- > Can manage one or many NANO CDL
- > Operation and configuration easy to manage
- > Notifications on your smart phone
- > Multi-users with 3 different access levels
 - > Visualize: To see information and receive alarms
 - > Control: Visualize + modify and control parameters
 - > Admin: Control + manage users

21090-NANO

Check on the packages offered by CDL!

Remote support and installation services throughout the USA and Canada for peace of mind.





PUMPING STATION (CONTINUED)

FLOWMETERS

CDL ULTRASONIC FLOWMETER

- > To measure flow per minute and the total quantity of liquid. Works positively and negatively. Possibility to reset to zero.
- Important: This type of flowmeter cannot be used on the outlets of vaccum extractors. Ideally, these flowmeters should be used at the outlet of a vacuumless transfer pump.
- > Maximum pressure 150 psi.
- > Easily connects to the CDL Intelligence system (monitoring).

1" RS-485 MESH 210100U 1-1/2" RS-485 MESH 210150U 2" RS-485 MESH 210200U 3" RS-485 MESH 210300U

CDL ROTARY FLOWMETER

- > To measure flow per minute and the total quantity of liquid. Works positively only. (installation of a check valve is recommended. Possibility to reset to zero.
- > Recommended for applications under vacuum (ex: coming out of an extractor). Works on 24 volt with a transformer included. Maximum pressure 150 psi.
- > Easily connects to the CDL Intelligence system (monitoring).

1" RS-485 MESH 2.5 - 79 GPM	210100
1-1/2" RS-485 MESH 6.5-225 GPM	210150
2" RS-485 MESH 10.5-357 GPM	210200
3" RS-485 MESH 24-739 GPM	210300



MOTORIZED VALVES

Use the CDL Intelligence system to remotely control tank drainage valves, discharge tubing, and extractors in remote pumping stations.

120 V ON/OFF 1-1/2" ferrule	668408S
120 V ON/OFF 2" ferrule	668409S
120 V ON/OFF 2-1/2" ferrule	668410S
120 V ON/OFF 3" ferrule	668411S
120 V ON/OFF 4" ferrule	668412S



4.0 MEGAPIXEL PAN & TILT WIRELESS IP CAMERA

MONITOR EASILY AND REMOTELY KEY OPERATIONS OF YOUR SUGARBUSH.



AFFORDABLE, STYLISH, INTUITIVE, AND EASY SET UP!

Unpack, install and configure your camera YOURSELF without any technician in LESS THAN 5 MINUTES. Thanks to the integrated step-by-step voice assistant!

Operates using the CDL Intelligence app.

- > Very good value for money
- > Easy to install
- > Day and night vision covering up to 33 feet
- > Remotely tiltable panoramic field: wide angle over 355 degrees horizontally and 120 degrees vertically
- > Programming of 16 predefined positions
- > 13 infrared LED lights
- > Works with either ethernet or 2.4/5GHz Dual-Band WiFi networks



PUMPING STATION (CONTINUED)



VACUUM REGULATING MODULATING VALVE

CDL MONITORING SYSTEM OPTION FOR REMOTE VACUUM MODULATION

ADVANTAGES:

- Improve vacuum management to prevent premature mainline freezing when temperature are close to 0 °C
- > Energy saving when the system is frozen or during the night when the sap is running very little
- > Better vacuum management. Can allow quicker sap flow at the beginning of the day for systems that are not tight

668409

Vacuum regulator and plumbing not included.



EMPLOYEE MANAGEMENT MODULE

MANPOWER MANAGEMENT OF YOUR SUGARING BUSINESS CAN NOW BE DONE WITH THE CDL INTELLIGENCE SYSTEM!

FROM THE WEB INTERFACE, THE SYSTEM ADMINISTRATOR CAN:

- > Multi-user management, with different levels of access:
 - > Visualization of cameras
 - > Equipment control
 - > Access to production reports
 - > Access controlled by employees

> Build personalized reports on employee tasks, for example:

- > Who did the work
- > Date the work was done
- > Time spent on the task
- > Apply filters on employees, the type of work, the period, etc.

> Build timecard reports

- > Filter by employee or period
- > Simplify pay management by getting the time for each employee for a period

> Detailed view of timecards

- > Day by day time entries detailed by type of task
- > Filter per period

FROM THE MOBILE APP:

- > Log employee displacements
- > Time card: Start/stop the stopwatch and possibility to specify the task



THIS BRAND NEW MODULE CAN MANAGE THE DAILY ROUTINE FOR YOU. FOR MORE DETAILS, CALL YOUR CDL SALES REPRESENTATIVE.



FIND OUT MORE ABOUT OUR EXPERIENCED TELECOMMUNICATION INSTALLATION PARTNERS FOR:

- > Installation of the CDL intelligence system
- Sale, installation and configuration of computer systems
- > Sale of fiber optic systems
- > Sale and installation of cameras
- > Telecommunication by antennas
- > Automation
- Networking

HORIZONTAL EXTRACTORS WITH SUBMERSIBLE PUMP

ADVANTAGES

- > No sap-return in the 5/16" tubing;
- > High quality submersible pump;
- > Pump adapted to pump up water;
- > No air in the tubing system while extracting sap;
- > Solves the sap extraction problems caused by pumping at high vacuum;
- > No float, extremely reliable;
- > Straight sap entry;
- > Pump within or outside of the pumping station (2 available options);
- > Now pre-tapped to receive the self-cleaning sprinkler in option 72000201
- > On request configuration to pump within the pumping station or outside

		INLETS	CAPACITY AT 27" HG	
18" x 48"	1/2 HP	10 x 2"	3 500 taps	204820ES
18" x 48" 🐴	1 x 2 HP Low pressure	10 x 2"	12 500 taps	204820ES2LP
18" x 48" 🐴	2 x 2 HP Low pressure	10 x 2"	25 000 taps	204820ES2DLP
18" x 60" 🐴	3 x 2 HP Low pressure	10 x 2"	37 500 taps	206020ES3LP
18" x 60" 🐴	4 x 2 HP Low pressure	10 x 2"	50 000 taps	206020ES4LP

Pressure gauge not included



The electrical box may differ from picture.

The specified measurement is the distance between the base of the extractor and the center of water entry.

ALSO AVAILABLE IN 3 PHASES 208V, 460V AND 575V (CANADA ONLY).



52 | EXTRACTORS 2024

LOW HORIZONTAL EXTRACTORS

ADVANTAGES

- > Very low (only 24" from the ground);
- No sap-return in the 5/16";
- High quality submersible pump;
- Pump adapted to pump up water;
- No air in the tubing system while extracting sap;
- Solves the sap extraction problems caused by pumping at high vacuum.
- Highly reliable, floatless design;
- > Angled sap entry;
- Now pre-tapped to receive the self-cleaning sprinkler in option - 72000201
- > Drains with a check valve so it empties by itself 662482



The electrical box may differ from picture.

		INLETS	CAPACITY AT 27" HG	
12" x 24"	1/2 HP (120V)	6 x 1"	2 400 taps	1224ES
18" x 36"	1/2 HP (240V)	8 x 1-1/2"	3 500 taps	1836ES
18" x 36" 🐴	1-1/2 HP	8 x 1-1/2"	7 500 taps	1836ES15
18" x 48" 🔨	1 x 2 HP Low pressure	8 x 2"	12 500 taps	2048ES2LP
18" x 48" 🛕	2 x 2 HP Low pressure	8 x 2"	25 000 taps	2048ES2DLP

Pressure gauge not included



Submersible conversion kits available.

: ALSO AVAILABLE IN 3 PHASES 208V, 460V AND 575V (CANADA ONLY).

HORIZONTAL EXTRACTORS WITH 2-SPEED SUBMERSIBLE PUMP

ALLOWS GREATER FLEXIBILITY AND SPEED OF PUMP OUTS FOLLOWING DIFFERENT SAP FLOWS. THIS AVOIDS LOSSES AND OVERFLOWS LINKED TO UNPREDICTABLE BURSTS OF SAP IN THE EVENT OF FREEZE-THAW CYCLE OR **EXCESSIVE SAP RUNS.**

ADVANTAGES

- Better management of small flows
- Very low (only 36" from the ground)
- > High quality submersible pump
- No air supply into the tubing system while extracting sap.
- > Solves the sap extraction problems caused by pumping at high vacuum, avoiding sap-returns in the 5/16".
- > Highly reliable, floatless design.
- Angled sap entry
- > Now pre-tapped to receive the self-cleaning sprinkler in option 72000201
- > Drains with a check valve so it empties by itself 662482

		INLETS	Capacity at 27" HG	
18" x 36"	1 x 1,5 HP (240V)	8 x 1-1/2"	7 500 taps	1836ES15-1DW
18" x 36"	2 x 1,5 HP (240V)	8 x 1-1/2"	15 000 taps	1836ES15-2DW



EXTRACTOR GRID

ADVANTAGES

- Made of stainless steel
- Very strong
- > Can be installed on extractors already in place.

The grids are designed to hold ice, wood shavings or plastic and it prevents them from getting in the pump and damage it.

> 18" x 36" 18" x 48" 18" x 60" 7200098A 7200099A 7200089A



ALL THE SUBMERSIBLE EXTRACTORS WITH 18" DIAMETER RESERVOIRS ARE NOW PRE-TAPPED TO BE ABLE TO INSTALL THE CDL SELF-CLEANING SPRINKLER KIT!



360° cleaning efficiency



Sprinkler kit for pre-tapped extractors

72000201

Sprinkler kit for untapped extractors (old generation) or extractors from other manufacturers.

72000200

Contact our specialists for more details! Assembly required.

* Requires external pump and plumbing (not included).

VERTICAL EXTRACTORS WITH SUBMERSIBLE PUMP

ADVANTAGES

- Opening on top for easy cleaning;
- > No sap-return in the 5/16" tubing;
- High quality submersible pump;
- No float, extremely reliable;
- No air in the tubing system while extracting sap;
- Solves the sap extraction problems caused by pumping at high vacuum.

		Without manifold (Not drilled)	With manifold (Not drilled)	With manifold (Pre-drilled)*
18" x 40"	1/2 HP	2036ES	203608ES-NP	203608ES
18" x 40"	1-1/2 HP	2036ES2 With converter	203608ES2-NP	203608ES2
18" x 40"	2 x 1/2 HP	2036ESD	203608ESD-NP	203608ESD
18" x 40"	2 x 1-1/2 HP	2036ES2D With converter	203608ES2D-NP	203608ES2D





The electrical box may differ from picture. The specified measurement is the distance between the base of the extractor and the center of water entry.



^{*} Now pre-tapped to receive the self-cleaning sprinkler in option – 72000201

54 | EXTRACTORS 2024

MECHANICAL EXTRACTORS



INLETS

12" x 12" 4 x 1-1/2" 750 taps

121208



INLETS

x 18" 4 x 1-1/2" 2 x 1"

3 000 taps

121808



INLETS

12" x 24" 8 x 1-1/2" 4 000 taps

122408

The specified measurement is the distance between the base of the extractor and the center of water entry.



ADVANTAGES

- > Quick evacuation of the sap;
- > No-maintenance mechanism;
- > Stainless steel float;
- > Openings at both extremities for easy cleaning;
- > Non bonded, dismountable cylinder.
- > Straight entry into the manifold;
- > Now pre-tapped to receive the self-cleaning sprinkler in option 72000201

INLETS

18" x 24" Manifol

Manifold 12" x 26 low

8 x 1-1/2"

12 000 taps

202612

Pressure gauge not included



HIGH VACUUM MOISTURE TRAP



Designed for high vacuum, this moisture trap captures water particules in the air that are not normally retained by conventional traps. It offers better protection for your pumps than other models on the market.



CDL 3" high vacuum moisture trap mechanical/electrical

MOISTURE TRAPS

710607

THICK WALL







A	CDL 2" moisture Trap	6610508
D	CDL 3" moisture Trap	710605
D	Electric option	667282

REPAIR PARTS





Ask our experts to drill additional holes at low cost.



VACUUM PROTECTION VALVE





The vacuum protection valve safely prevents sap overflow in your moisture trap or your vacuum pump without shutting vacuum down.

668411

Battery option for autonomy in the event of a power failure

676384

VACUUM BOOSTER TANKS



HORIZONTAL

722408

722412

723612

723618

COL
Consumer source included
Pressure gauge included

VERT	ICAL
12" x 18"	721218
12" x 24"	721224

SAP LIFTERS

8" x 24"

12" x 24"

12" x 36"

18" x 36"





Simple sap filter

300 taps

73015

THE NEW OPTION TO SOLVE FREEZING, MECHANICAL AND LEAK PROBLEMS IN A REVERSE SLOPE APPLICATION.

- Different models available depending on the type of power supply and the elevation of the terrain.
- Designed without leaks for high vacuum.
- Electric or propane heating depending on the model.
- 100% insulated gray plastic shelter of superior quality for weather resistant function.
- Small access door for visual inspection and large access door for maintenance or washing.
- Shelter floor with slight slope and bottom drain
- Adjustable ventilation hatches
- Reversible mainline entrance
- Horizontal blue PVC tank with stainless steel legs and transparent covers for better durability and vision of the water level
- Stainless steel hardware and quick connections



AVAILABLE MODELS:



12 V solar model

200 to 700 taps*. Heating with a safe propane pilot (propane tank not included).

73800012V1P



Heating with a ceramic heating element (75W 220-240V).



From 300 to 1 000 taps*

1 pump

7380002301P

From 600 to 2 000 taps*

2 pumps

7380002302P

From 275 to 875 taps* 2 pumps

280 GPH in series 7380002302P-HP





From 1 000 to 2 400 taps* 1 pump

0,5 HP 230V 7380002301P-HP

^{*} Depending on your application, height, vacuum level and model chosen.



738120



RAISED SUPPORT FOR SAP ELEVATOR

THINK OF A
RAISED SUPPORT
TO PREVENT THE
SAP ELEVATOR
FROM ENDING IN
THE SNOW IN
SPRING
(NOT INCLUDED).





bit.ly/cdlvideos





BENEFIT FROM THE SAME FEATURES AS OTHER MODELS WITH A GREATER CAPACITY AND A HIGHER MAXIMUM ELEVATION LEVEL!

- Ideal for 1 000 to 2 400 taps*
- 1x 0.5 HP 230V pump
- Maximum elevation capacity is 50 feet high with a 1/2 hose that is up to 100 feet long.

7380002301P-HP

* Depending on your application, height, vacuum level and model chosen.



Combine your sap lifter kit with the CDL stand! Its fully bolted aluminum design with stainless steel reinforcements gives you a total of 6 adjustments from 8 to 38 inches high.

This is the simple, robust and economical solution to keep your CDL high vacuum sap elevator out of the snow while saving you a lot of time.

TESTIMONIAL

I use the sap lifter throughout the entire season for my 400 taps where it's harder to get sap because of the incline. I enjoy working with my elevator. It doesn't freeze, it's easy to use, and it only needs propane for heating. Plus, its submersible pump barely lowers my vacuum compared to my old model, which backed up all my front lines.

I used to have to go check my lifter every morning to make sure it wasn't flooded. Now I don't have to go as often. I just have to go when I have a minute to make sure there's enough propane.

The much more efficient system means I save time and money every spring. For me, this investment was a must-have as soon as it was put on the market and I don't regret it one bit. I've been using it for three springs now.»

Annick Godbout

FERME F.A. GODBOUT INC. - Saint-Gervais, Quebec - 5 000 taps

CHOOSE A HIGH VACUUM PUMP: THE BEST INVESTMENT FOR YOUR BUSINESS!

WE DID THE MATH!

- > Go from 25 to 29"Hg of vacuum and increase production by 20%
- > Go from 3,5 to 4,2 lb per tap gives:
 - + \$9 625 (\$7 000 USD) of revenue / year for 5,000 taps
 - + \$19 200 (\$14 000 USD) of revenue / year for 10,000 taps
 - + \$57 750 (\$42 000 USD) of revenue / year for 30,000 taps

A 1 YEAR RETURN ON YOUR INVESTMENT!

CDL HIGH PERFORMANCE VANE VACUUM PUMP





DESIGNED FOR UP TO 29,9" HG!

Available from 0.5HP to 10HP, single or 3 phase motor

Available in 208-460V, 240V and 575V (Canada only)

ADVANTAGES

- > Compact and quiet
- > Very low maintenance
- > Very reliable
- > High performance
- > Competitive pricing

SCAN TO SEE THE VIDEO bit.ly/cdlvideos



Contact your CDL sales representative to find out which pump is right for you!

0.5 HP 120/240V	1PH	(250 taps)	58006G40.5HP
1 HP 120/240V * Plug in model includes electric cor	1PH rd and ma	(650 taps) le plug.	58020G41HP*
1 HP 208-460V	3PH	(650 taps)	58020G11HP
1 HP 575V (Canada only)	3PH	(650 taps)	58020G51HP
1.5 HP 575V (Canada only)	3PH	(1 200 taps)	58031G51.5HP
1.5 HP 208-460V	3PH	(1 200 taps)	58031G11.5HP
2 HP 208-460V	3PH	(1 700 taps)	58041G12HP
2 HP 240V	1PH	(1 700 taps)	58041G42HP
2 HP 575V (Canada only)	3PH	(1 700 taps)	58041G52HP
3 HP 208-460V	3PH	(2 300 taps)	58064G13HP
3 HP 240V	1PH	(2 300 taps)	58064G43HP
3 HP 575V (Canada only)	3PH	(2 300 taps)	58064G53HP
5 HP 208-460V	3PH	(4 000 taps)	58101G15HP
5 HP 240V	1PH	(4 000 taps)	58101G45HP
5 HP 575V (Canada only)	3PH	(4 000 taps)	58101G55HP
7.5 HP 208-460V	3PH	(6 300 taps)	58160G17.5HP
7.5 HP 240V	1PH	(6 300 taps)	58160G47.5HP
7.5 HP 575V (Canada only)	3PH	(6 300 taps)	58160G57.5HP
7.5 HP 208-460V	3PH	(8 000 taps)	58200G17.5HP
7.5 HP 575V (Canada only)	3PH	(8 000 taps)	58200G57.5HP
10 HP 575V (Canada only)	3PH	(10 000 taps)	58250G510HP
10 HP 208-460V	3PH	(10 000 taps)	58250G110HP
10 HP 208-460V * Available upon request.	3PH	(11 700 taps)	58300G110HP*
15 HP 208-460V	3PH	(11 700 taps)	58300G115HP



Best quality-price ratio on the market!

- High performing and stable
- Allows you to reach high vacuum: 29.9" Hg.
- 100% oil-free pump entirely made of aluminum with a design compliant with regulatory hygiene principles, for risk-free food safety.
- Air cooled without oil or water allowing it to operate at low vacuum without damaging the pump.
- Installation possible near waterways due to the absence of oil, and therefore possible spills
- No friction, which minimizes the amperage required for constant efficiency.
- Robust dry screw principle and very resistant to the ingestion of liquids, even maple sap.
- High tolerance to water vapor (humidity). Installation of a humidity trap with ON/OFF shutdown strongly suggested to shut down the pump as needed.
- Simplicity of installation and operation
- Reduced maintenance requirements
- Reduced noise level, quiet operation without humming or high-pitched noise
- Three-phase motor 230/460 Volts.



2HP 230V 1PH, 230V 3PH or 460V 3PH	57065G12HP
3HP 230V 1PH, 230V 3PH or 460V 3PH	57100G13HP
4HP 230V 1PH, 230V 3PH or 460V 3PH	57160G14HP
5.5HP 230V 1PH, 230V 3PH or 460V 3PH	57200G15.5HP

	DRIVE		
PUMP	1-phase (230V) 3-phase (230V)		3-phase (460V)
57065G12HP	6611	66112DA	
57100G13HP	66113DA		66113DA-460
57160G14HP	66115DA		66129DA-460
57200G15.5HP	66129DA 66115DA		66129DA-460

CDL HIGH VACUUM PUMP WITH GAS MOTOR



100% CDL ASSEMBLY

INCLUDES

- > High vacuum CDL pump
- > Electric starter
- > Battery
- > Honda gas motor
- > Steel platform

5 HP assembled (less than 1 800 taps) 58041GG5HP

9 HP assembled (less than 3 000 taps) 58064GG9HP

ADJUSTABLE CART FOR CDL AND AIRTECH (L-SERIES) VACUUM PUMPS



Available options :

Adjustable cart for CDL and Airtech vacuum pump 5 HP to 10 HP

6660200

Board for control panel

6660200PA


Plumbing not included.

Moisture trap support

6660200SU



CDL cdlinc.ca | cdlusa.com



ADVANTAGES

- > Pumps up to 22" Hg (A-B-C) and 28" Hg (D);
- > Works without a sap extractor;
- > Easy to use and very compact;
- > Liquid won't damage the pump;
- > Can run dry without problem.

Inline filter required to prevent ice from going in the pump. See page 79.

Note: These pumps must be protected from freezing.



Replacement diaphragm

G500SK-13

A	Single diaphragm vacuum pump (electric)	Up to 400 taps	669512
	Double diaphragm vacuum pump (electric)	Up to 800 taps	669514
В	24 VDC double diaphragm pump Minimum of 12 hours of operation when used with 2x 12V DC 60 amp batteries. Batteries not included.	Up to 700 taps	669520
С	24 VDC electric diaphragm pump Minimum 20 hours operation on 2 12VDC 60-amp hour batteries. Battery not included.	Up to 400 taps	669510
D	4 diaphragm pump (electric)	Up to 1 800 taps	669660

2 STAGE LIQUID RING CDL PUMPS

ADVANTAGES

- > Up to 28 Hg
- > No mechanical friction inside the pump.
- > The circulation of water around the rotor creates vacuum
- > Maintenance free
- > Ideal for use in a heated room (cannot freeze)

5 HP 208/460V	3PH	(4 000 taps)	5845008G15HP
5 HP 230V	1PH	(4 000 taps)	5845008G45HP
5 HP 575V (Canada only)	3PH	(4 000 taps)	5845008G55HP
7.5 HP 208/460V	3PH	(6 000 taps)	5845311G17.5HP
7.5 HP 230V	1PH	(6 000 taps)	5845311G47.5HP
7.5 HP 575V (Canada only)	3PH	(6 000 taps)	5845311G57.5HP
10 HP 208/460V	3PH	(8 000 taps)	5845316G110HP
10 HP 230V	1PH	(8 000 taps)	5845316G410HP
10 HP 575V (Canada only)	3PH	(8 000 taps)	5845316G510HP

PROVEN RELIABILITY

FOR OVER 40 YEARS!



575V

PHASE CONVERTERS

Factory preprogrammed

Available on 550V. (Canada only)



*	230V	> 208V	CONVERTERS	
**	460V	CONVI	ERTERS	

	CUNVERTER	DRIVE
1.5 HP	66111DA*	-
2 HP	66112DA*	-
3 HP	66113DA*	-
3 HP	66113DA-460**	-
5 HP	66115DA*	-
7.5 HP	66129DA*	-
10 HP	66118DA*	66115DA*
15 HP	66015DA*	66129DA*
20 HP	66120DA*	66118DA*

3 PHASE



OIL FOR RECLAIMERS



High vacuum oil, 18,9 L Grade 32

663532

Oil recommanded by



VACUUM OIL FOR VANE PUMPS



Vacuum oil, 10 L Grade 60 Ideal for DeLaval pump

Without reclaimer

663549

Oil recommanded by



AUTOMATIC STARTERS



			CANADA ONLY
1 & 2 HP	-	66573	-
1.5 HP	66574	-	-
3 HP	-	66571	66590
5 HP	-	66562	66595
7.5 HP	-	66561	66588
10 HP	-	66563	66569

120V

230V

AUTOMATIC STARTERS







A	Temperature controlled automatic starter	669375
В	Manual adjustment kit for converter	68100

C Vacuum transmitter probe GRD1632

VACUUM REGULATOR



721212

HIGH VACUUM OIL FOR AIRTECH AND CDL VANE PUMPS

Vane pump oil ISO 22 3.78 L

6635378

663520



Vane pump oil 22 20 L

Oil recommanded by



Screw pump oil Airtech VCX, 1 L

68AT03000





CDL cdlinc.ca | cdlusa.com

GAUGES







DIGITAL VACUUM

B

GOULD PUMPS NPE SERIES

1 st

1 st

1 st

1 st

1 st

2 st

2 st

3 st

3 st

3 st

669003

669000

669001

669006

669007

669020

669021

669015

669024

669022

669042

3/4 HP

1 HP

2 HP

3 HP

2 HP

3 HP

5 HP

2 HP

3 HP

5 HP

1-1/2 HP



PRESSURE C



GLYCERIN PRESSION

D

A	Vacuum	2,5" 0-30 HG SS	64011SS
		4" 0-30 HG SS 3 % precision	66120SS
В	Digital vacuum	0-30 HG	64019
С	Pressure	2,5" 0-100 PSI SS bottom outlet	64010SS

Glycerin pressure

2,5" 0-100 PSI SS rear outlet	663331SS
2,5" 0-200 PSI SS rear outlet	663349SS
2,5" 0-600 PSI SS rear outlet	663337SS
2,5" 0-1 000 PSI SS bottom outlet	64014SS

PRESSURE PUMPS (VACUUM)



220V OTHER VOLTAGES AVAILABLE UPON REQUEST

1 st :
Water inlet 11/4"
Water outlet 1"
40 GPM

2 st : Water inlet 11/2' Water outlet 11/4" 80 GPM

3 st : Water inlet 2" Water outlet 11/2" 120 GPM

Up to 67 PSI. Call one of our experts to determine the speed and power of your pump.



with a separate bearing at each stage will reduce pressure loss

POMPCO PUMPS PXP SERIES - 230V 1 PHASE

6 GPM	1 HP	66PXP06G41HP-1	25 GPM	1 HP	66PXP25G41HP-1
10 GPM	1 HP	66PXP10G41HP-1	25 GPM	2 HP	66PXP25G42HP-1
10 GPM	2 HP	66PXP10G42HP-1	25 GPM	3 HP	66PXP25G43HP-1
10 GPM	3 HP	66PXP10G43HP-1	35 GPM	2 HP	66PXP35G42HP-1
15 GPM	1 HP	66PXP15G41HP-1	35 GPM	3 HP	66PXP35G43HP-1
15 GPM	2 HP	66PXP15G42HP-1	35 GPM	5 HP	66PXP35G45HP-1
15 GPM	3 HP	66PXP15G43HP-1	50 GPM	3 HP	66PXP50G43HP-1

OTHER VOLTAGES AVAILABLE PLEASE CONTACT YOUR CDL STORE



Goulds pumps also available. Contact us for more details.



66PXP50G45HP-1

50 GPM 5 HP

2024 CDL VERTICAL SILOS | 63





CDL VERTICAL SILOS

SPECIFICALLY DESIGNED FOR SUGARING NEEDS

- Superior quality, CDL fabrication in brushed stainless steel
- Reinforced urethane insulated base with anchor points
- Sloped bottom for complete drainage
- Available in several sizes

		CAPACITY	
DIAMETER	HEIGHT	(US gal.)	(IMP gal.)
8 FEET	7,5 FEET	2 650	2 210
8 FEET	10 FEET	3 570	2 975
8 FEET	12,5 FEET	4 520	3 765
8 FEET	15 FEET	5 465	4 550
8 FEET	20 FEET	7 325	6 100
8 FEET	25 FEET	9 200	7 660
12 FEET	10 FEET	8 050	6 700
12 FEET	15 FEET	12 255	10 200
12 FEET	20 FEET	16 480	13 720
12 FEET	25 FEET	20 730	17 260



12 FEET 30 FEET 24 800 20 650

54 | CDL TRANSPORT TANKS 2024

CDL TRANSPORT TANKS



NEW LINE OF TRANSPORT TANKS

Available in five different sizes to suit all your needs!

SPECIALLY DESIGNED FOR MAPLE SUGARING NEEDS!

- Robust construction in grade 304 stainless steel with brushed finish.
- Domed ends and reinforced structure which increases the overall strength of the tank.

INCLUDED:

- > 1x 3" inlet > 1x 3" outlet > Lifting anchors
- > 8" inspection hole on the 500 gallons
- > 24" inspection hole for the 1100, 2200, 3200 and 4100 gal.
- > Anti-wave separation for the 1100, 2200, 3200 et 4100 gal.

AVAILABLE OPTIONS:

- > Visual water level > Single wash ball
- > Ladder > Double wash ball
- > Graduated ruler > Triple wash ball

TRANSPORTING YOUR WATER FROM ONE SITE TO ANOTHER HAS NEVER BEEN EASIER AND SAFER!

		INSPECTION HOLE	ANTI-WAVE SEPARATION	
550 US Gal.	458 IMP Gal.	8"		66TR550
1 100 US Gal.	916 IMP Gal.	24"		66TR1100
2 200 US Gal.	1 832 IMP Gal.	24"		66TR2200
3 200 US Gal.	2 665 IMP Gal.	24"		66TR3200
4 100 US Gal.	3 414 IMP Gal.	24"	Ø	66TR4100



ROUND BOTTOM TANKS SMALL AND LARGE CAPACITY

MORE THAN 125 SIZES AVAILABLE FROM 50 to 7 500 gallons.

Complete listing on our website



ADVANTAGES

- > Food grade and strong high quality welds allow complete sanitizing;
- > Made of bright 304 stainless steel.

Personalize your tank!
Contact us for more information.

TRANSPORT TANK FOR ATV

CDL transport tank specially designed for ATVs

75 gallons capacity

66TR075

STRONG STAINLESS STEEL DESIGN



EXTRACTOR SUPPORTS


SUPPORT KITS

2' wide	672078
3' wide	672079
4' wide	672080
5' wide	672081
6' wide	6720821
7' wide	672082

All of our extractor supports can be adjusted to the desired depth.

Stainless steel

Elevated 6" for easier plumbing





TANK WASHER WITH REMOTE CONTROL

Innovative feature!

Labor-saving automated tank washing

Several sizes available.
Contact your CDL sales representative!

SCAN TO SEE THE VIDEO





PLUGS



TANK LEVEL CONTROL



6' level control for CDL tanks

73500-6

ADVANTAGES

- > The CDL tank level controls are made entirely of stainless steel;
- In addition, you can very quickly and easily adjust the desired sap level where the pump will start;
- > The solidity of CDL controls prevent breakage caused by ice.

UNIVERSAL MIXER AND STAINLESS STEEL SUPPORT



Universal mixer for 4', 5', 6' and 7' wide tank

6792034

Adjustable stainless steel support. 1/2 HP motor at 30 RPM, 115 Volts with 10' electric cord.

Note: a cut in length may be required to adjust the height. Prices are available upon request.

3"

ADAPTORS



1/2"	RA5012
3/4"	RA5032P
1"	RA5034P
1-1/4"	RA5036P
1-1/2"	RA50309P
2"	RA5042P

FOR PLASTIC TANKS

FOR STAINLESS STEEL TANKS



1-1/4"	668673
1-1/4"	66867
2"	668672

cdlinc.ca | cdlusa.com



RA5454P



HORIZONTAL PLASTIC TANKS

US GALLONS	DIAMETER X HEIGHT	LID SIZE	OUTLET	
35	20" x 23" x 29"	5"	3/4"	HOR035
55	23" x 26" x 34"	5"	3/4"	HOR055
65	23" x 27" x 43"	5"	3/4"	HOR065
125	32" x 35" x 42"	8"	2"	H0R125
225	38" x 41" x 49"	8"	2"	H0R225
325	38" x 43" x 68"	16"	2"	H0R325
425	49" x 54" x 60"	16"	2"	HOR425
525	49" x 54" x 71"	16"	2"	HOR525
725	49" x 54" 101"	16"	2"	HOR725
1 025	49" x 54" x 139"	16"	2"	H0R102
1 625	63" x 68" x 139"	16"	2"	H01625



Elliptical tanks also available

Ask your representative!

Adaptors and level indicator included.
Galvanized bands not included.

SPECIAL APPLICATION







PCO tank Available sizes: 30 to 300 US gallons.

TANKS - VARIOUS MODELS







SPE300



0. 2.100

B

	US GALLONS	WIDTH X HEIGHT X LENGTH	LID SIZE	OUTLET	
	210	51" x 39" x 28"	8"	2"	PUP210
Α	325	62" x 49" x 33"	8"	2"	PUP325
	425	65" x 49" x 39"	8"	2"	PUP425
D	300	29" x 49" x 62"	16"	1-1/4"	SPE300
D	400	29" x 71" x 66"	16"	1-1/4"	SPE400



VERTICAL PLASTIC TANKS

US GALLONS	DIAMETER X HEIGHT		
	LARGE	R BASE	
100	28" x 43"		VER100
305	46" x 50"		VER305
550	67" x 42"		VER550
1 100	87" x 53"		VE1100
1 550	87" x 67"		VE1550
1 700	87" x 74"		VE1700
2 100	87" x 89"		VE2100
2 500	95" x 91"		VE2500
3 000	95" x 109"		VE3000
	SMALLE	ER BASE	
25	18" x 29"		SPS025
50	18" x 53"		SPS050
65	23" x 43"		SPS065
75	23" x 49"		SPS075
105	23" x 63"		SPS105
165	31" x 56"		SPS165
200	30" x 72"		SPS200
250	30" x 89"		SPS250
300	36" x 79"		SPS300
500	48" x 73"		SPS500
750	48" x 103"		SPS750
1 000	64" x 80"		SP1000
1 500	64" x 116"		SP1500

TANK STRAINER BASKETS



For 5" cover	STBA05
For 8" cover	STBA08
For 12" cover	STBA12
For 16" cover	STBA16

REPLACEMENT LIDS AND COLLARS

16" solid, non-ventilated cover	LIDP16S
16" ventilated, requires central cover	LIDP16
5" ventilated, for center of 16" cover	LIDPV5
8" solid, non-ventilated cover	LIDP08
5" ventilated 16" cover	LIDP05
8" threaded replacement collar	C0L008
12" threaded replacement collar	COL012

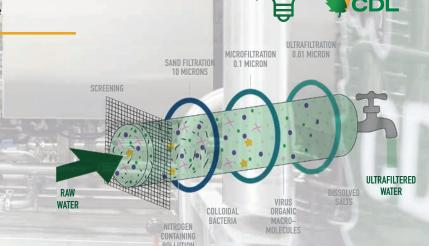


68 | ULTRAFILTRATION 2024

ULTRAFILTRATION

CDL quality standards and simplified operations

- · Designed and made for very fine filtration of maple sap, birch sap and concentrate
- Eliminates bacteria, yeast and other organic particles from liquids
- Improves sap and concentrate preservation time
- Eliminates all bacterias and yeast present in the sap;
- Increases preservation time of sap and concentrate at room temperature;
- Reduces sap waste after long distance transport;
- · Produces pure and clear sap;
- Essential for maple syrup producers that want to bottle maple sap;
- Can be used to prevent production of stringy maple syrup when the days are warm during or at the end of the season.



INNOVATION



GLASS BEAD FILTRATION SYSTEM



THE NEW CDL GLASS BEAD FILTRATION SYSTEM IS THE NEW ESSENTIAL EQUIPMENT!

THIS IS THE FILTRATION EQUIPMENT THAT WILL HELP YOU SAVE YOUR CONCENTRATOR PRE-FILTERS.

YOU WILL BENEFIT FROM CLEANER SAP TO ACHIEVE BETTER CONCENTRATION PERFORMANCE AND REDUCE THE NUMBER OF PRE-FILTER CARTRIDGES USED DURING THE SEASON!

FEATURES

- Reliable and easy-to-use system that can operate over long periods of time
- Filtration from 1 to 3 microns
- Durable food grade stainless steel design
- Considerable savings on your disposable cartridges for a quick return on investment
- **Easy daily cleaning with backwash** function
- Self-cleaning drainage retaining glass beads inside the equipment
- Only one type of glass beads (media) needed
- Little annual maintenance



4 MODELS AVAILABLE

to meet all your maple sap pre-filtration needs!

MODEL	DIMENSIONS (L X W X H)	GLASS BEADS (KG)	NUMBER OF BAGS
27 GPM	24' x 24' x 32'	38	2
83 GPM	36' x 36' x 40'	200	8
105 GPM	40' x 40' x 44'	300	12
167 GPM	48' x 48' x 52'	500	20

^{*}Note that glass bead filters do not replace the 5 micron pre-filters in your concentrator.



70 | HOBBY REVERSE OSMOSIS 2024

CDL NANO RO AND NANO RO MAX REVERSE OSMOSIS SYSTEMS

PERFECT FOR SMALLER PRODUCERS AND EASY TO USE









- > SIMPLE AND EFFICIENT DESIGN
- > THREE STEP PRE-FILTRATION TO ELIMINATE IMPURITIES
- > EFFICIENT MEMBRANE SYSTEM

- > INCLUDES 600 GPD MEMBRANE, CARTRIDGE PRE-FILTERS AND HOOK-UP TUBING
- > LOW ELECTRIC CONSUMPTION 110 VOLTS

	nandRO	nan RO max
Product number	81013R	81015
Number of taps	50 to 150	250 to 750
Capacity	Treats up to 26 GPH of sap Removes up to 13 GPH of filtrate	Treats up to 54 GPH of sap Removes up to 29 GPH of filtrate
Concentration	can go up to 6 Brix	Can go up to 8 Brix
Electricity	110V - 218 Watts - 3 amp	110V - 8 ampères
Weight	17.19 kg	31.75 kg
Recirculation	Yes, pump dedicated to recirculation	Yes, pump dedicated to recirculation
Freezing	Does not tolerate	Does not tolerate
Membranes	3 membranes (3" x 12") (600 GPD)	2 membranes (4" x 20")



VERTICAL HOBBY REVERSE OSMOSIS SYSTEMS

- > Ideal up to 2000 taps
- > 125 GPH to 250 GPH (1 or 2 posts)
- > Main unit in stainless steel
- Frame on wheels for easy moving
- Easy drainage
- Pump in stainless steel
- > 4" post in stainless steel
- Membrane: CDL MRO
- > High and low pressure protection
- > Power: 120 volts (17 Amps), 240 volts (10 Amps)



81125V	120 V	125 GPH
81125V-240	240 V	125 GPH
81250V	120 V	250 GPH
81250V-240	240 V	250 GPH



- Ideal for up to 3000 taps
- 350 GPH
- Stainless steel main unit
- Casters included for easy movement
- Easy drainage
- 1.5 hp all stainless steel pressure pump
- Recirculation pump included
- 8" stainless steel membrane housing
- 8 " 8040 membrane
- Low-pressure and high-temperature protection
- Electricity: 240 volts (15 A)

81350V-240







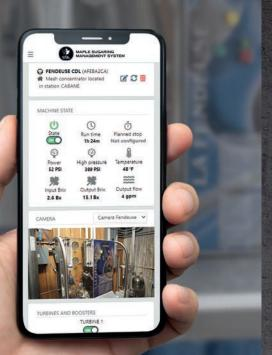
H©bby

WASHING TANK OPTION

available on both models



72 | REVERSE OSMOSIS 2024



CONTROL REMOTELY

YOUR CURRENT RO FOR AN AFFORDABLE COST!

Add an affordable module to control remotely your current system at your fingertips, no matter which model you have or which company your concentrator is from.

Here is what it can do:

- > Start/stop the system
- > Operate tank valves (sap and permeate)
- > Direct concentrate and filtrate to tanks or other locations
- Manage pressure and concentrate flow
- > Read input pressure and turbine high pressure
- > Read permeate or concentrate flow rate
- > Read incoming and outgoing Brix
- > Read temperature

It is a small investment and simple to use!

It's even available for mini ROs! Contact our team to upgrade your current equipment and make your life easier!





FENDEUSE CLASSIQUE	MAIN FEATURES	FENDEUSE DELUXE
500 À 1500 GPH	GALLON	500 À 3600 GPH
STAINLESS STEEL	MAIN UNIT	STAINLESS STEEL
NO	FINISHING COVERING IN STAINLESS STEEL	YES
PLASTIC	BOOSTER PUMPS	STAINLESS STEEL
1	MAXIMUM NUMBER OF PUMPS PRESSURE (TURBINES)	2
5 HP 7,5 HP	HP FORCES OF PUMPS PRESSURE (TURBINES)	5 HP 7,5 HP
1 X 5 HP 1 X 7,5 HP	POSSIBLE COMBINATIONS FOR PRESSURE PUMPS (TURBINES)	1 X 5 HP 1 X 7,5 HP 2 X 5 HP 1 X 5 HP + 1 X 7,5 HP 2 X 7,5 HP
2	MAXIMUM NUMBER OF 20" PREFILTERS	3
3 VERTICALS	MAXIMUM NUMBER OF MEMBRANES (POSTS)	1 TO 2 VERTICALS 3 TO 8 ON RO POST CART
YES	POSITIVE RECIRCULATION SYSTEM	YES
YES	SUBMERSIBLE MOTOR MAINTENANCE FREE	YES
YES	HIGH PROTECTION TEMPERATURE AND LACK OF WATER	YES
15 BRIX	MAXIMUM CONCENTRATE BRIX IN ONE PASS	30 BRIX

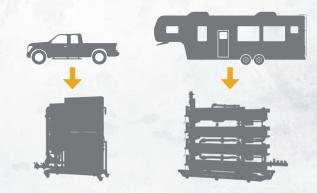
CDL IS THE ONLY ONE IN THE INDUSTRY THAT ALLOW YOU TO SET UP CONCENTRATOR. THANKS **NEW 100% MODULAR**

NOTHING IS EASIER!

CHOOSE FROM OUR 6 MAIN UNITS AND OUR 37 RO POST CARTS AVAILABLE!

Configuration flexibility will allow you to meet the current and future needs of your sugarbush while respecting your budget! Your concentrator will be scalable even when adding taps.

Let's make a comparison with recreational vehicles. Our competitors offer motorhomes, while at CDL, we now offer you the possibility of choosing your truck (main unit) and your "fifth wheel" (RO post cart)!



By continuing with this comparison, you can:

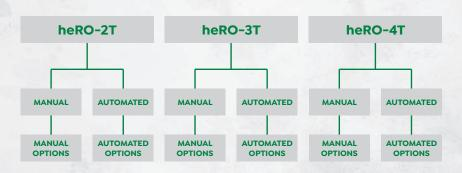
- Get a new main unit and a new RO post cart;
- Keep your current head unit and change your RO post cart;
- Change your main unit and keep your current RO post cart.



Main unit and its components

Standard (manual) or Intelligent (automated) model

Options as needed






Desired maximum

gallons

Concentrate max Brix

Combination of membranes

Final number of membranes



S: Singles only | S+D: Singles + Doubles | S+D+B: Singles + Doubles + Boosters (booster pumps)



74 | HERO REVERSE OSMOSIS 2024



100%

MODULAR!

Available in STANDARD (manual) or INTELLIGENT (automated) models

Photo: heRO-4T Intelligent Model

ELLIGENT

Model appearance may vary.

FROM 720 TO 7200 GPH

CONCENTRATE
FROM 1.5 BRIX TO
30 BRIX IN ONE PASS,
EVEN AT THE END OF
THE SEASON!

- > Stainless steel pressure pumps (turbines)
 - Positive recirculation system that allows operation for several hours without loss of performance.

 This unique system extends the life of the membranes.
- > Posts: Very reliable maintenance-free submersible motors for over 15 years
- Low pressure protection now controlled by differential pressure, making it easier to manage filtration unit changes.
- > High pressure protection



AUTOMATED MANUAL TIONS REMOTELY CONTROL INCLUDED OPTIONAL INCLUDED OPTIONAL Maple water tank supply control Permeate tank feed control VALVE MANAGEMENT Wash tank valve supply control Wash tank drain control Concentration valve control Pressure valve control Concentrate outlet valve control igoredownØ Permeate outlet valve control Brix reading (input and/or output) Digital readout of concentrate flow Digital readout of permeate flow Concentrate reading at the arrival of the tank Visualization of the sap tank level ACCESSORIES Visualization of the permeate tank level Visualization of concentrate level Conductivity reading \bigcirc pH reading Open drain valve safety on concentrate tank Soap pump igoremsizeAcid pump Brix control Rinse after wash Custom washes configuration Start of a tank washing cycle while concentrating Desugaring after concentration ACTION Repetitive hot water loop Preventive management of igoremsizemembrane clogging Intelligent management of maple sap if 2 concentrate tanks End of concentration at lower flow rate with turbine management Shutdown protection depending on the opening of the pressure control Washing pH control management pH neutralization Washing management according to the permeability test (PWP) in regards of the

hero intelligent vs remote control

If your model is Intelligent, you will automate and manage 100% remotely all the features of your concentrator according to the defined parameters.

If your model is Manual, you can add control modules that allow you to perform certain functions remotely. However, this does not make it intelligent; you will have to perform the actions one after the other through the interface. This will require supervision.


MAIN UNIT					
FEED PUMPS					
heRO 1T - heRO 2T - heRO 3T	1 x 2 HP 1 x 3 HP 1 x 5 HP				
heRO 3T - heRO 4T	1 x 7,5 HP				
heRO 4T	2 x 7,5 HP				
PRESSURE P	JMPS (TURBINES)				
heRO 1T	1 x 5 HP-Eco 1 x 5 HP 1 x 7,5 HP				
heRO 2T	2 x 7,5 HP				
heRO 3T	3 x 7,5 HP				
heRO 4T	4 x 7,5 HP				
FILE	TRATION				
heRO 1T - heRO 2T	2 single 20" pre-filters 4 single 20" pre-filters				
heRO 1T - heRO 2T - heRO 3T	1 multi-cartridge (equivalent to 1x5 20" pre-filters) 2 multi-cartridges (equivalent to 2x5 20" pre-filters)				
heRO 4T	4 multi-cartridges (equivalent to 4x5 20" pre-filters)				

RO POST CART				
NUMBER OF POS	TS AND MEMBRANES			
heRO 1T	1 to 7 membranes			
heRO 2T 1 to 10 membranes				
heRO 3T 1 to 16 membranes				
heRO 4T	4 to 21 membranes			
POST AND MEMBR	ANE CONFIGURATIONS			
Single membranes = 15 Brix max				
Single membranes + booster pump = 30 Brix max				
Single + double membranes = 15 Brix max				
Single + double membranes + booster pump = 30 Brix max				

76 | CDL RO POST CART 2.0 2024

CDL RO POST CART 2.0


77 RO POST CARTS CONFIGURATIONS AVAILABLE. CONTACT US!




Example above: Intelligent RO post cart with 21 single posts

ADVANTAGES

- All stainless steel plumbing
- High flow rate rinsing
- **Drainage of the whole cart by gravity** (optional)
- > Modular, possibility to add membranes over time according to your needs.
- Simplified addition of membranes
- Available in manual or automated model
- Individual flow meter at the end of each membrane for faster diagnosis
- > On casters to facilitate movement and/or installation of the membranes
- > Easy addition of booster pumps
- High-speed wash





Example above: Manual RO post cart with 10 single posts

Buy a bigger RO post cart to better plan your future expansion.

You will only need to add the additional posts and membranes over time.







We offer the best membrane washing service! Details in-store!

MULTIPLE CARTRIDGE HOUSING



Stainless steel multiple filtration cartridge housing (holds 5 pre-filters)

665056

Stainless steel base for the multiple cartridge housing 7100101

Interior support only 665068

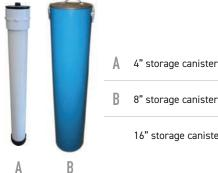


Change your **RO** prefilters in 1 minute!

MRO MAX MEMBRANES & STORAGE CANISTERS



	CDL	MRO MAX
4" membrane	66016140	6604040
8" membrane	66016980	6608040
8" membrane (high pressure)	66HP16980	66HP8040
16" membrane	660016	-



A	4" storage canister	724204
В	8" storage canister	724225
	16" storage canister	724226

ADVANTAGES

- > Designed and manufactured by CDL;
- > Quick and easy filter changes;
- > High filtration capacity;
- > Creates no restrictions at the entrance of the RO.

PREFILTERS



MISCELL ANEOLIS

MISCELLANEOUS					
1	Food grade o-ring grease 6 g	66531			
	Food grade o-ring grease 150 g	66535			
\multimap	Wrench for blue filter	662283			
Were Extelles	10 GPM Bluewhite flowmeter	661042			
O.	1/4" NPT valve x Tube 90°	6622312			
	4" membrane U-cup	66402			
\bigcup	8" membrane U-cup	66401			



668802

718866

MEASURING INSTRUMENTS

CLEANING AND STORAGE SOLUTIONS



TRUST THE CDL BRAND FOR CLEANING AND STORAGE SOLUTIONS. QUALITY. EFFICIENCY.



E





CDI

G













FILTERS

pH 0-2,5 Papers 50/pkg

pH 10-13 Papers 668813 50/pkg

Calibration solution pH 10 500 ml Calibration

solution pH 4 718865 500 ml

PH tester 665514

Portable conductivity 718856 tester

Heating element 66493 3 000 W - 240 V

Temperature control 669371

Citric acid 1 kg (powder)

Α

66994

Organic membrane soap "Superflow green" 1 kg (powder)

"Superflow green"

0



Organic membrane soap

662404

Citric acid 6699420 20 L (liquid)

Superflow soap 6624909 1 kg (powder)

Organic soap "Superflow green" 22.7 kg (powder)

2 kg (powder)

662402

Superflow soap NEW 66230 4 L (liquid)

4 L

Peracetic cleaner 66298

Superflow soap 20 L (liquid)



Storage solution 80000 1 kg

FOR **ORGANIC**

Superflow soap 20 kg (powder)

66239

50/50 Glycol 20 L

88020



1-1/2" line filter + 6615024 24-micron cartridge 1-1/2" 24-micron filter 660024 cartridge only 1-1/2" line filter only 6615024K 2" line filter + 6620604 24-micron cartridge 2" 24-micron filter 660025 cartridge only 2" line filter only 6620604K 20" complete 665050 blue filter housing

Organic soap "Superflow green" 4L (liquid)





CDL cdlinc.ca | cdlusa.com

THE ONLY 100% ELECTRIC, AUTOMATED AND INTELLIGENT EVAPORATOR ON THE MARKET!

MASTER-E!

GRANTS MAY
BE AVAILABLE
IN YOUR STATE
OR PROVINCE

NOW AVAILABLE IN 10 10 HP

Produce up to 3 barrels* of syrup per hour

*with the 100 HP compressor and a 30 Brix concentrate

The energy production cost per barrel can be as low as \$2.75** depending on the configuration!

**calculated at \$0.10/kW CAD

The Master-E evaporator is fully automated. It can operate with very little labor and supervision. Having the Master-E is the equivalent of having the maple syrup expertise of our entire team at your disposal, in addition to having daily peace of mind!

In fact, as long as there is concentrate in your tank, the master-E will alone. It can self-regulates and manage all the parameters in order for you to get syrup continuously.

When it reaches the end of your concentrate tank, it will be able to desugar, rinse and wash completely. It will be ready to start again when you have enough concentrate. The operation may seem complex, but it is simply a perfect synergy between a series of steps

Note: The evaporator will only hold 15 gallons of concentrate throughout the process.



Can be connected to



MAPLE SUGARING

THE EVAPORATOR IS
CONNECTED IN REAL TIME
AND IS ACCESSIBLE
REMOTELY VIA YOUR SMARTPHONE,
TABLET AND COMPUTER.

Front view. Evaporator appearance may vary.



TRY MASTER-E EFFICIENCY AND ENTER AT **FULL SPEED INTO THE 4.0 ERA OF MAPLE SYRUP INDUSTRY**

OPERATION STEPS

- Preheating with product recirculation
- Automatic activation of the steam compressor
- Evaporation with continuous feed of concentrate and output of syrup
- 100% sugar recovery (desugaring)
- Automatic washing and rinsing (no manual washing or brushing)

75 HP Master-E					
<u> </u>		Brix of concentrate			
NEW NEW	15	20	25	30	
Ratio kW/gal.	2.41	1.47	1.06	0.79	
\$ Cost / imp. gal	\$0.24	\$0.15	\$0.11	\$0.08	
\$ Cost / U.S. gal	\$0.20	\$0.13	\$0.09	\$0.07	
\$ Cost / Barrel (34 imp. gal, 40 U.S. gal)	\$8.16	\$5.10	\$3.74	\$2.72	

Based on a price of \$0.10 CAD / kW/h

	100 H	P Master-	Ε	
	Brix of concentrate			
NEW NEW	15	20	25	30
Ratio kW/gal.	2.64	1.47	1.10	0.88
\$ Cost / imp. gal	\$0.26	\$0.15	\$0.11	\$0.09
\$ Cost / U.S. gal	\$0.22	\$0.13	\$0.09	\$0.08
\$ Cost / Barrel (34 imp. gal, 40 U.S. gal)	\$8.84	\$5.10	\$3.74	\$3.06

Based on a price of \$0.10 CAD / kW/h

TESTIMONIAL

"With the announced performance of the electric evaporator, we aimed to make 50% of the syrup we produce here per year. With the performance we had, we made between 70-75% of our 2023 syrup with the Master-E, or around 350,000 pounds of maple syrup alone.

My longest boiling period was 27 hours in a row running the machine; we did 17 hours, I ran out of concentrate, the osmosis took over, then I boiled for another 10 hours. I stopped it just because I ran out of concentrate, otherwise I would have continued operating on it.

I wasn't halfway through the season when I started letting the Master-E run on its own at night. I was sleeping at home, if there was a problem, I would receive a text alerting me. Often, in the early hours of the morning, I would receive a text that Master-E had run out of concentrate. I checked my cameras and there was really no more concentrate. At that point, I switched to de-sugaring and wash mode. When we came back here in the morning at 7:30-8 a.m., the evaporator was finishing its wash cycle, then we were ready to start our day again while waiting for the maples to start flowing. »

Michaël Ruest - Érablière Côté et Fils inc, Roxton Pond, Estrie, Québec - nearly 100,000 taps

FEATURES

- Safe and efficient
- Simplified functionality and easy start up
- Works under vacuum
- Fast preheating sequence (45 min) with the steam generator
- Very safe, operates very low steam pressure
- High quality maple syrup production
- Continuously constant Brix syrup production
- Very flexible to allow the operator to boil a sap or concentrate at any Brix. Very effective at High Brix ≥ 30 Brix
- Very low volume of liquid in the evaporator (less than 20 US gallons)
- 100% automated for better efficiency over a long period of operation
- Automatic and management of product Brix output
- Very high energy efficiency, low steam loss

POWER SUPPLY BY MODEL

67EL4603 | 460V | 575V | 230V (three-phase) **67EL2401 240V** (single phase)

NEW RANGE OF MASTER-E

ADAPTED TO THE NEEDS OF PRODUCERS FROM 8,000 TO 15,000 TAPS







32 MASTER EVAPORATOR 2024



MASTER EVAPORATOR | 83 2024

THE MASTER OF EVAPORATORS

FOR THE FOLLOWING REASONS:

- Rugged and quality construction
- Energy efficient
- Easy to operate
- **Boiling stability**
- Boiling conditions adjustment and flexibility from 2 to 35 Brix
- Longer boiling time without pan change
- Flavor and authenticity of maple syrup
- Evaporation performance
- Energy costs / labor per barrel
- Easy cleaning

AVAILABLE OPTIONS:

- > Syrup flow reverser
- > Double pass flue pan
- > Syrup drip tray
- > Multi-pass syrup pan
- > Permeate or concentrate preheater
- > Mechanical or electrical level control
- > Control panel with 110 V electric outlet
- > Front/rear Protect-O
- > Front/Rear pan washer
- > Motorized level control (ON-OFF)



CDL cdlinc.ca | cdlusa.com

34 | MASTER EVAPORATOR 2024



TO GUIDE YOU IN CHOOSING YOUR NEW MASTER EVAPORATOR, HERE ARE SOME THINGS TO CONSIDER DEPENDING ON THE FUEL.

WOOD EVAPORATORS

- > Self-sufficiency and fuel availability
- > Independence on energy costs (low and stable)
- > 100% renewable energy
- > Valorization of non-marketable wood from your sugarbush
- > Feeding of the evaporator can be facilitated by mechanical equipment

	Master evaporator - wood			
		Brix of co	ncentrate	
	15	20	25	30
Ratio Cord / imp. gal	0.0065	0.0047	0.0032	0.0025
\$ Cost / imp. gal	\$0.65 (CAD)	\$0.47 (CAD)	\$0.32 (CAD)	\$0.25 (CAD)
\$ Cost / U.S. gal	\$0.81 (USD)	\$0.58 (USD)	\$0.40 (USD)	\$0.31 (USD)
\$ Cost / Barrel (34 imp. gal, 40 U.S. gal)	\$21.99 (CAD) \$32.34 (USD)	\$15.82 (CAD) \$23.26 (USD)	\$10.99 (CAD) \$16.17 (USD)	\$8.48 (CAD) \$12.47 (USD)

Based on a price of \$100 CAD (\$150 USD) / wood cord (24" x 4' x 8')





FEEDING



Master evaporator - wood chips

\$6.03 (CAD)

\$3.55 (USD)

\$4.65 (CAD)

\$2.73 (USD)

WOOD CHIPS EVAPORATORS

- > Self-sufficiency and fuel availability
- > Independence on energy costs (low and stable)
- > 100% renewable energy
- > 100% automated feeding
- > Valorization of non-marketable wood from your sugarbush
- > Quick start, stability of boiling, rapid shutdown and reduced monitoring of operation
- > Simple, effective and easy boiling modulation

	Brix of concentrate			
	15	20	25	30
Ratio Ft ³ / imp. gal	0.71	0.51	0.35	0.27
\$ Cost / imp. gal	\$0.35 (CAD)	\$0.26 (CAD)	\$0.18 (CAD)	\$0.14 (CAD)
\$ Cost / U.S. gal	\$0.18 (USD)	\$0.13 (USD)	\$0.09 (USD)	\$0.07 (USD)

Based on a price of \$0.50 CAD (\$0.30 USD) / ft3 of wood chips

\$8.67 (CAD)

\$5.10 (USD)

\$12.05 (CAD)

\$7.09 (USD)

\$ Cost / Barrel

(34 imp. gal. 40 U.S. gal)

PELLET EVAPORATORS

- > 100% renewable energy
- > Low energy cost
- > 100% automated feeding
- > Quick start, stability of boiling, rapid shutdown and reduced monitoring of operation
- > Simple, effective and easy boiling modulation

	Master evaporator - pellet				
		Brix of concentrate			
	15	20	25	30	
Ratio Lbs / Gal. US	7.00	5.00	3.50	2.70	
\$ Cost / imp. gal	\$1.34 (CAD)	\$0.96 (CAD)	\$0.67 (CAD)	\$0.52 (CAD)	
\$ Cost / U.S. gal	\$0.84 (USD)	\$0.60 (USD)	\$0.42 (USD)	\$0.32 (USD)	
\$ Cost / Barrel (34 imp. gal, 40 U.S. gal)	\$45.70 (CAD) \$33.60 (USD)	\$32.64 (CAD) \$24.00 (USD)	\$22.85 (CAD) \$16.80 (USD)	\$17.63 (CAD) \$12.96 (USD)	









86 | MASTER EVAPORATOR 2024

Master

THE MOST ECONOMICAL ON THE MARKET!



STANDARD RIELLO BURNER Allows flame modulation between 20% to 100% to perfectly adapt the boil to your need.

Distributes the flame efficiently and more environmentally friendly.

OIL, NATURAL GAS & PROPANE EVAPORATORS

- > Quick start and stop
- > Boiling stability, reduced operation supervision
- > Boiling modulation available depending on the burner
- Natural gas: When available, the possibility of being connected to a gas distribution network

Master evaporator - oil

	Brix of concentrate			
	15	20	25	30
Ratio Litre / U.S. gal	0.43	0.30	0.22	0.17
\$ Cost / imp. gal	\$3.12	\$2.18	\$1.60	\$1.23
	(CAD)	(CAD)	(CAD)	(CAD)
\$ Cost / U.S. gal	\$1.72	\$1.20	\$0.88	\$0.68
	(USD)	(USD)	(USD)	(USD)
\$ Cost / Barrel	\$106.20 (CAD)	\$74.09 (CAD)	\$54.33 (CAD)	\$41.99 (CAD)
(34 imp. gal, 40 U.S. gal)	\$68.92 (USD)	\$48.08 (USD)	\$35.26 (USD)	\$27.25 (USD)

Based on a price of \$1.60 CAD (\$1.06 USD) / litre

Master evaporator - propane

	Brix of concentrate			
	15	20	25	30
Ratio Litre / U.S. gaL	0.66	0.45	0.33	0.25
\$ Cost / imp. gal	\$2.10	\$1.43	\$1.05	\$0.79
	(CAD)	(CAD)	(CAD)	(CAD)
\$ Cost / U.S. gal	\$1.91	\$1.30	\$0.96	\$0.72
	(USD)	(USD)	(USD)	(USD)
\$ Cost / Barrel	\$71.31 (CAD)	\$48.62 (CAD)	\$35.66 (CAD)	\$27.01 (CAD)
(34 imp. gal, 40 U.S. gal)	\$76.46 (USD)	\$52.13 (USD)	\$38.23 (USD)	\$28.96 (USD)

Based on a price of \$0.70 CAD (\$0.77 USD) / litre



UNIQUE TECHNOLOGY IN THE MAPLE SUGARING INDUSTRY.



STEAM EVAPORATOR

MAIN FEATURES OIL, PROPANE, NATURAL GAS **FUEL** AND GAS COMBINATION 25 HP, 35 HP, 50 HP ET 60 HP DIMENSIONS without certifications, up to 300 HP Unmatched evaporation **EFFICIENCY** power per square foot AVAILABLE Automated washing system, **OPTIONS**

INCLUDES:

R7 pan only includes sight glass level, draw off valve and electric valve with levato

steam pan and flow reverser

- Single inner coil
- Hood with glass doors
- Stack, roof jack& collar
- Stainless steel stand with two 120V electrical
- Delivery and start-up by a CDL technician

OPTIONAL:

- Steam blower
- Pan Washer
- Steam Pan
- Sequential automated washing system for steam
- **LED** light
- Reverse Flow
- Double coils
- > Thermoregulator



The R7 steam evaporator from CDL allows evaporation of sap, concentrate or maple syrup from 2 to 66 Brix.

The R7 offers optimal control of the heat and evaporation intensity allowing great flexibility.

This high-tech and high performance steam evaporation system brings unmatched evaporation per square foot power.

Available from 25 HP to 60 HP without any certifications/license card. Power can reach up to 300 HP depending on the regulations in your area.

STEAM BOILER

- > Very low water level in pan;
- Ultra-quick start and stop;
- No need to change coils and cleaning directly in pan;

EXCLUSIVE

- No pan change needed;
- No risk of burning the pans.

Useful features of steam generator system:

- > Barrel cleaning;
- Maple syrup warming;
- > Quick and efficient cooking for processing.





CDL cdlinc.ca | cdlusa.com

88 | DELUXE EVAPORATOR 2024





CDL's **Deluxe** oil evaporator was designed for small and medium-sized producers.

This evaporator is very efficient and gives its owner an incomparably comfortable and stable boiling experience. This equipment is very reliable and very simple to operate. **To use it is to adopt it!**

		MAIN FEATURES
FUEL		OIL, NATURAL GAS OR PROPANE
DIMEN	NSIONS	Available in sizes: 2' x 6' to 6' x 18'
CONS	UMPTION	Perfect for small and medium producers. Hassle-free boiling stability and easy operation.
AVAIL	ABLE OPTIONS	Automatic draw-off valve. Syrup drip tray. Hood pre-heater. Permeate pre-filter. Steam pan. Protect-O Level controller

Interchangeable and reversable sap inlet and outlet

> 100% REVERSIBLE!

- > Most proven evaporator in its class
- > Timeless classic look
- > Incomparable value for money
- > Simple and reliable mechanics



(hinook (hinook

> 100% **REVERSIBLE!**

- > Integrated heat recovery system that:
 - > Preheats combustion air for unparalleled combustion efficiency
 - > Limits energy loss by reducing the chimney temperature
- > Automated combustion air management system that:
 - > Simplifies the operation
 - > Allows you to adjust the evaporation rate according to your needs
 - > Stabilizes power throughout the charging period
- > Manual air adjustment dampers allow fine-tuning combustion adjustments for optimal performance regardless of the type of wood used
- > Luxury aesthetics 100% stainless steel

The most **EFFICIENT** evaporator in the range of wood evaporators with conventional evaporation pan offered by CDL

MAIN FEATURES		
FUEL WOOD (soft or hard)		
DIMENSIONS	Available sizes: 2½' x 8' to 6' x 18'	
CONSUMPTION	0.24 medium quality wood cord (24") per barrel (32 imp. gal - 40 U.S. gal) of syrup (15 Brix)	
IDEAL FOR	Get up to 85% energy efficiency while benefiting from automation and ease of use.	

Interchangeable and reversable sap inlet and outlet





The most **PERFORMING** evaporator in the range of wood evaporators with conventional evaporation pan offered by CDL.

MAIN FEATURES			
FUEL	WOOD (soft or hard)		
DIMENSIONS	Available sizes: 2½' x 8' to 6' x 18'		
CONSUMPTION	Wood consumption 40% less than a conventional evaporator		
IDEAL FOR	Balance between performance and boiling stability		

Interchangeable and reversable sap inlet and outlet

> 100% REVERSIBLE!

> Automated combustion air management system that:

2024

- > Simplifies the operation
- > Allows you to adjust the evaporation rate according to your needs
- Stabilizes power throughout the wood loading periods
- > Manual air adjustment dampers allow fine-tuning combustion adjustments for optimal performance regardless of the type of wood used



Venturi

> 100% **REVERSIBLE!**

- > High evaporation capacity at an affordable price
- > Superior lifespan
- > Even boil: softer in front, aggressive in rear
- > No need to preheat the chimney
- > Full throttle in less than 10 minutes
- > Good operation even in low pressure (bad wind)
- > Fully reversible
- > Small amount of bricks needed
- > Perfect for beginners, easy to operate and very limited risk of error
- > No risk of backdraft and very safe
- > Adjustable boiling intensity

The new airtight high performance Venturi evaporators has a unique artificial draft system allowing the intake of primary air at high pressure by suction. It simply and safely increases the evaporation performance of the evaporator. The Venturi Performance system developed by CDL.

MAIN FEATURES		
FUEL WOOD		
DIMENSIONS	12 models from 2'x4' to 4'x15'	
CONSUMPTION	Up to 40% more output	
AVAILABLE OPTIONS	Wide choice of options available	

Interchangeable and reversable sap inlet and outlet



PHOENIX EVAPORATOR 2024



Ph@enix





Our new **BIOMASS** double-pass evaporator!

Works with either 100% wood chips or 100% wood pellets, it is your choice!

MODEL FEATURES

FUEL WOOD CHIPS or WOOD PELLETS **DIMENSIONS** Available in sizes: COMING IN 2024 **PERFORMANCE** 3.5 gallons / ft2 (With wood chips) • Dome • Concentrate preheater • Pan washer AVAILABLE • Automatic draw-off valve • Permeate preheater **OPTIONS** • Stainless steel capping • Protect-O Level controller protection

Interchangeable and reversible water inlet and outlet

IDEAL FOR PRODUCERS of 1 000



Product appearance may vary



The Traditional CDL evaporator is designed for owners of medium and large sugarbushes wishing to keep the tradition alive of boiling the syrup with firewood while being effective and efficient. This evaporator will provide an incomparable boiling stability. Its robust construction will allow many generations to experience the pleasure of boiling maple syrup.

INCLUDES:

- > 32" high furnace with cast iron grates and 2 doors for wood loading.
- > 1 flue pan with 7" argon welded flues.
- > 2 to 3 argon welded syrup pans for finishing (depending on model)
- > Front and rear float boxes.
- > Stainless steel connections, drain valve and draw-off valve.
- Complete chimney (twice the length of the evaporator) including the stack.
- > 1 rope operated stack cover.
- > Water level on flue pan.

HOBBY EVAPORATORS





> Stainless steel furnace with steel grids

> Stainless steel stack

> 18" x 48" 304 stainless steel argon welded pan

> Stainless steel draw-off valve

18" X 48"evaporator with 2-way flat pan

6700102WD

1 to 75 taps

50 to 125 taps

18" X 48" Evaporator with 18" x 36" flue pan and 18" x 12" syrup pan

6700102WP

AVAILABLE OPTION:

> Pre-heating pan 67112WPARE

18" X 60" INCLUDES:

> 18" x 42" flue pan

> 18" x 18" syrup pan

> Float box with rear control level.

> Complete smoke stack.

18" x 60" 5" flue pan

100 to 200 taps

67001



One flue pan and one syrup

Product appearance may vary

Combine your evaporator with a Nano RO. It will reduce your boiling time! See page 70.



cdlinc.ca | cdlusa.com

IDEAL FOR

UP TO

25 TAPS

HOBBY PRO EVAPORATOR

The perfect solution for small producers that want an efficient and affordable wood evaporator to turn sap into maple syrup!

Stainless steel evaporator base (16" x 32") 67009020055

Flat bottom pan 670090215 3-way pan 670090214

INCLUDES:

- > Stainless steel base
- > Angle iron grates
- > Ceramic wool
- > 6' of 6" smoke stack and 1 elbow 6" x 90°

OPTIONAL:

Reheat pan 670090218
 Pan cover 67WPC032
 2 wheel kit 670090213
 Water level 670090216
 Thermometer EITC0306

Requires bricking kit 1-1/4" x 4-1/2" x 9" (not included). 670090217



IDEAL FOR UP TO 75 TAPS





2'X4' HOBBY PRO EVAPORATOR

Benefit from the same advantages as the smaller Hobby Pro with this new format while increasing your boiling capacity up to 3 times!

Stainless steel evaporator base (24" x 48") 67009020024SS

Flat bottom pan 67009021524 3-way pan 67009021424 Deluxe pan 67009022024

INCLUDES:

- > Stainless steel base
- > Angle iron grates
- > Ceramic wool
- > 2x 6" smoke stack and 1 elbow 6" x 90°

OPTIONAL:

Reheat pan 670096
 2 wheel kit 67009021324
 Water level 670090219
 Thermometer EITC0306

Requires bricking kit 1-1/4" x 4-1/2" x 9" (not included). 67009021724



CDL EVAP-O-GRILL

- > Good up to 50 taps
- > Evaporates up to 7 gallons / hour
- > Easy assembly
- > No bricking necessary

INCLUDES:

- > 2' x 3' stainless steel pan
- > 3/4" stainless steel draw-off ball valve
- > Cast iron grate set (3X)
- > Cast iron evaporator base
- > Cast iron fire grates (3X)

670090



OPTIONAL:

> Reheat pan 670096

> Smoker with chimney key 67009010







BEGINNER BOILING KIT



16" x 16" 15 tap kit

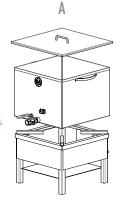
INCLUDES:

- > 116" x 16" sugar pan cover
- > 116" x 16" sugar pan
- > 1 R-65 propane burner
- > 1 Orlon filter #8 thick
- > 18" cup
- > 1 18.5" wooden handle thermometer
- > 1 55-70 Brix syrup hydrometer
- > 13/4" stainless steel nipple
- > 13/4" FIPT stainless steel ball valve

16" x 16" kit PRFW16

INCLUDES:

- > 1 R-65 propane burner
- > 1 hose and regulator
- > 1 16" x 16" sugar pan
- > 1 propane burner support
- > 13/4" stainless steel nipple
- > 13/4" FIPT stainless steel ball valve



6600801



16" x 32" kit

PRFW32

INCLUDES:

- > 2 R-65 propane burners (with fastening kit)
- C > 2 hoses and regulators
 - > 116" x 32" sugar pan
 - > 1 16" x 32" propane burner support
 - > 13/4" stainless steel nipple
 - > 13/4" FIPT stainless steel ball valve



ASSEMBLE

CDL cdlinc.ca | cdlusa.com

STEAM PAN AND PAN WASHER OPTIONS FOR EVAPORATORS

Available with:

















STEAM PAN ADVANTAGES

Improve performance and efficiency by up to 50% without additional fuel consumption.

- > The use of the steam pan causes a significant reduction in energy consumption by reusing the steam produced by the flue pan. This reduction in energy consumption can be up to 50% depending on the Brix at the input of the pan;
- > This option can be installed on all types of evaporators (wood, pellet, oil).

AUTOMATED PAN WASHER ADVANTAGES

A must for anyone looking to improve and simplify their operation.

- > Available as an option for Venturi, Intense-O-Fire 2, Chinook, Deluxe, Master and R7 evaporator models, the pan washer by CDL is completely automated and sequential.
- > With its complete non-contact wash and continuous washing circuit, it eliminates stubborn stains and greatly reduces the daily workload.

SYRUP PAN WASHERS



CLEANING SIMPLIFIED!

SINGLE, DOUBLE AND TRIPLE PAN WASHERS ARE AVAILABLE IN MANY SIZES. CHECK IT OUT!

FLUE PAN LIFTER ON WHEELS

Easily move your flue pan for cleaning or access firebox for maintenance.



98 | CDL INSULATED TANKS 2024

CDL INSULATED TANKS

NEW CDL INSULATED TANKS ARE MADE FROM STAINLESS STEEL. THEY ARE FULLY INSULATED TO ELIMINATE ANY HEAT TRANSFER IN THE ROOM WHERE YOU WILL INSTALL THEM.



Features:

- Stainless steel conception
- 100% insulated tank to avoid any external thermal transfer
- Polished welds both inside and outside
- Conical heated cell-type bottom with pipe
- Double walls
- Adjustable legs
 - 2 outlets, a 2" ferrule and a 1-1/2" ferrule



* Heating unit not included

Models	Dimensions L x H	Number of paddles on agitator
220 Imp. Gal. / 290 US Gal.	52" x 85"	2
440 Imp. Gal. / 580 US Gal.	66" x 96"	2
1 000 Imp. Gal. / 1 300 US Gal.	75 x 136"	3
1500 Imp. Gal. / 2 000 US Gal.	80" x 164"	3
2 000 Imp. Gal. / 2 600 US Gal.	83" X 186"	4



WATER JACKETED CALIBRATION TANK

Calibrate and bottle your syrup easily with our brand new water jacketed calibration tank with a capacity of 130 imperial gallons.

The two 5 000 W (240 V) electric elements heat water in the double wall, gently warming your syrup to the desired temperature.

The height of the tank has been designed to fill all types of syrup barrels or totes. The wheeled frame is made of stainless steel. This water jacketed tank kit includes an electric diaphragm pump, a water thermometer, a water and syrup level gauge, and an air agitation system. The Brix reader (optional) will give you greater precision and consistency in the Brix level of your syrup.

This system, inspired by large operations, is now accessible to everyone!

SS WATER JACKET TANK 130 IMP Gal./156 US Gal.

46" x 36" x 30"

67424

Brix reader option

668429



WATER JACKETED TANKS



Electric water jacketed tank 43 US GAL. 240 V

67422

Bottling stand with pedal 43 US GAL.

67220-S

STAINLESS STEEL



Electric water jacketed tank 15 US GAL. 240 V

67422-M

with lever 15 US GAL. 67220-MS

Bottling stand



Bottling valve

3/8" 67215

5/8" 67216



DRAW-OFF VALVES



Ideal for evaporator with a flow reverser

Modulating draw-off valve multiple control 2"

Modulating draw-off valve multiple control 2-1/2"

Clips, silicone gasket and spout not included.

66783

66784



ADVANTAGES

- Continuous maple syrup draw-off:
- Eliminates the return effect of the syrup into the pans;
- Eliminates large volume draw-offs:
- Improves the constancy of
- > Easier maple syrup filtration.

Modulating draw-off valve 1-1/2"

66781

Modulating draw-off valve 2"

66775

Modulating draw-off valve 2-1/2"

66782

Clips, silicone gasket and spout not included.

LEVEL CONTROLLER (PROTECTION)

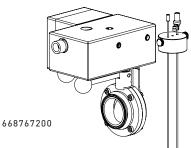
Protect-0 66876



LEVEL CONTROL

Electric level control with Belimo actuator and butterfly type valve.

Manual height adjustment.



Control box for 2" evap. level + Levato

Control box for 2-1/2" evap. level + Levato

668767250

Connection piping not included.

1" AUTOMATIC DRAW-OFF VALVE

The CDL 1" automatic draw-off valve allows you to get precise maple syrup flow from your evaporator, every time!

An innovative solution for syrup lovers and small producers.

66786

Silicone gaskets and clips ferrules are available at page 34.

DRAW-OFF VALVE ACCESSORIES



ELBOWS

1-1/2" 69BCD150 2" 69BCD112 2-1/2" 69BCD212



DOUBLE DRAW-OFF FOR EVAPORATOR

660104200 2-1/2" 660104250



OFF CENTERED FERRULES

2" x 1-1/2" 60R14215

cdlinc.ca | cdlusa.com

2-1/2" x 2"



60R142122

RECTANGULAR SYRUP FILTER TANKS





NEW RECTANGULAR DRAW-OFF TANKS WITH ALUMINUM STRUCTURE

CONFIGURABLE ACCORDING TO YOUR NEEDS

- > PLUMBING
- > COVER
- > SHELF
- > DIAPHRAGM PUMP
- > CORNER BASKET
- **ALUMINUM** US IMP. **STRUCTURE GAL** GAL Simple with wheels 35 GAL 29 GAL 6667351FAL 55 GAL 46 GAL Simple with wheels 6667551FAL Simple with wheels 75 GAL 62 GAL 6667751FAL 35 GAL Double with wheels 29 GAL 666735FAL Double with wheels 55 GAL 46 GAL 666755FAL 75 GAL 62 GAL Double with wheels 666775FAL

SYRUP FILTER TANKS



US GAL	IMP. GAL	DIAM.	
5.85 GAL	5 GAL	9" (mini)	67MINFIL
7.6 GAL	6.5 GAL	9"	6740006
14.4 GAL	12 GAL	12"	6740026
18 GAL *Includes 1 filter	15 GAL support (1 hole)	15-1/4"	72054015*
24 GAL *Includes 2 filter	20 GAL support (2 holes)	21-3/4"	72054020*
24 GAL	20 GAL	16"	6740326
30.4 GAL	26 GAL	18"	6740426
45.65 GAL	39 GAL	22"	6740626
53.8 GAL	46 GAL	24"	6740726

FILTER SUPPORTS



	Titi	The same of the sa	4
			6
			10
			1

1 HOLE		3 HOLES	
12"	67412	22"	6742211
16"	674161	24"	674243



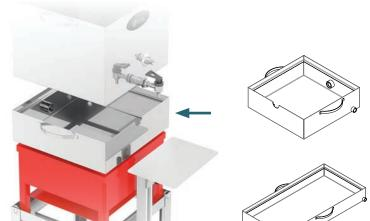
SUGAR PANS





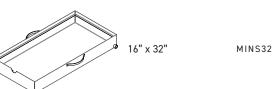
16" x 16" x 12"	67WP1616	24" x 24" x 12"	67WP2424
16" x 32" x 12"	67WP1632	24" x 36" x 12"	67WP2436
16" x 16" Cover	67WPC016	24" x 48" x 12"	67WP2448
16" x 32" Cover	67WPC032	24" × 72" × 12"	67WP2472

WATER JACKETED PANS



- > Water jacketed tank for sugar pan that can be used for the beginner bottling kit on page 115.
- > Possibility to install an electric heating element (664934a)
- > 5" high

16" x 16" 67316M



BOILING ACCESSORIES STAINLESS STEEL



CUF	PS .
8"	6784782
10"	67847102
12"	67847122



BOILING ACCESSORIES STAINLESS STEEL (CONTINUED)



DIPPERS AND SKIMMERS

A	Round 5" Wooden handle	7205405R
	Round 6-1/2" Wooden handle	72054065R
	Round 8" Wooden handle	7205408R
В	Flat-sided 5" Wooden handle	7205405P
	Flat-sided 8" Wooden handle	7205408P
C	Without holes	6772922007
	With holes 4"	7205404



SUGAR PAN

Rectangle 17" X 23" X 11"	72054172311
Round 10" X 14" X 5"	72054101405R
Round 12" X 17" X 6"	72054121706
Rectangle 12" X 17" X 11"	72054121711



DEFOAMER SUPPORT

n	Small	67ANTIMOUP
D	Large	67ANTIMOUG
Е	9 oz	6700009
	16 oz	6700016



FUNNELS

г	Small	66811
Γ	Large	6681102
0	1" x 3/8"	FUNMIN
b	5-1/2" x 9/16"	FUNSMA
Н	Plastic (set of 3)	FUNPLA



FILLING CONTAINERS AND PADDLES

	2 L stainless steel with handle	MEACSL*
J	2 L stainless steel with handle	666320
K	4 L with handle (mesuring)	MEACU4
L	42" paddle	674242 * Product available in limited quantity.



GLASS TUBES FOR WATER LEVEL


5/8" x 8	60PEN58X6PLAGL	0
5/8" x 12	672176	
5/8" x 18	60PEN58X18PLAGL	
1-1/2" x 8	675157	
1-1/2" x 18	60GROSNIVEAU18	0

BLUE PLUGS WITH LONG ARM

1-1/2"	678117112
2"	678117
2-1/2"	6781171



HIGH TEMPERATURE PRODUCTS

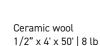




Fiber glass wool rope 60TXP018



Ceramic wool 60BKTI8LB100A 1" x 4' x 23.65' | 8 lb



60BKTI8LB050A



Thermofab wool 60GW300100 2" x 1/8"

Ceramic wool panel EBISOL06 1" x 12" x 36"



Ceramic wool panel 1" x 24" x 36"

60BK0019

Ceramic wool panel 1/2" x 24" x 36"

60BK0012

STACKS AND ACCESSORIES



- Chinese hats
 - Available in diameters from 6" to 32" and optional spark guard
- Smoke stacks B
 - Available in diameters from 6 "to 32"
- C
 - Available in diameters from 7" to 30" and optional spark guard.
- Custom made roof jacks D From 6" to 32" with collar
- Base stacks Ε Available for 2' to 6' width evaporators



LIQUID DEFOAMER DOSING DEVICE

It is the most flexible and automatic liquid defoamer dosing device on the market.

Liquid defoamer dosing device

730400

66890

DEFOAMERS



Kosher | 200 g



Kosher | 2,5 kg 66898



Odorless organic sunflower oil bag in a box 1.5L



6635515



FOR **ORGANIC CERTIFIED** PRODUCERS



Organic liquid defoamer 1 gallon



EVAM1280G



FOR **ORGANIC CERTIFIED** PRODUCERS



Liquid | 8 oz. EVAN108W

Liquid | 32 oz. EVAM032W

Liquid | 4 L EVAM128W

REFRACTOMETERS



SAP AND SYRUP

Eau 0-32 Brix EIRE0032C

Sirop 45-82 Brix EIRS4582C

DIGITAL

0-85 Brix 668412



CENTRE ACER PRODUCTS

AVAILABLE ON REQUEST ONLY



Calibrating solution for refractometers

Specially design and developed by the Acer Center to calibrate refractometers for Brix maple syrup measurement

66616

ONLY AVAILABLE



COLORMETERS



Sample bottle only (1,75") 662378

Sample bottle (3,75")

668887

(0)

Sample bottle (3,75") + cap 668888

Cap only

668889



Maple syrup digital grader

662397



10 ml round test tube with plastic insert for HI759

662398



Solution to find the correction factor to apply when reading a

hydrotherm or a hydrometer

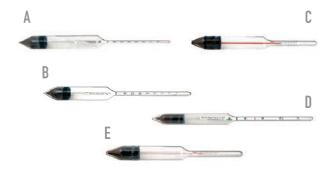
718867

ONLY AVAILABLE IN CANADA



cdlinc.ca | cdlusa.com


HYDROMETERS SAP AND SYRUP



Α	Sap	0-6 Brix	EIDE2010
В	Sap	0-15 Brix	668433
C	Sap	10-25 Brix	66849
	Syrup	45-75 Brix (Vermont state approved)	EIDS4575
D	Syrup	55-70 Brix	66845
Е	Syrup	Hydrotherm	66841

Limited warranty and non-returnable items.

DIAL THERMOMETERS



Α	3" Dial 9" stem 0-50 °F 1/4" MIPT	72920003
	3" Dial 12" stem 0-50 °F 1/4" MIPT	72920004
D	5" Dial 9" stem 0-50 °F 1/4" MIPT	72920001
В	5" Dial 12" stem 0-50 °F 1/4" MIPT	72920002
	3" Dial 12" stem 0-250 °F 1/2" MIPT	668350
	3" Dial 6" stem 0-50 °F 1/4" MIPT	EITC0306
	3" Dial 9" stem 50-300 °F 1/2" MIPT	EITC0309
	3" Dial 6" stem 0-250 °F 1/4" MIPT	EITC0336
C	3" Dial 6" stem 0-250 °F 1/2" MIPT	EITC033612
	3" Dial 9" stem 0-250 °F 1/4" MIPT	EITC0330
D	5" Dial 4" stem 0-250 °F 1/2" MIPT	668356
Е	3" Dial 4" stem 200-1000 °F 1/4" MIPT	668354
	3" Dial 6" stem 200-1000 °F 1/2" For evaporator smoke stack	668210

OTHER THERMOMETERS



Α	8" stem	71750425
В	12" Stainless steel	71750426
C	Electronic 18" probe	668204
D	6" barometer	72920030
Ε	3" thermometer preheater (hot water)	6408503SS



JONATHAN PRESENTS THE DIFFERENT MEASURING INSTRUMENTS AVAILABLE FROM CDL.







BRUSHES FOR PANS AND TANKS



6" x 6" flue brush



663565



2" x 7" without handle 663524



663521 2" x 7" flue brush



1/2" x 7" flue brush 66352



EVBRE001 9" handle





No handle 66356 Round tank brush

WATERPROOF THERMAL GLOVES

- · Breathable
- · Waterproof
- · Insulated PU Coated
- · High levels of handling precision and grip
- · Provides warmth and protection from liquids in cold conditions, with the comfort of a breathable glove.

Medium 669282M 669282L Large 669282XL X-Large XX-Large 669282XXL





PAN CLEANERS







A

B

A	Sani-clean 3.78 L	6628378
	Sani-clean 20 L	66288
В	99% Glacial acetic acid 20 L	667474

PAN ACID FOR STAINLESS STEEL

С	3 lb (powder)	EVNSS300
	10 lb (powder)	EVNSS010
	25 lb (powder)	EVNSS250

TUBING AND SPOUT SANITIZERS





Pictures shown are for illustration purpose only. Actual product may vary.

Isopropyl 70% | 4 L

Isopropyl 70% | 18,9 L

B

D

*	ONLY AVAILA

A

ONLY AVAILABLE





667470

667575

Isopropyl 70% | 205 L

ONLY AVAILABLE IN CANADA 6674277

Pure denatured | 4 L

Chlorine 12% | 20 L 666000 108 | FILTER PRESSES 2024



CDLWESFAB FILTER PRESSES

IMPROVES THE PERFORMANCE OF YOUR PRESS AND FACILITATES THE FILTRATION

- Made entirely in Canada and the United States
- ✓ Light and compact construction

SCAN TO SEE THE VIDEO



bit.ly/cdlvideos

PRESS PLATE

Allows you to use only part of your filter press to filter a small quantity.
Less cleaning and use less papers.

SEPARATING FILTER




7" CDLWESFAB press	WFCDL7PLATE
10" CDL press (old CDL model)	6660010PLATE
10" CDLWESFAB press	WFCDL10PLATE
15" CDLWESFAB press	WFCDL15PLATE
20" CDI WESEAB press	WFCDL20PLATE



- > Reclinable press (0, 45 and 90 degrees with the cart option) to facilitate the replacement of filter papers;
- > Removable pump kit (to use on another filter press).

	7" presses	10" presses
Short filter press + manual diaphragm. pump 3 hollow / 2 waffles	WFCDL7M	-
3 hollow / 2 waffles	WFCDL732	WFCDL1032
4 hollow / 3 waffles	WFCDL743	WFCDL1043
7 hollow / 6 waffles	WFCDL776	WFCDL1076
8 hollow / 7 waffles	WFCDL787	WFCDL1087
Available options:		
Air dia. pump kit 1/2"	WFCDL7ADP12	WFCDL10ADP12
Dia. pump kit 120v 1/2" 5.3 GPM	WFCDL7EDP1253	WFCDL10EDP1253
Filter press cart	WFCDL7CH	WFCDL10CH
Air distributor option	WFCDL710AIRM	WFCDL710AIRM
Air inlet kit The air supply must be filtered using the 66345657K air filter kit.	WFCDL7AIRI	WFCDL10AIRI
Air outlet kit The air supply must be filtered using the 66345657K air filter kit.	WFCDL7AIRO	WFCDL10AIRO

2024 FILTER PRESSES | 109



ADVANTAGES (15" presses)

- > Tightening with a 12 ton hydraulic cylinder with food grade oil, pneumatic or manually operated (not necessary to have compressed air);
- > Drip tray connected to the pump (Useful for closed loop de-sugaring or for pumping syrup from the tray);
- > Bypass valve installed on the front plate for greater efficiency;
- > Drainage of the inlet and outlet in the drip tray through the front plate;
- > Air drainage (optional);
- > Reverse air flow in the press outlet to extend filtration (optional).

15" presses
WFCDL1576
WFCDL1587
WFCDL1598
WFCDL15109
WFCDL15ADP12
WFCDL15ADP1
WFCDL15EDP1253
WFCDL15DEF
WFCDL15AIRI
WFCDL15AIRO



AIR INLET KIT: Allows air to be pushed through the inlet to drain the syrup remaining in the filter press at the end of filtration.

AIR OUTLET KIT: When the filter press is partially blocked and the syrup flow slows, this option allows air to be pushed through the outlet to replace the contents of the filter press to extend the operating time before cleaning.

ADVANTAGES (20" presses)

- > Easy paper installation
- > Larger filtration capacity
- > Frame on wheels
- > Syrup pan underneath
- > Filtration capacity between 15 to 50 barrels
- > Hollow plates 3" thick

	20" presses
8 hollow / 7 waffles	WFCDL2087
9 hollow / 8 waffles	WFCDL2098
10 hollow / 9 waffles	WFCDL20109
Available options:	
Avaitable options.	
Air dia. pump kit 1"	WFCDL20ADP1
·	WFCDL

ALLOWS YOU TO SEE THE QUALITY OF THE SYRUP AT ALL TIMES Offered on all our models



Clamped sight glass ferrule 1-1/2" 6600150

Clamped sight glass ferrule 2" 6600200



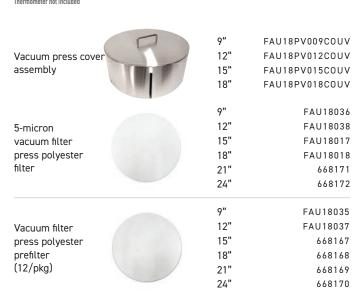
110 | VACUUM FILTER PRESSES

CDL VACUUM FILTER PRESSES

Syrup filter tank and filter press. Available in 9", 12", 15" and 18" sizes.

Includes: 1 filter and 12 prefilters

9" 3.6 US GAL. Thermometer included		Up to 400 taps	FAU18PV009K	
12"	9 US GAL.	Up to 800 taps	FAU18PV012	
15"	14 US GAL.	800 to 1 800 taps	FAU18PV015	
18"	19 US GAL.	1 800 to 3 600 taps	FAU18PV018	









ELECTRIC DIAPHRAGM PUMP KIT

Quick and easy installation. For filter press pumping or hot syrup transfer.

Motor 115V 5.3 GPM | 60 PSI

Electric diaphragm pump with support



669653A

FILTER PRESS PUMPS



1/2" Diaphragm pump (aluminum)

669585

1" Diaphragm pump (aluminum)

669601

PREWFI

ACCESSORIES







A-B	C		D
A	545 Celite filter aid 10 lb		66825
В	545 Celite filter aid 50 lb	* Product available	66826* e in limited quantity.
C	Dicalite filter aid 50 lb	, round available	66838
D	CDL filter aid 50 lb		6683CDL
	5-1/4" filter papers	pkg 200	66817
	7" filter papers	pkg 400	66828
	7" filter papers with wing	s pkg 400	66859
	10" filter papers	pkg 400	66829
	15" filter papers for CDLWESFAB filter pesses	pkg 250	WFCDL668015
	15" filter papers	pkg 250	668015
	20" filter papers 2 holes	pkg 250	668221
	10" filter papers with wings	pkg 400	66801
	20" filter papers 3 holes with wings	pkg 250	668224
LUBEX-FG	Food grade grease		66530



	7" press felt filters	pkg 12	66827
	10" press felt filters	pkg 12	66830
	15" press felt filters for CDLWESFAB filter presses	pkg 7	WFCDL668015F
	20" press felt filters 2 holes	pkg 7	66820
	20" press felt filters 2 double holes		668206
7	20" press felt filters 3 double holes	pkg 7	66850
1	Self-cleaning press felt filters		66852
	Polyester #8 felt cone 5 mic.		66814
	Polyester #8 felt cone 1 mic.		668163
	#5 cone filter		FILC05







/	24" x 24" flat filter	FILF24
	36" x 36" flat filter 5 mic.	66211
	36" x 36" flat polyester filter 1 mic.	668164

Bucket pre-filter

STAINLESS STEEL BARRELS

The CDL barrel is designed according to the recommendations of the **Federation of Maple Syrup Producers of Quebec.**



Capacity: 13 IMP. GAL. (15 US GAL.) Empty weight (Tare): 29 lb 1 plastic cap (2" center)

66819R

Capacity: 34 IMP. GAL. (40 US GAL.) Empty weight (Tare): 48 lb 2 plastic caps (2" off-center)

Capacity: 34 IMP. GAL. (40 US GAL.) Empty weight (Tare): 48 lb 2 plastic caps (2" and 3/4" off-center)

66813

Capacity: 34 IMP. GAL. (40 US GAL.) Empty weight (Tare): 49.6 lb 2 plastic caps - 2" (one center and one off-center)



Capacity: 45 IMP. GAL. (55 US GAL.) Empty weight (Tare): 59 lb 2 plastic caps (2" and 3/4"off-center) 668161

Models may differ from those shown.

ADVANTAGES

- > All lower joints completely welded;
- > Designed for the complete drainage of syrup or washing water;
- > Drip hole on top; No hole on the side;
- > Edges with pronounced curves facilitating the handling of the barrels;
- > Same dimensions as conventional galvanized barrels;
- > Stackable.

PUMP AND BARREL TRANSFER



Pneumatic stainless steel barrel pump

DRUPUM

ADVANTAGES

- > Allows you to empty a barrel of syrup faster;
- > Quicker than a pump;

- > Empty barrels of syrup without making a mess;
- > Very easy to use.



1" Teflon barrel transfer

6150P1

B 5/8" Teflon barrel transfer

6150P58



BARREL CAPS AND ACCESSORIES

HANDLING ACCESSORIES FOR BARRELS



2" stainless steel cap

BUNGSS



2" plastic cap (Can be used with bag 663332) 660057



3-wheel stainless steel cart

676055S



2" plastic cap for barrels (Large thread / hole 3/4 "NPT

in center)

BUNG06



Stainless steel lever

671092



Stainless steel holder for barrel liner

678952



Stainless steel health barrel key

67ECHBA



Barrel lifter with pulley and cord

665045



Barrel wrench

662285



Barrel wrench 662282

WATCH

OUR VIDEOS

ANYWHERE... ANYTIME.

www.cdlinc.ca/en/videos www.cdlusa.com/videos



MAPLE CREAM MACHINES



MAPLE SUGAR MACHINES



Maple cream machine 8 L 110 V	Brass pump	668828	Single 8" automatic maple sugar r
Maple cream machine 16 L 220 V	Brass pump	668827	Double 8" automatic maple sugar
Maple cream machine 8 L 110 V	Stainless steel pump	668828S	ADVANTAGES > Fully automated;
Maple cream machine 16 L 220 V	Stainless steel pump	668827S	 Uniform granulation; Can function without


machine - 110 V 668855A

668856A r machine - 220 V

- supervision;
- > Available without automation if requested;
- > Made of stainless steel;
- > 3 in 1: mixer, grinder and dryer;

- > Self-cleaning with hot water;
- > 2 possible modes, "small granules" for brown sugar or "large granules" for larger grains.
- > Produces between 17 and 35 pounds of sugar in approximately one hour of operation.

CANDY MACHINES



A	Candy machine (motor included)	ECB0100A
В	Auger and pan	ECBMW301
C	Extra pan	ECBMP101
	Motor 1/4 HP	660002

BEGINNER BOTTLING KIT



PURCHASE THE ELECTRIC OPTION TO COMPLETE YOUR KIT!

DESIGNED TO MAINTAIN THE SYRUP AT A PROPER TEMPERATURE TO BOTTLE EFFICIENTLY.

1 500 W electric element with thermostat. Can be installed on a 16x16 water jacketed tank (67316M)

664934A

Spacer designed to directly bolt on the propane cooker support. 67423



MIPT	TUBE	
1/2"	3/4"	SDE050
3/4"	1"	SDE075
1"	1"	6788991D2
MIPT	TUBE	
1-1/4"	1-1/2"	SDE125
1-1/2"	2"	SDF150



OTHER



Propane burner 66803 R-65



Electric bottling valve Includes 3 stainless steel tips: 67217 1/4", 3/8", 1/2"



Bottling valve (coffee type) + 67212A 3/4" reducer x M16



Bottling valve ECDVP804 3/8", 90°



ECDVP805



Bottling nozzle for water jacketed tank 3/8" elbow x 3/4" mipt

67BM12




Bottling nozzle for water jacketed tank 1/2" elbow x 1/2" mipt

6788991B2



ROUND CANS WITH LIDS

STAND OUT FROM THE CROWD WITH THESE TYPICAL SUGARING SCENES!



Pure maple syrup | 540 ml, 200/case 6630250







Organic | 540 ml, 200/case 6630250B







Pure maple syrup | 540 ml, 200/case 663000190



CABIN TIN CAN FRENCH/ENGLISH LITHOGRAPH

SIZE QTY/CASE

250 ml 100 EXTC0250C*
500 ml 100 EXTC0500C*

* First come, first served.

SECONDERABLE ABSOLUMENT PUR

CAN SEALERS



Ives Way manual can sealer 66774300 Master manual can sealer 66777 Master automatic can sealer 66824

CARDBOARD BOXES FOR CANS



8 x 540 ml Package of 25 66832



8 x 540 ml avec poignée Package of 25 66834



24 x 540 ml Package of 25 66833



Bronw box 8 x 540 ml Package of 25 6683219PL









360044

25



SIZE	PRODUCT CODE	QTY/BOX
100 ml	3601000	100
250 ml	3602500	100
500 ml	3605000	100
1 L	3600010	100
2 L	3600020	50
41	3600440	25



SIZE	PRODUCT CODE	QTY/B0X
3.4 oz	EXCD0101U	100
½ pint	EXCD0261U	100
1 pint	EXCD0501U	100
1 quart	EXCD1001U	100
½ gallon	EXCD2001U	50
1 gallon	EXCD4401U	25



4 L











1" Round stickers (500 per roll)

66020H 6602IN INDIANA OHIO PENNSYLVANIA 6602ME MAINE 6602PA 6602MA MASSACHUSETTS 6602VT VERMONT 6602MI MICHIGAN 6602WV WEST VIRGINIA 6602NH NEW-HAMPSHIRE 6602WI WISCONSIN 6602NY NEW-YORK



118 | PLASTIC JUGS 2024



PLASTIC JUGS







SIZE	PRODUCT CODE	QTY/BOX	SIZE	PRODUCT CODE	QTY/BOX
40 ml	728140040	100	40 ml	EXCR00410	100
100 ml	72814100	100	100 ml	EXCR01010	100
250 ml	72814250	100	250 ml	EXCR02610	100
500 ml	72814500	100	500 ml	EXCR05010	100
1 L	72814001	100	1 L	EXCR10010	100
2 L	66925	50	2 L	EXCR20010	50
4 L	72814004	24	4 L	EXCR40010	24

SIZE	PRODUCT CODE	QTY/BOX
1.36 oz	EXCR0041♥	100
3.4 oz	EXCR0101♥	100
½ pint	EXCR0261♥	100
1 pint	EXCR0501♥	100
1 quart	EXCR1001♥	100
½ gallon	EXCR2001♥	50
1 gallon	EXCR4001♥	24

For specific states, replace the 🏶 by:

IN for

WV for

MA for

Michigan

Indiana

Pennsylvanie

Massachusetts

Virginie Occidentale

PLAIN PLASTIC JUGS





ONLY AVAILABL
IN THE USA

SIZE	PRODUCT CODE	QTY/BOX
½ pint	EXCR0260	100
1 pint	EXCR0501PL	100
1 quart	EXCR1001PL	90
½ gallon	EXCR2000	50
1 gallon	EXCR4001PL	22

CDL COLLECTION ROUND JUGS

for

N

NH for

All States

New York

Maine Wisconsin

New Hampshire



BROWN PLASTIC CAPS FOR JUGS



Cap for jugs (40 ml & 100 ml)	Bag of 12	661386
Cap for jugs (250 ml to 4 L) new threads	Bag of 12	6628400



MODERN AND MAPLE LEAF

CAPS NOT INCLUDED





MODERN

MAPLE LEAF

	SIZE	PRODUCT CODE	QTY/B0X	CAP CODE
	100 ml	EXBV0100M	36	661374 (GOLD)
Α	250 ml	EXBV0250M	12	661374 (GOLD)
	500 ml	EXBV0500M	12	661388 (GOLD)
	50 ml	EXBV0050AU	48	661378 (GOLD)
	100 ml	EXBV0100AU	12	661374 (GOLD) CAPK25 (BROWN)
В	250 ml	EXBV0250AU	12	661374 (GOLD) CAPK25 (BROWN)
	500 ml	EXBV0500AU	12	661388 (GOLD) CAP500 (BROWN)

GALLONE

CAPS NOT INCLUDED





	SIZE	PRODUCT CODE	QTY/B0X	CAP CODE
	40 ml	EXBVRH50	48	661378 (GOLD)
	250 ml	EXBVRH250	12	661377 (BLACK) 661390 (BROWN)
A	500 ml	EXBVRH500	12	661377 (BLACK) 661390 (BROWN)
A	1 L	EXBVRH1000	6	661377 (BLACK)
	½ gal.	EXBVRH2000	6	661391 (BROWN) 661381 (WHITE) 72838000N (BLACK)
	1 gal.	EXBVRH4000	4	661391 (BROWN) 661381 (WHITE) 72838000N (BLACK)
В	250 ml	EXBV0250GL-12	12	661388 (GOLD) CAP500 (BROWN)
D	500 ml	EXBVRH500M	12	661388 (GOLD) CAP500 (BROWN)

В

FLAT

CAPS NOT INCLUDED







	SIZE	PRODUCT CODE	QTY/BOX	CAP CODE
	250 ml	EXBV0250L	12	661376 (WHITE) 661386 (BROWN) 661384 (BROWN)
A	375 ml	EXBV0375	12	661376 (WHITE) 661386 (BROWN) 661384 (BROWN)
	500 ml	EXBV0500	12	661376 (WHITE) 661386 (BROWN) 661384 (BROWN)
D	8 oz	EXBV0252	12	661376 (WHITE) 661384 (BROWN)
D	12 oz	EXBV0377	12	661376 (WHITE)

FLASK

CAPS NOT INCLUDED



SIZE	PRODUCT CODE	QTY/B0X	CAP CODE
200 ml	BOTHF2	12	661384 (BROWN) CAP500 (BROWN)



Very competitive skid pricing. Call your local CDL store for details.

BASQUE

CAPS NOT INCLUDED



SIZE	PRODUCT CODE	QTY/B0X	CAP CODE
250 ml	EXBV0250B	12	661377 (BLACK) 661390 (BROWN)
500 ml	EXBV0500B	12	661377 (BLACK)

BASQUE SNOWMAN

CAPS NOT INCLUDED



SIZE	PRODUCT CODE	QTY/BOX	CAP CODE
250 ml	EXBV0250BSM*	12	661377 (BLACK) 661390 (BROWN)

* First come, first served.

BASQUE 4 SUGARING SCENES

CAPS NOT INCLUDED



SIZE







CAP CODE

661377 (BLACK) 250 ml 12 EXBV0250BI* 661390 (BROWN)

QTY/BOX

* First come, first served.

BASQUE 4 CHRISTMAS SCENES

CAPS NOT INCLUDED



SIZE







QTY/BOX

PRODUCT CODE 250 ml EXBV0250BC*

12

661377 (BLACK) 661390 (BROWN)

CAP CODE

* First come, first served.

BASQUE ANIMALS

PRODUCT CODE

CAPS NOT INCLUDED









ORIGNAL LOUP CHEVREUIL GEAI BLEU SIZE PRODUCT CODE QTY/BOX CAP CODE 661377 (BLACK) 250 ml 12 EXBV0250BPM00SE * 661390 (BROWN) 661377 (BLACK) B 250 ml EXBV0250BPW0LF* 12 661390 (BROWN) 661377 (BLACK) C 250 ml EXBV0250BPDEER* 12 661390 (BROWN) 661377 (BLACK) 250 ml EXBV0250BPJAY* 12 661390 (BROWN)

* First come, first served.

CAPS SOLD FOR 250ML DECORATED AND PLAIN BASQUES





BASQUE PLASTIC CAPS

Black plastic caps	Bag of 12	661377
Brown plastic caps	Bag of 12	661390





DECANTER

CAPS NOT INCLUDED



CAP CODE	QTY/B0X	PRODUCT CODE	SIZE
661381 (WHITE) 72838000N (BLACK)	12	EXBV016	16 oz
661381 (WHITE) 72838000N (BLACK)	12	EXBV032	32 oz

GRAND LINE AND SAUCE

CAPS NOT INCLUDED







	SIZE	PRODUCT CODE	Q1Y/BUX	CAP CODE
A	1 L	EXBV1000G	12	661376 (WHITE) 661386 (BROWN) 661384 (BROWN)
В	350 ml	EXBV0350S2	12	72838000N (METAL) 661381 (WHITE) 661391 (BROWN) 661396 (BLACK)





Shrink band 38 mm, 250/bag

60160

WHISKY CAPS NOT INCLUDED



SIZE	PRODUCT CODE	QTY/BOX	CAP CODE
1 L	EXBV1000S	12	661376 (WHITE) 661386 (BROWN) 661384 (BROWN)

CAPS

WHITE PLASTIC CAPS



28 mm x 400	Bag of 12	661376
38 mm x 400	Bag of 12	661381
38 mm x 400		661381AL

BROWN PLASTIC CAPS



2/ 1/ /00	Dom of 10	CADKAE
24 mm x 400	Bag of 12	CAPK25
28 mm x 400	Bag of 12	661384
31.5 mm x 400	Bag of 12	661390
38 mm x 400	Bag of 12	661391
28 mm x 410	Bag of 12	CAP500

BLACK PLASTIC CAPS



18 mm x 400	Bag of 12	CAP05B
28 mm x 400	Bag of 12	661379
31,5 mm x 400	Bag of 12	661377
38 mm x 400	Bag of 12	661396

GOLD PLASTIC CAPS

18 mm x 400	Bag of 12	661378
24 mm x 400	Bag of 12	661374
28 mm x 400	Bag of 12	661388



METAL CAPS

Lid for CAN250 and CAN500 cans

LID250500*

* First come, first served.

PLASTIC CAPS / TAMPER EVIDENT



28 mm x 400	Bag of 12	661382 (WHITE)
28 mm x 400	Bag of 12	661386 (BROWN)
28 mm x 400	Bag of 12	661385 (GOLD)
28 mm x 400	Bag of 12	CAPKB5 (BLACK)

GOLD CAPS FOR GLASS BOTTLES

GOLD CAPS



30,5 x 42 mm, 100/box EXCAP210

34 x 52 mm, 100/box EXCAP310



SHORT ROUND JARS

LIDS NOT INCLUDED



SIZE	PRODUCT CODE	QTY/BOX	CAP CODE
40 ml	EXPO40	24	728445
125 ml	EXP0125	12	72843000
250 ml	EXPO250	12	728470
375 ml	BOTS37	12	728470
750 ml	BOTS75	12	CAPG82

LONG ROUND JARS

LIDS NOT INCLUDED



SIZE	PRODUCT CODE	QTY/BOX	CAP CODE
250 ml	BOTT25	12	CAPG53
375 ml	BOTT37	12	788490
500 ml	BOTT50	12	788470
750 ml	BOTT75	12	728470

SIZE

METAL LIDS







	SIZE	PRODUCT CODE	QTY/B0X	CAP CODE
	45 ml	EXPOH045-24	24	728445
Α	110 ml	EXPOH110-12	12	72843000
Α	190 ml	EXPOH190-12	12	788490
	270 ml	EXP0H270-12	12	788470
D	380 ml (500 g honey)	B0T380	12	CAPHC7, CAPWF7, CAPPC7, 728470
В	780 ml (1 kg honey)	B0T780	12	CAPHC8, CAPWF8, CAPPC8, CAPG82

38 mm x 400	Black	12	72838000N
43 mm	Gold	12	728445
48 mm	Gold	12	72843000
53 mm	Gold	12	CAPG53
58 mm	Gold	12	788490
63 mm	Gold	12	788470
63 mm	Black		7884863N
70 mm	Gold	12	728470
70 mm	Black	12	728471
82 mm	Gold	12	CAPG82

QTY/BAG

PRODUCT CODE



82 mm





	SIZE	QTY/BAG	PRODUCT CODE
A	70 mm	12	CAPHC7
Α	82 mm	12	CAPHC8
D	70 mm	12	CAPWF7
В	82 mm	12	CAPWF8
r	70 mm	12	CAPPC7

12

SAMPLE JARS



30 ml jars EICOL016
Cap only EXBSCAP16

CAPPC8

PLASTIC BOTTLES



	SIZE	QTY/BOX		PRODUCT CODE
		OXYGEN BA	RRIER BOTTLE	
Α	500 ml	150		661500
В	1 L	90		661000
С	2 L	50		660020-50
D	4 L	40		660400
FREEZER JUG				
Ε	4 L	1		EXSH4P
		PLAS	TIC JUG	
F	10 L	1		JUG210
		FIVE GALLON	BLUE CONTAINER	
G	18.9 L	1	ONLY AVAILABLE IN THE USA	EXBPL005

EXTRA CAPS FOR OXYGEN BARRIER BOTTLES AND FREEZER JUG



CARDBOARD BOXES

DESCRIPTION	SIZE	PRODUCT CODE
With handle	8 x 375 ml	668375*
With handle	8 x 500 ml	664350
Without handle	12 x 375 ml	612375



PLASTIC CONTAINERS



included

caps included



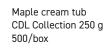
With security seal

250 g Lock container, **CDL** Collection 500/box

66250001



ONLY AVAILABLE IN CANADA



61250001



ONLY AVAILABLE IN CANADA

Maple cream tub CDL Collection 500 g 500/box

61500001



ONLY AVAILABLE IN CANADA



61250001B



ONLY AVAILABLE IN CANADA



500/box

FOR **ORGANIC CERTIFIED** PRODUCERS

IDEAL FOR COTTON CANDY





B




			_
A	Beige plastic container for maple cream 250 g 100/box	ONLY AVAILABLE	TUBB25*
	Beige plastic container for maple cream 500 g 100/box	IN CANADA	TUBB50*
	1/2 lb tub 100/box	ONLY AVAILABLE IN THE USA	EXCUL251U
	1 lb tub 100/box	EXCUL501U	
В	4 oz. granulated sugar container		EXPLSUG4
	8 oz. granulated sugar container	EXPLSUG8	
٥	Clear Secure Tamper Evident round container 34oz (1L) 250/b	667010	
U	Clear Secure Tamper Evident rour	667904	

^{*} Product available in limited quantity.



* First come, first served.

WOODEN STICKS



CANDY BOXES



12 cavities, 4-1/2" x 6" 60115

25 cavities, 4-1/2" x 9" 60128



One bite candy box 60101



1" brown paper cups pkg 1 000 EXBB0251

6 cavity box, 3-1/2" x 4-5/8"



15 cavity box, 7" x 4" x 1"



Two bite candy box 60102



1-3/4" white paper cups pkg 1 000 EXBB0101

CONES, BOXES AND SUPPORTS



	72/box	66137
Α	900/box	66138
	1914/box	661914
D	6 holes 25/box	ECBCOR06-25
D	12 holes 25/box	ECBCOR12-25
C	Plastic cone holder, 64 cavities	666315

GLUCOSE AND POWDER GENUGEL



2,25 kg 6680801
For the hardness of sweets and lollipops

25 kg
For the hardness of sweets and Iollipops
66808



200 g
For the hardness of sweets and Iollipops
72926170

HANG TAGS AND ELASTICS



A

B



B



C

DESCRIPTION	PRODUCT CODE	QTY/PKG
Hang tag ONLY AVAILABLE IN CANADA	HANTAG	100
Hang tag	NECBRO	100
Golden elastic	EXECMEL6G	100

cdlinc.ca | cdlusa.com

SELF-ADHESIVE LABELS







	DESCRIPTION	DIMENSION / DESCRIPTION	QTY/ROLL	PRODUCT CODE
A	Nutrition Facts	MED. NUTRI. LAB. MAPLE SYRUP 250	250	NFME25
В	None	2-1/2" H x 2-1/8" L	250	LABNSB
	250 ml	2-1/2" H x 2-1/8" L	250	LABN25
	None	3-5/8" H x 2-3/4" L	250	LABNLB
	500 ml	3-5/8" H x 2-3/4" L	250	LABN50
	1L	3-5/8" H x 2-3/4" L	250	LABN01

SIGNS AND FLAGS





B



C

Α





Ε

D

	DESCRIPTION	PRODUCT CODE
	24" x 36" metal sign	ECMS2436
Α	10" x 14" plastic sign	ECMP1014
	24" x 36" plastic sign	ECMP2436
В	20" x 30" plastic sign	SIGNGR
C	18" x 24" coroplast sign	SIGNYE
D	20" x 30" coroplast sign	SIGNAM
Е	Flag	663660

SYRUP GRADING SELF-ADHESIVE LABELS





Complete selection available online. Visit our webstore for the complete listing.

BOOKS







DESCRIPTION

The Maple Syrup Cookbook - 3rd edition (Offers recipes for breakfasts, appetizers, beverages, pastries and desserts.)

ECCB00K3

PRODUCT CODE

Backyard Sugarin' (An excellent guide for people who would like to start producing maple syrup for pleasure or personal enrichment.)

ECBYSMAN4

The Maple Syrup Cookbook (Offers recipes for breakfasts, appetizers, beverages, pastries and desserts.)

ECCBOOK2



Several other books available. Visit our webstore for the complete listing.

PLASTIC MOLDS







	A HARD CANDY	B SUCKER CANDY	C CHOCOLATE
	DESCRIPTION	CAVITY/QTY	PRODUCT CODE
		25	ECMSH479
	Flowers, fruits, nuts		
A	Small hearts	18	ECMS0204
A	Maple leaves	12	ECMS3185
	Rectangles	20	ECMS3029
	Stars	20	ECMSH227
	Barrels	7	ECMS3205*
	Baseball	6	ECMS3043
	Snowmen	6	ECMSH404
	Hearts	6	ECMSH324
	Maple leaves	6	ECMS3450
	Frogs	5	ECMS3303
В	Rabbits (female)	5	ECMSH254
	Apples	6	ECMS3190
	Rounds	3	ECMS0573
	Smiles (big)	4	ECMSH962
	Smiles (small)	6	ECMSH961
	Santa Claus heads	6	ECMSG214
	Tractors	4	ECMS1219
	Squares	20	EMCC071
С	Maple leaves	12	EMCC0121
	Assorted designs	12	EMCC055
	Pyramids	12	EMCC129
	Rounds	12	EMCC070
	Farm animals (for suckers)	4	EMCS11219
	Cow (for suckers)	5	ECMS3624

* First come, first served.

RUBBER CANDY MOLDS



- > Made of food grade silicone
- > Unique design for added stability when pouring
- > Entirely self supporting
- > Three high sides for quick filling without making a mess, giving a uniform quality products without waste.
- > Uniform cavities giving perfect results every time.



MSEM2420

STAINLESS MOLDS



250 g (35 per box)	72054250
500 g (25 per box)	72054500
Adjustable table	72924060

SUCKER BAGS AND STICKS

DESCRIPTION	DIMENSIONS	QTY/PKG	PRODUCT CODE
Cellophane bags	4-3/4" x 6-3/4"	100	ECMSC406
Cellophane bags	3" x 4"	100	ECMSC304
Plastic bags	3" x 5"	100	ECMSS305
Plastic bags	4" x 5"	100	ECMSS405
Sticks	3-3/4"	1 000	ECMSB375
Sticks	4-1/2"	1 000	ECMSB450

DISPENSER





B

Tape dispenser

661150

B White tape for dispenser 9 mm x 66 m

661161



The CDL experience translates into personalized service at each stage of your maple sap processing.

Just like a family, our maple experts make suggestions and guide you so that the quality of your harvest meets your expectations and those of your consumers here and abroad.

ONTARIO CORPORATE STORES **AND SALES REPRESENTATIVES**

CDL CENTRAL ONTARIO

2907, Highway 11 N Oro-Medonte Ontario LOL 2E0 P. 705-487-3331 P. 1-800-959-9192 (Ontario only) atkinson@cdlinc.ca

Sales Representatives:

Peter Sevelka

Kawartha Lakes, Peterborough, Toronto, Simcoe County, North Cumberland, Haliburton

C. 705-350-1003 peter.sevelka@cdlinc.ca

Bill Hubbert

East Parry Sound, Manitoulin, Nipissing, North Haliburton, North Muskoka, Sudbury, **Timiskaming**

C. 705-788-4582 bill.hubbert@cdlinc.ca

Xaver Kargl

East Parry Sound, Manitoulin, Nipissing, North Haliburton, North Muskoka, Sudbury, **Timiskaming**

C. 705-542-9357 xaver.kargl@cdlinc.ca

CDL WESTERN

3301. Perth Road 180. RR#2 Staffa Ontario NOK 1Y0 T. 519-345-0259 western@cdlinc.ca

Sales Representatives:

George Roney

Brant, Bruce, Chatam-Kent, Elgin, Essex, Haldiman, Hamilton, Huron, Lambton Middlesex, Niagara, Norfolk, Oxford, Perth

C. 519-949-1954 george.roney@cdlinc.ca

Michael Murphy

South Western Ontario

T. 519-345-0259 michael.murphy@cdlinc.ca

CDL LANARK COUNTY

38, Dufferin Street Perth. Ontario K7H 3A4 T. 613-259-5554 lanark@cdlinc.ca

Sales Representatives:

Neil Cruise

Frontenac, Grenville, Hasting, Lanark, Lennox & Addington, Leeds, Ottawa, Prince Edward County, Renfrew

C. 450-512-2619 neil.cruise@cdlinc.ca

Shawna Jenkins

C. 613-200-2872 shawna.jenkins@cdlinc.ca

CDL GREY COUNTY

245794, Southgate Road 24 Proton Station Ontario NOC 1L0 T. 519-379-7021 enos.martin@cdlinc.ca

Sales Representatives:

Enos Martin

Grey, Wellington County, Dufferin County, Waterloo

C. 519-379-7021 enos.martin@cdlinc.ca

Jonathon Martin

Grey, Wellington County, Dufferin County, Waterloo

C. 519-379-1795 jonathon.martin@cdlinc.ca

CDL EASTERN

3464, Station Street Monkland Ontario K0C 1V0 T. 613-346-0333 eastern@cdlinc.ca

Sales Representatives:

Rob Berkvens

Stormont, Dundas, Glengarry C. 613-551-3333 T. 613-346-0333 rob.berkvens@cdlinc.ca

NEW-BRUNSWICK CORPORATE STORES AND SALES REPESENTATIVES

CDL ST-QUENTIN

7, rue Canada Saint-Quentin NB E8A 1J2 T 506-235-9100 stquentin@cdlinc.ca

Sales Representatives:

Michael Boucher

New-Brunswick

C. 506-740-6675 michael.boucher@cdlinc.ca

Jacques St-Pierre

New-Brunswick (North-West)

C. 418-860-7447 jacques.st-pierre@cdlinc.ca

CDL ACADIE

1873, rue Bellechasse, Paquetville NB E8R 1M9 P. 506-764-3280 acadie@cdlinc.ca

Sales Representatives:

Marc Chiasson

Acadie, Moncton, New-Brunswick (North-East)

C. 506-727-8699

marc.chiasson@cdlinc.ca

Eric Haché

New-Brunswick (South), Nova Scotia, Prince Edward Island C. 506-381-0855 eric.hache@cdlinc.ca

EUROPEAN REPRESENTATIVES

NORDIQUE AND EAST

Sales Representatives:

Ervins Labanovskis Europe (Nordique and East)

P. 371 21075968 ervins.labanovskis@birchsapcdl.com

WEST

Sales Representatives:

David Clément Europe (West)

P. 06 86 24 46 31 david.clement@birchsapcdl.com

ONTARIO DISTRIBUTORS

RMG FAMILY **SUGAR BUSH**

11866 W. Thompson Road Rudyard

Michigan 49780

T. 906-478-3038

F. 906-478-7830

C. 906-322-0765

mjross@lighthouse.net

KENTVALE **HOME HARDWARE**

712, K-line Road Richards Landing Ontario POR 1J0 T. 705-246-2002 F. 705-246-2361 kentvale.merchants@gmail.com

NORTHWAY HOME HARDWARE

4231, Perth Road, Inverary Ontario K0H 1X0 T1.613-353-7000 T2.613-353-2155 northway@kingston.net

EUROPEAN DISTRIBUTORS

FAMILLE MICHAUD (FRANCE)

Domaine Saint-Georges 9, chemin de Berdoulou CS 30027 - 64290 Gan France

T. +33 (0) 5 59 21 92 60 magasinapicole@famillemichaud.com



UNITED STATES CORPORATE STORES AND SALES REPRESENTATIVES

CDL ST. ALBANS (HEAD OFFICE)

3 Lemnah Drive St. Albans, VT 05478 T. 802-527-0000 F. 802-524-3666 T. F. 800-762-5587 stalbans@cdlusa.net

Sales Representative:

Korv Woods

Corporate Monitoring Sales & Automation

C. 802-782-6492 korv.woods@cdlusa.net

Mitchell Charron

Franklin County, VT **Used Equipment Specialist** C. 802-393-9092

mitchell.charron@cdlusa.net

Nick Atherton

Franklin County, VT C. 802-309-9610 nick.atherton@cdlusa.net

CDL MORRISVILLE

559 Harrel Street Morrisville, VT 05661 T. 802-851-8232 F. 802-851-8153 morrisville@cdlusa.net

Sales Representative:

Larrs Hardy

Lamoille, Chittenden & Washington Counties, VT C. 802-782-5633 larrs.hardy@cdlusa.net

CDL NORTHEAST KINGDOM – THE PICK & SHOVEL

54 Coventry Street Newport, VT 05855 T. 802-334-8370 F. 802-334-1218 pick.maple@comcast.net

CDL RUTLAND

NEW LOCATION

5227 Route 103 Cuttingsville, VT 05738 T. 802-725-8040 F. 802-725-8097 rutland@cdlusa.net

Sales Representative:

Zack Maniery Rutland County, VT C. 802-762-5587

zack.maniery@cdlusa.net

CDL OHIO

4508 York Street Farmdale, OH 44417 T. 330-506-3025 ohio@cdlusa.net

Sales Representative:

Jerad Sutton

Ohio C. 330-506-3025 jerad.sutton@cdlusa.net

CDL ENOSBURG

257 Pearl Street Enosburg Falls, VT 05450 T. 802-933-4279 F. 802-933-6908 enosburg@cdlusa.net

Sales Representative:

Zel Larivee

Franklin County, VT C. 802-782-2824 zel.larivee@cdlusa.net

CDL BRISTOL

35 Jackman Drive Bristol, VT 05443 T. 802-453-4335 bristol@cdlusa.net

Sales Representative:

Ben Shepard

Addison, Orange, S. Caledonia, Washington Counties, VT, Southern VT, MA

C. 802-373-2799 ben.shepard@cdlusa.net

CDL BARRE – **MILES SUPPLY**

143 Boynton Street Barre, VT 05641 T. 802-476-3963 cgalfetti@milessupply.com

CDL LANCASTER

393 Main Street Lancaster, NH 03584 T. 603-788-2600 F. 603-788-3998 lancaster@cdlusa.net

Sales Representative:

Will Streeter

New Hampshire C. 603-520-5725 will.streeter@cdlusa.net

CDL MASSACHUSETTS **QSH MAPLE SUPPLIES/** MIKE QUINN

78 Main Street Northfield, MA 01360 T. 413-225-3245 mike.quinn@cdlusa.net

Sales Representative:

Michael Quinn

Massachusetts, Southern VT, CT, RI C. 413-834-5083 mike.quinn@cdlusa.net

CDL COLTON, NY

239 Tucker Rd Colton, NY 13625 T. 802-582-0628



Sales Representative:

Micah Murray T. 802-582-0628

micah.murray@cdlusa.net

CDL NORTHEASTERN, NY

1036 Slosson Road West Chazy, NY 12992 T. 518-493-3043 F. 518-493-2153 nenv@cdlusa.net

Sales Representative:

Mike Parker

Northeastern NY C. 518-420-4497 parkerfamilymaple@yahoo.com

CDL WESTERN NY

5704 State Route 19A Castile, NY 14427 T. 585-493-5102 F. 585-493-5105 wny@cdlusa.net

Sales Representative:

Gordy Putman

Western NY C. 585-322-5507 whisperingbrookfarms@gmail.com

CDL JOHNSTOWN, NY

116 Lagrange Road Johnstown, NY 12095 T. 518-705-4002 johnstown@cdlusa.net

Sales Representative:

Stephen Savage

Southwestern NY C. 518-421-6090 stephen.savage@cdlusa.net

CDL PENNSYLVANIA

91 Patterson Road Westfield, PA 16950 T. 814-628-2082 F. 814-367-4087 T. F. 1-855-501-2771 pa@cdlusa.net

Sales Representative:

Tim Eldridge

Northern Pennsylvania C. 814-367-7811 tim.eldridge@cdlusa.net

CDL SOUTHERN PENNSYLVANIA

246 Sugar Cake Road Somerset, PA 15501 T. 724-953-5765 spa@cdlusa.net

Sales Representative:

Mike Lynch

Southern PA, IN, WV, OH, IL C. 814-442-3680 mike.lynch@cdlusa.net

CDL MAINE

319 US Route 2 East Wilton, ME 04294 T. 207-645-4000 F. 207-645-4003 maine@cdlusa.net

2024

Sales Representative:

Miguel Ibarguen

Maine

C. 207-578-0411 miguel.ibarguen@cdlusa.net

Josh Knipping

Eastern Maine

C. 207-944-2575 iosh.knipping@cdlusa.net

CDL MICHIGAN RMG FAMILY SUGAR BUSH

11866 West Thompson Road Rudyard, MI 49780 T. 906-478-3038 F. 906-478-7830 T. F. 1-800-50MAPLE(506-2753) mjross@lighthouse.net www.rmgmaple.com

Sales Representative:

Derek Ross

Michigan

C. 906-322-0765 upmaple@gmail.com

Doug and Debra DeGrave

Lee Wood & Bark River MI, SW Upper Peninsula MI C. 906-723-3723

CDL WISCONSIN **ROTH SUGAR BUSH**

Pete & Dawn Roth 656 Tower Drive Cadott, WI 54727 T. 715-289-3820 F. 715-289-3821 info@rothsugarbush.com www.rothsugarbush.com

James Adamski

Sales Representative:

WI, MN, NW Upper Peninsula MI C. 715-216-7855 cdladamski@gmail.com



UNITED STATES DISTRIBUTORS

ALASKA

ALASKA WILD HARVEST

5400 E Revolutionary Way Wasilla, AK 99654

Mike and Dulce East

Dba Kahiltna Birchworks

P. 907-373-1309 F. 907-373-1359 www.alaskabirchsyrup.com michael@alaskabirchsvrup.com

CONNECTICUT

LAMOTHE'S SUGAR HOUSE

89 Stone Road Burlington, CT 06013

Robert & Jean Lamothe P. 860-675-5043

www.lamothesugarhouse.com lamothesugarhouse@gmail.com

INDIANA

SWEET SPOT MAPLE

3590 N State Route 5 Shipshewana, IN 46565

Marcus Miller

P. 574-364-0538

sweetspotmaple@outlook.com

MAINE

SLATTERY'S FARM & MAPLE SUPPLY CO.

1381 Woodman Hill Road, P.O. Box 94 West Minot, ME 04288

Wavne & Joni Slattery P. 207-966-3643

slatbake2001@yahoo.com

LYLE & JO ANN MERRIFIELD

195 North Gorham Road Gorham, ME 04038

P. 207-892-5061 C. 207-415-3001 merfarm@aol.com

GILE'S FAMILY FARM

139 Waterboro Road. P.O. Box 634 Alfred, ME 04002

Stephen Gile/Frank Boucher

P. 207-324-2944 C. 207-432-4479 sgile@roadrunner.com

MASSACHUSETTS

DUFRESNE'S SUGAR HOUSE

113 Goshen Road Williamsburg, MA 01096

Keith Dufresne

P. 413-268-7509 C. 413-559-7072 sugarmaker@berkshiremaple.com

IOKA VALLEY FARM

3475 Hancock Road Hancock, MA 01237

Rob & Missy Leab

C. 413-441-5147

missy@iokavalleyfarm.com

MICHIGAN

DEVOOGHT'S GENERAL STORE

9229 US 41 S Skandia, MI 49885

Owen DeVooght

P. 906-942-7686 C: 906-362-4418

MINNESOTA

DON'S SUGAR SHACK

842 West Street Taylors Falls, MN 55084

Don Hansen

P. 612-201-1086 don@tfmaple.com

TIMBER'S SUGAR SHACK LLC

1037 1st Street NW Aitken, MN 56431

Tim and Amber Woodrow

P. 218-429-5805

timberssugarshack@gmail.com

NEW HAMPSHIRE

BASCOM MAPLE FARMS, INC.

56 Sugarhouse Road Alstead, NH 03602

Bruce Bascom

P. 603-835-6361 F. 603 835-2455 sales@bascommaple.com

D & D MAPLE SUPPLIES

5 Saw Mill Drive, Unit 8 Jaffrey, NH 03452

Dave Kemp

P. 603-532-8496 C. 603-562-6973 david.kemp7@myfairpoint.net

Scott Kemp

C. 603-801-4690

HICKS HARDWARE

120 Main Street Colebrook, NH 03576

P. 603-237-5531 F. 603-237-4190

SUNNYSIDE MAPLES, INC.

1089 Route 106 North Loudon, NH 03307

Mike Moore

P. 603-783-9961 C. 603-848-7091 sugarmaker@aol.com

OHIO

GORTNER'S MAPLE

1244 Township Road 13 West Salem, OH 44287

P. 419-869-7353 C. 419-651-2425 rdgortner@frontier.com

McINTIRE FARM

7029 Gurneyville Road Wilmington, OH 45177

Gregg McIntire

P. 937-302-6740

campg8440@gmail.com

RICHARDS MAPLE PRODUCTS

7955 Euclid Chardon Road Kirtland, OH 44094

Fred Ahrens

P. 440-268-4160 C.330-206-1606 fred@richardsmapleproducts.com

NEW YORK

DOMINIC'S HARDWARE AND SUPPLIES, INC.

5195 State Route 11 Ellenburg Depot, NY 12935

Jim Dominic

P. 518-594-3922 F. 518-594-7786 lynn@dominicshardware.com

GROTTOLI'S MAPLE FARM

91 Ritchie Road Middle Granville, NY 12849

P. 518-642-2856 C. 518-232-3024 grottolimaple@yahoo.com

CATSKILL MOUNTAIN MAPLE

65 Charlie Wood Road DeLancey, NY 13752

Thomas Kaufman

P. 607-746-6215 F. 607-746-8367 tomshane95@msn.com

MOSER'S MAPLE RIDGE FARM

3981 Wilson Road Copenhagen, NY 13626

Lyndon Moser

P. 315-688-2518 C. 315-486-3248 mosers mapleridge farm@gmail.com

MILL CREEK MAPLE SUPPLY

1551 County Highway 20 Edmeston, NY 13335

David Norton

P. 607-965-6920 F. 607-965-6921 millcreekmaple@yahoo.com

MALONE FARM AND HOME

114 Raymond Street Malone, NY 12953

Ryan LaValley

P. 518-483-8072 mfhc@bbinc.us

WOODY'S MAPLE SUPPLIES

418 Underwood Road Hermon, NY 13652

James Woodrow

P. 315-347-2395

Jim 315-783-8148

Josh 315-528-3080 iiaw@tds.net

MAPLE GLEN SUGARHOUSE

2266 Gowanda Zoar Road Gowanda, NY 14070

Paul Lesefske

P. 716-532-5483

pl2266@yahoo.com

HIMROD FARM SUPPLIES

3141 Himrod Road Himrod, NY 14842

P. 315-531-9497 F.315-531-9498

SWEET RIDGE MAPLE FARM

1539 West Danby Road Newfield, NY 14876

Dan Weed

P. 607-564-4027 C.315-567-9900 daniweed@yahoo.com

PENNSYLVANIA

BRENNEMAN'S MAPLE FARM

572 Oak Dale Road, Salisbury, PA 15558

Iddo Brenneman

P 814-662-2010

LOCH'S MAPLE

143 Cokely Road, Springville, PA 18844 Randy & Jamie Loch P. 570-965-2679 C. 570-240-1432 www.lochsmaple.com maple4u@epix.net

TRIPLE CREEK MAPLE LLC

9225 Fillinger Road, Cranesville, PA 16410 **Gary Bilek**

P. 814-756-4500

triplecreekmaple@yahoo.com

MINEHART GAP MAPLE

30 Old Goss Lane, Lewiston, PA 17044

Matthew Fisher

P 717-994-5759

minehartgap@verizon.net

IANSON FARMS, LLC

238 Anson Road, Coudersport, PA 16915

Bart & Regina Ianson

P. 814-331-3585

iansonfarmsllc@gmail.com

ACE HARDWARE BROCKWAY

461 Main Street, Brockway, PA 15824 P. 814-541-4277

acehardwareofbrockway@gmail.com

WEST VIRGINIA

DANIELS MAPLE PRODUCTS

1747 Morris Branch Road Dawson WV 25976

Brandon Daniels

C. 304-575-7266 wvmapler@suddenlink.net

WISCONSIN

ADAMSKI'S SUGAR BUSH

W10923 Winter Road Antigo, WI 54409

James Adamski

P. 715-623-6853 C. 715-216-7855 cdladamski@gmail.com

SUGAR GROVE MAPLE SUPPLY

S2030 County Road D Westby, WI 54667

Emmanuel and Owen Hershberger

P. 608-625-6745 BACKWOODS MAPLE SUPPLIES

N408 4th Avenue Eau Galle, WI 54737

Tony and Roger Bundy P. 715-495-6534

backwoodsmaplesupplies@gmail.com

DRIFTLESS FARMS

16885 County Highway U Viola, WI 54664

Scott and Erica Walter

P. 608-606-5049

driftlessfarmsllc@gmail.com

QUEBEC CORPORATE STORES

LES ÉQUIPEMENTS D'ÉRABLIÈRE CDL (HEAD OFFICE)

257, route 279 Saint-Lazare-de-Bellechasse Québec GOR 3J0 Administration: 418-883-5158 TF. 1-800-361-5158 Store: 418-883-7071 st-lazare@cdlinc.ca

CDL CABANO

315, boulevard Industriel Témiscouata-sur-le-Lac Québec GOL 1E0 P. 418-854-5158 TF. 1-877-854-5158 cabano@cdlinc.ca

SAINT-LAURENT

2535, route 209 Saint-Antoine-Abbé Québec JOS 1N0 P. 1-844-805-1235 hautst-laurent@cdlinc.ca

CDL LA GUADELOUPE

295, 14e Avenue La Guadeloupe Québec GOM 1G0 P. 418-459-4012 beauce@cdlinc.ca

CDL L'ISLET

194, route 204 Saint-Adalbert Québec GOR 2M0 P. 418-356-5153 lislet@cdlinc.ca

CDL LOURDES

282, route 265 Notre-Dame-de-Lourdes Québec GOS 1TO P. 819-245-0058 lourdes@cdlinc.ca

CDL MÉGANTIC

2294, Rue Laval Nantes Québec G6B 2V5 P. 819-554-8443 megantic@cdlinc.ca

CDL MONT-LAURIER

1054, boul. Albiny-Paquette Mont-Laurier Québec J9L 1M1 P. 873-388-0145 mont-laurier@cdlinc.ca

CDL PORTNEUF

1142, avenue St-Louis Portneuf Québec GOA 2YO P. 418-286-0003 portneuf@cdlinc.ca

CDL ROXTON FALLS

286, rue Notre-Dame Roxton Falls Québec J0H 1E0 P. 450-366-0711 roxtonfalls@cdlinc.ca

CDL SAINTE-AURÉLIE

(Équipements d'érablière Guy Maheux inc.)

8, rang Saint-Jean-Baptiste Sainte-Aurélie Québec G0M 1M0 P. 418-593-3804 P. 418-593-3805 ste-aurelie@cdlinc.ca

CDL SAINTE-MARIE

1235, rue 2 du Parc Industriel Sainte-Marie Québec G6E 1G7 P. 418-387-2215 ste-marie@cdlinc.ca

CDL SAINT-GABRIEL-**DE-RIMOUSKI**

266, rue Principale St-Gabriel-de-Rimouski Québec GOK 1M0 P. 418-798-0130 stgabrielderimouski@cdlinc.ca

CDL SAINT-JACQUES

97C, rue Venne Saint-Jacques QC JOK 2R0 P. 450-499-4961 stjacques@cdlinc.ca

CDL SAWYERVILLE

143, rue de Cookshire Sawyerville Québec JOB 3A0 P1.819-416-1505 P2.819-416-1501 sawyerville@cdlinc.ca

CDL SHEFFORD

2981, route 112 Shefford Québec J2M 1C6 P. 450-539-2225 shefford@cdlinc.ca

CDL THETFORD

1892, rue Nadeau (Secteur Pontbriand) Thetford Mines Québec G6H 3K3 P. 418-335-0853 thetford@cdlinc.ca

CDL WARWICK

1, route 116 Est Warwick, Québec JOA 1M0 P. 819-358-3499 warwick@cdlinc.ca

QUEBEC DISTRIBUTORS

AGRI-SERVICE D.M.R. INC. (LANAUDIÈRE)

4011, rue Principale Saint-Félix-de-Valois Québec JOK 2M0 P. 450-889-8341 TF. 1-800-667-7030 F. 450-889-2305

MEUNERIES MONDOU (LAURENTIDES)

12429, route Arthur-Sauvé Mirabel Québec J7N 2C2 P. 450-258-2817 TF. 1-888-258-2817 F. 450-258-4626 groupemondou @meuneriemondou.com

LES MOULINS B.G.L. INC. (LAURENTIDES)

14, rue Legault Saint-André-d'Argenteuil, Québec JOV 1X0 P. 450-537-3774 F. 450-537-3777





CDL'S COMMITMENT

CDL wishes to remain a leader in the maple syrup industry and offer customers a range of innovative products and comprehensive services, with a focus on quality and compliance with delivery times, and at the right price.

At CDL, our commitment is to offer you the best customer experience in regions all year round, especially when you need it most: during sugaring season.



PRESORTED STANDARD
US POSTAGE
PAID
PRINT + MAILING
CENTER
05641





CDL SUGARING EQUIPMENT - USA HEAD OFFICE 3 Lemnah Drive, St. Albans, VT 05478

cdlusa.com